

impey

THE WETROOM SPECIALIST


Impey are the leading name in wetrooms, pioneering many of the innovations which make the luxury and style of a wetroom accessible to all.

Enjoy an outstanding showering experience - with more space to relax and refresh. It's a great way to enhance your lifestyle and add value to your home, and with Impey there's a comprehensive choice of solutions to suit everyone and every living space - from designer style apartments and hotel suites to family bathrooms, period residences, smaller flats and en-suites.

Every Impey wetroom comes with impressive specialist technology built in, to ensure a great performance, easy installation and a complete leak-free solution. Our products are designed and manufactured in the UK, and come with excellent guarantees for a lifetime of luxurious showering.

Contents

Introduction	
Why choose a wetroom?	
Impey recommends	
A perfect wetroom in 4 simple steps	
Wetroom Floor Formers	1
Waterproofing	1
Underfloor Heating	2
Grates & Drainage	2
Glass Panels	2
Specifications	3
Accessories	4



Why choose a wetroom?


Wetrooms add luxury, style and visual appeal to a home, and provide the perfect showering space even in the smallest areas. They create a sense of space, dedicated to luxury and relaxation plus practical level access to the showering area.

Wetrooms can be easily installed anywhere, from a ground floor space to a loft conversion, and their walk-in or walk-through design makes them accessible to everyone. They're easy to clean and maintain, and with Impey WaterGuard® your walls and floors are 100% watertight with a lifetime guarantee*.

The perfect leak-free, risk-free solution, for any location.

*Lifetime of tiles.





Impey recommends - perfect wetroom

solutions for every space and location

Smaller spaces

Even where space is limited - as with en-suites - you can add a wetroom with Impey. Our floor formers start at just 800mm x 800mm, and they're designed for easy installation in confined areas. There's a comprehensive range of sizes to make the most of the room you have available.

Period and classic properties

Add an extra touch of comfort to the wetroom with Impey's Aqua-Mat underfloor heating mat. Fitted under the tiles, it provides a warm floor and the ideal room temperature. Perfect for keeping period and classic property bathrooms – which are often draughty spaces – cosy and warm.





Creative spaces

Make creative use of angled space under the roof in attics and loft conversions with a wetroom. EasyFit® floor formers overcome the installation on joists of wooden floors - and WaterGuard® provides complete leak-free protection for both the floor and walls.

Contemporary

A stylish wetroom adds the 'wow' factor to hotel rooms and suites as well as enhancing the customer experience for guests. Opt for an Aqua-Dec Linear 2 floor former, combined with a stainless steel linear drain and a single glass panel to create a 5-star look.

Larger bathrooms


With larger family bathrooms now featuring in many new build homes, a wetroom makes the most of the extra space. Combine our largest 1500mm x 1200mm EasyFit® floor former with our new 10mm glass panel for a smart, contemporary finish.



Wetrooms are ideal for aspirational spaces. Think big with one of our Aqua-Dec linear 3 1800mm x 800mm floor formers - matched with a stainless steel drain and a minimal single glass panel for a stylish, sophisticated look.









High-end commercial

In high-end commercial locations, wetrooms enable you to achieve a contemporary, minimalist look. We recommend one of our larger floor formers with a tiled linear drain, and if privacy is a consideration - for instance, in shared spaces - add a modesty glass panel.

Bespoke solutions

With a wetroom you can think differently about cloakroom space – for instance, it will provide a practical yet attractive wash-down area for when the family come in from the great outdoors. Fit with WaterGuard® to seal the showering area.

A perfect wetroom in four simple steps

As the UK's leading wetroom manufacturer we pride ourself on simple, beautiful solutions born through decades of innovation and product refinement. This has resulted in a wetroom system that is the easiest and quickest to install.

Begin by following these four simple steps.

Step 1. Floor Former

First select the floor former that's right for the situation. There are five types to choose from in the Impey floor former range.

Page 12

Step 2. Waterproofing

We've made creating a perfect waterproof and leak-free environment simple with our WaterGuard® technology, designed and tested for use on both floors and walls.

Page 18

Step 3. Underfloor Heating

A highly recommended finishing touch to add real comfort to your wetroom. Aqua-Mat is a highly efficient underfloor heating system fitted under the tiles.

Page 20

Step 4. Glass Panels & Accessories

Complete your wetroom with your choice of tiling, and accessorise with a newly designed stylish grate and glass panels. Finish your wetroom look by adding extra touches with accessories from the Geesa range.


Page 24



A range of solutions

Impey are committed to extensive ongoing investment in research and development, enabling us to continually introduce technical advances and innovations which strengthen our wetroom solutions.

Constant attention to the product range sees further refinements to floor formers, protection for walls as well as floors with WaterGuard® and additional drainage/grate options.














Wetroom Floor Formers

A comprehensive choice, for a perfect fit every time. Lifetime Guarantee as standard*

Achieving the correct gradient for your wetroom floor is essential for efficient drainage, and Impey's unique and innovative floor former technology makes it easy to install. Floor formers are fitted directly onto joists and then tiled upon to create the complete wetroom solution. With five types of floor former to choose from, including Aqua-Dec EasyFit® and Aqua-Grade (for new pour concrete floors), you can achieve a perfect result in any situation.

Aqua-Dec EasyFit® floor formers are the strongest and most rigid available. They are tested to take weights up to 47 stone with no extra support - yet lightweight and portable, which enables installation to be faster. All floor formers and drains are compatible with mixer and power showers.

Aqua-Dec Linear 2

Features two gradients to assist flow to the linear drain. The Aqua Dec Linear 2 is the perfect solution for corner or alcove settings, with no need for diagonal cuts in the tiles the Linear 2 creates a stylish and simplistic look to your showering area.

Aqua-Dec Linear 3

3 way uniformed fall featuring an 800mm drain with all sizes. The Aqua Dec Linear 3 can be fitted not only in corner and alcove settings but also in a walkthrough environment. The drain sits close to the wall offering a seamless and open showering space. The Linear 3 is trimmable by up to 75mm from the central waste and comes in a large range of sizes, including those to replace a bath.

Aqua-Dec Linear 4

Features four gradients to assist flow to the linear drain. The Aqua Dec Linear 4 offers a unique appearance and is incredibly versatile. The Linear 4 can be fitted in a corner, alcove or walkthrough setting as well as in the middle of your bathroom for that ultimate wetroom experience. A range of sizes are available including either a 600 or 800mm wide drain.

Aqua-Dec EasyFit®


The UK's most popular specified and strongest wetroom floor former available.

Made for use with wooden floors with joists and concrete floors. No under boarding is required**, significantly reducing both installation cost and time.

Aqua Grade and Aqua Grade Linear

The quick and easy way to create the perfect gradient for new pour concrete floors.

 $\ensuremath{^{**}}$ If joists are no more than 400mm centres.

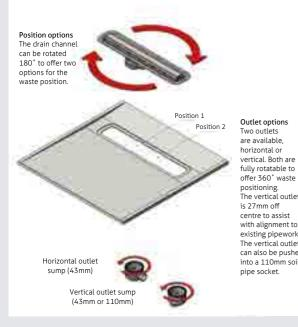


Aqua-Dec Linear

The UK's market leading Linear Drainage floor former, Aqua-Dec Linear, is available in three models in varying sizes to suit your space requirements and choice.

All Impey Aqua Dec Linear floor formers have:

- Height adjustable tiling frame from 6-26mm
- High flow rates of up to 42 litres per minute
- Adjustable drain outlet position which can be rotated up to 180degrees
- Horizontal or vertical drainage outlets available (horizontal as standard)
- Brushed Stainless Steel drain top as standard (other options available)
- · Full install guides, fixings and screws supplied - install straight out of the box
- · Backup Technical support



positioning. The vertical outlet is 27mm off centre to assist existing pipework. The vertical outlet can also be pushed into a 110mm soil pipe socket.

NB. Only Aqua-Dec Linear 3 is trimmable



Aqua-Dec Linear 2

Features two gradients to assist flow to the linear drain

The Aqua Dec Linear 2 is the perfect solution for corner or alcove settings, with no need for diagonal cuts in the tiles the Linear 2 creates a stylish and simplistic look to your showering area.

Key Features of Aqua Dec Linear 2

- · No diagonal cuts
- Tiling upstands
- Two gradients

See page 34 for specifications and prices



Full Technical and Product support available, please call 01460 256080.



3 way uniformed fall featuring an 800mm drain with all sizes.

The Aqua Dec Linear 3 can be fitted not only in corner and alcove settings but also in a walkthrough environment. The drain sits close to the wall offering a seamless and open showering space. The Linear 3 is trimmable by up to 75mm from the central waste and come in a large range of sizes, including those to replace a bath.

Key Features of Aqua Dec Linear 3

- Trimmable up to 75mm from central drain
- · Drain is fitted only 40mm from the wall
- Range of larger sizes available
- · Three gradients





Additional drain top options Polished Stainless Steel

Personalise your wetroom with your choice of our alternative finishes.



Aqua-Dec Linear 4

Features four gradients to assist flow to the linear drain

The Aqua Dec Linear 4 offers a unique appearance and is incredibly versatile. The Linear 4 can be fitted in a corner, alcove or walkthrough setting as well as in the middle of your bathroom for that ultimate wetroom experience. A range of sizes are available including either a 600 or 800mm wide drain.

Key Features of Aqua Dec Linear 4

- · Versatile room options, including middle of your bathroom
- 600mm or 800mm drain width depending on size of dec
- Four gradients





See page 34 for specifications and prices

Tile Insert

Personalise your wetroom with your choice of our

All of our data sheets and install guides are also available to download from our website www. impeyshowers.com


Aqua-Dec EasyFit®


The UK's most popular specified wetroom Floor former - for all floor types.



EasyFit® floor formers can be simply installed on wooden floors or concrete.

The Aqua-Dec EasyFit® is just 22mm thick at the outer edge, which is the same depth as a standard floorboard. EasyFit® features a revolutionary patented 360 degree rotating plate - simply remove the required area of floorboard and fix the floor former directly to the joists for a flush finish, unlike raised shower trays.







Complete range of sizes

Available in twelve sizes from a compact 800mm square to 1850 x 900mm - to suit any floor space.

No underfloor boarding required

The floor former is fitted direct to the joist which significantly reduces installation time*.

Easily trimmable

Can be cut anywhere to help with installation constraints, e.g. bespoke walls or around soil pipes.

Flexible with all flooring

Easily fitted on wood and concrete floors as the underside spoke pattern provides strength and the ideal surface for bonding to concrete.

*Based on if your joists are no more than 415mm centres.

Installation made easier

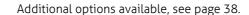
Unique to the Impey EasyFit former, the drain plate can rotate 360 degrees to avoid all underfloor obstructions. The drain has three locating rings, to provide a superior hold between the dec and the rotating drain plate.

Lighter and stronger

Made from strong but lightweight material, Aqua-Dec EasyFit® is designed to bear loads of up to 300kg (47 stone).

Supplied complete with drainage

EasyFit® floor formers are supplied with a standard UTTO1/H tiled floor gully and standard grate. Other designs are available.






Aqua Grade and Aqua Grade Linear

Recommended for new pour concrete floors

Aqua-Grade provides a quick and easy alternative way of creating the perfect gradient for new pour solid floors.

Colour coded modular sections click together to form the matrix – which you then simply fill with screed, reducing installation time by up to 50%. Available in square grate and linear grate versions.



The six elements to creating a wetroom with Impey Aqua-Grade

- 1 Floor substrate
- **2** Aqua-Grade
- **3** Screed fill
- 4 WaterGuard® Tanking Kit
- **5** Aqua-Mat underfloor heating
- **6** Preferred choice of drain

The possibilities are endless...

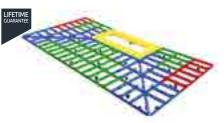
The Aqua-Grade modular system enables you to build the perfect wetroom floor on any concrete floor, whatever its specific requirements. Each section has the exact gradient built in, so a consistent fall is always achieved - eliminating pooling and saving time. Aqua-Grade is designed to be installed directly onto the sub-floor and is especially suited to uneven surfaces as it can be easily levelled by adjusting the individual feet to provide the perfect platform.

Aqua-Grade is available in standard sizes or can be ordered in bespoke sizes as required. It is compatible with Aqua-Mat underfloor heating and WaterGuard® and is guaranteed for life.*

Aqua-Grade

FETIME MANUAL PROPERTY OF THE PROPERTY OF THE

Aqua-Grade Linear

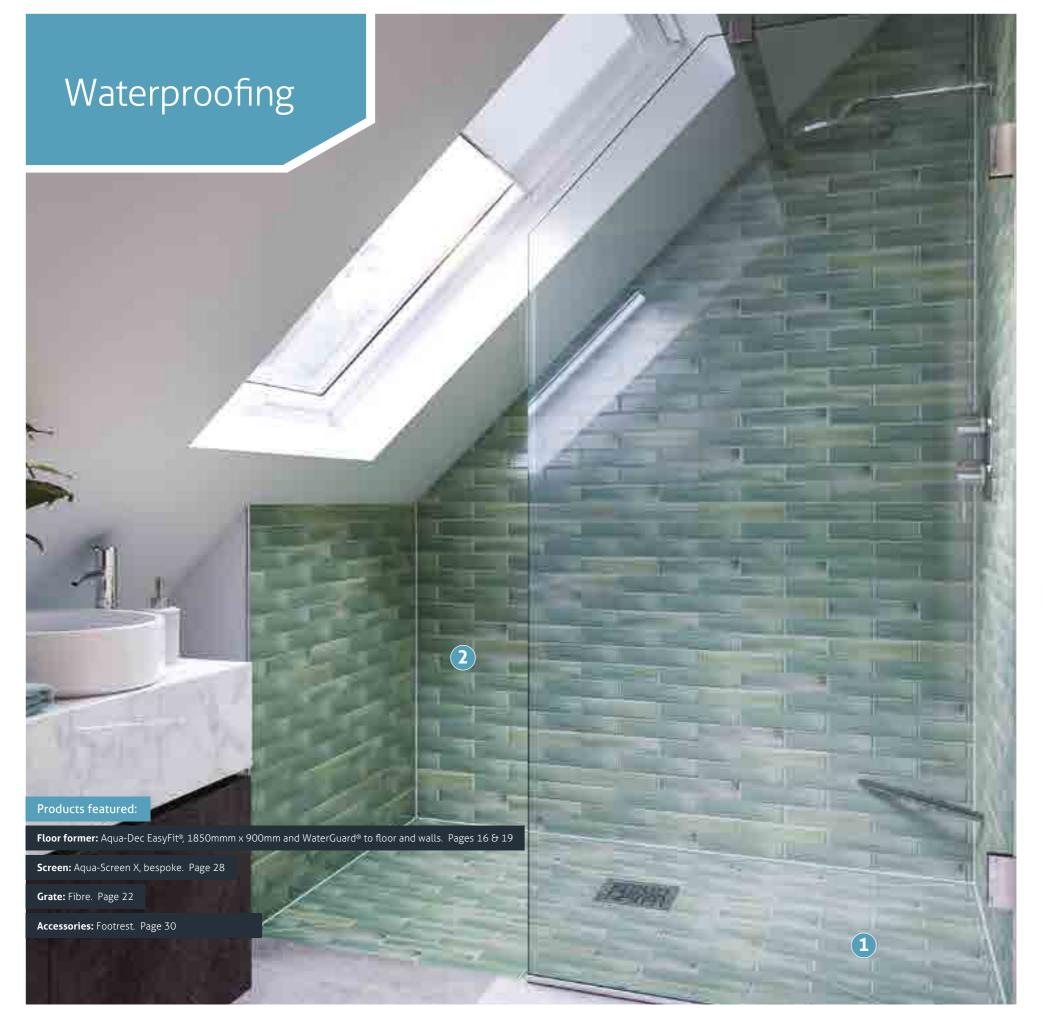




Aqua-Grade floor formers are supplied with the recommended drain in various options for tiled and vinyl floor applications. See page 23 for all options.

See page 35 for specifications and prices

See pages 36 and 37 for specifications and prices



Impey WaterGuard®

Why Waterproofing is important

The perfect solution for waterproofing any wetroom.

The complete sealing solution for wetroom floors and walls

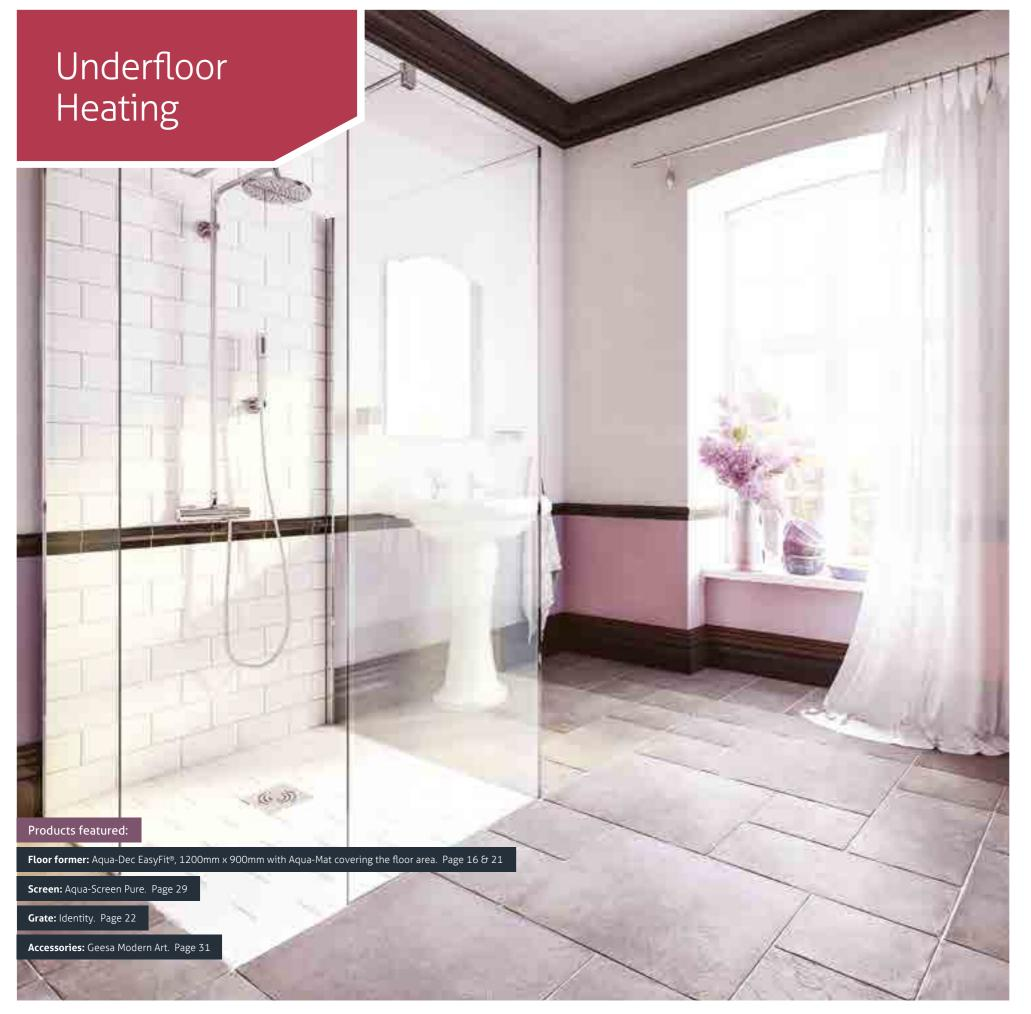
WaterGuard® provides the complete leak-proof sealing solution - not just for floors 1 but also to walls 2 thanks to Impey's unique and market leading design, for wetroom walls.

At just 1mm thick, WaterGuard® is strong, flexible and versatile, making tanking a wet area faster and easier. It comes with a lifetime guarantee*, so you can install with complete confidence.



Features:	Benefits:
Complete waterproof solution for floors and walls including pre-made corners	Everything you will need to tank your wetroom, saving time and cost
Butyl rubber backed self-adhesive sealing membrane supplied on a roll	A clean material which is easy to handle and very quick to apply with no curing time
Can tile directly after laying	Reduces installation time dramatically
Polypropylene fleece provides an excellent bond with tile adhesive	Easy and accurate cutting
Clearly labelled with measured guidelines – can be used with epoxy and solvent based sealers	A reliable membrane to use in all situations
Highly elastic de-coupling properties	Economical and safe - no need to buy an additional decoupler
Maximum wall load bearing 30kg/m ₂	Works well with heavy wall tiles whilst maintaining waterproof guarantee
Can withstand temperatures of 60°C	Compatible with Impey Aqua-Mat Under-floor heating

See page 40 for specifications and prices



Aqua-Mat

Further comfort and faster drying in the wetroom

The finishing touch to make the most of your new wetroom. Impey Aqua-Mat underfloor heating is fully compatible with both WaterGuard membrane systems and the complete range of Impey wetroom floor formers. Manufactured to the most stringent of European standards with highly efficient running costs, Aqua-Mat offers unrivalled warmth, exceptionally fast wetroom drying times and complete comfort underfoot.

- Strong self-adhesive mesh
- Only 4mm in depth
- 100% aluminium earth sheath
- 100% compatible with Impey floor formers
- Twin Conductor
- 12 year warranty
- Available in:
- 100W for timber subfloors
 150W for concrete subfloors

Thermostats

Now with touch screen technology



DEVIreg Touch

For control with just a simple touch, the DEVIreg Touch is an easy to use yet sophisticated looking combined thermostat timer. A clean, sharp design and a sensitive touch screen makes control of your floor heating accurate and effortless. The thermostat has built-in intelligence to automatically calculate the pre-heat time required to give you a warm floor exactly when you want and keeping running costs to a absolute minimum.

5 YEAR WARRANT

Features:

- 2" Backlit touch screen
- 7 day programmable

Simple 7 step set up wizard

Both floor and air sensor

Reduce energy waste by up to 12%

5 year non quibble warranty



AMSTAT

The Amstat is an easy to use digital thermostat with an in-built timer and backlit display. The thermostat allows you to control your floor heating system by accurately monitoring the floor temperature and time control to only operate when you want a warm floor.



Features:

Simple to use

Blue backlit screen

Digital 7 day programmable

Both floor and air sensor

2 year warranty


See page 41 for specifications and prices



Grates

Optional grill designs and finishes for the universal drain add a touch of individual style to wetrooms. A variety of contemporary or modern patterns provide choice and the option to add a lustrous, high-end designer style to any bathroom.

All of our drain tops are constructed from high quality stainless steel specifically for Impey Decs – providing installers with a precise and aesthetically pleasing fit for every wetroom.



Options - available as an upgrade




Alternative Linear drain tops

Linear Tiled Insert



The Linear Tiled Insert Top is an alternative option from the brushed stainless top supplied as standard with any of our Aqua-Dec Linear and Aqua-Grade Linear floor formers. The Tile insert option is designed to be used with tile thicknesses between 8-10mm in thickness. To add this to your order please choose from the options on page 39.

Linear Glass & Stainless Steel Insert



The Linear Glass and Stainless Steel Insert Tops are alternative options to the brushed stainless top supplied with any of our Aqua-Dec Linear and Aqua-Grade Linear floor formers.

To add this to your order please choose from the options on page 39.

Drainage

All our drainage products are designed by our in-house design team and manufactured by Impey, specifically for Impey Decs. Our drainage options have a height adjustable stainless steel top, suitable for floor tiles 6mm-26mm deep.

All Aqua-Dec EasyFit® and Aqua-Grade floor formers are supplied as standard with the UTTO1/H tiled floor gully with a horizontal outlet (vertical outlets available on request) - a high quality water trap featuring a 50mm water seal and 43mm outlet.



Standard Drain Linear Drain

Alternative drainage options for tiled and vinyl flooring are also available



Slimline Waste

Tiled Drainage -



Pumped Drainage



Vinyl Drainage horizontal and vertical outlets available

Glass Panels

Stylish glass panels complete the luxurious wetroom look. Our new range of panels are great looking, with a choice of plain or satin glass finishes and the option of etched modesty panels. They feature easy-clean Aqua Shield, a microscopically thin coating which creates a permanent protective layer with an incredibly smooth and crystal clear surface. This prevents the build-up of limescale and grime, reducing the need for cleaning by up to 70%, while maintaining the glass panel's smart sparkle and shine.

There's a choice of panel designs to help you create exactly the wetroom design you want, from a walk through to a closed unit, and they're all superbly engineered to make them easy to install.

Features of all our glass panels:

Aqua-Screen X, Aqua-Screen Clear and Aqua-Screen Pure are 2000mm high

New Soho Shower Screens are 2100mm high

8mm toughened safety glass to EN12150 standard

Aqua-Screen X range features 10mm toughened safety glass

All our panels are finished with Aqua-Shield, a microscopically thin coating that prevents the build up of limescale and grime, thus reducing cleaning time by upto 70%


Corner panels can be hung left or right

Adjustment for out of true walls

CE tested and compliant with BSEN14428

Lifetime guarantee*

* Impey Showers Ltd. guarantees its range of branded showering products against faulty materials or manufacture for a lifetime, provided that they have been installed and maintained in accordance with the manufacturers instructions.





The new 'Soho' shower screen available exclusively from Impey, marries high-specification functionality with on-trend aesthetics to offer a unique, design-led option for wetrooms and shower areas.

Inspired by urban industrial partitioning, the high-quality aluminium-framed screen is powder coated in jet black boasting 8mm toughened safety glass; exposed frames on the outside of the unit, and visible screws to enhance the screen's authentic appeal. As part of Impey's complete wetroom solutions portfolio, 'Soho' is available in a variety of sizes and configurations to cater for every type of showering and bathroom situation. A wetroom system combined with Soho offers the ideal opportunity to add style and appeal to your bathroom.





Aqua-Screen X

Designed for long lasting performance

Precision engineered, with classic minimalist styling, our outstanding Aqua-Screen X range is designed to perform to the highest standards and maintain its pristine looks even when in constant use. With 10mm toughened safety glass and meticulous attention to detail including adjustment for out of true walls, Aqua-Screen X offers you a range of fixed panels in a wide range of sizes and combinations from 500mm to 1200mm - all with smart hidden installation features to enhance both the aesthetics and the user experience. Bespoke options are also available.





See page 43 for specifications and prices



Aqua-Screen Clear

Aqua-Screen Clear wetroom glass panels are supported by a floor to ceiling polished aluminium column, which can be adjusted in height from 2027mm to 2700mm.

To view all possible panel combinations please see pages 43 & 44.

Aqua-Screen Pure

Aqua-Screen Pure Glass Shower Panels have an Easy to clean design, with internal glass seals, wipe down surfaces, and Aqua-Shield which protects against Limescale and reduces the need for cleaning by up to 70%. The Glass is 2000mm high with four Panel Combinations available; including two panels, a single panel, a single panel with return panel, and a single panel with angled tie bar.

Key features:

- The Glass screens are finished with Aqua-Shield, this prevents the build up of limescale and grime and reduces the need to clean by up to 70%.
- The Screens are made from toughened 8mm Safety Glass.
- All Screens are CE tested and compliant with BSEN 14428.
- All Panels are 2000mm high.
- There is a 20mm adjustment for out of true walls
- They have concealed fixings.
- The Panels contain all fixtures and fittings necessary.
- Made in Britain
- Lifetime Guarantee





See pages 43 & 44 for specifications and prices











Complement the clean, neat look of your wetroom with stylish accessories - from handy storage solutions for soaps, gels and sponges to clever footrests. Choose from five smart collections created by Geesa - a leading name in bathroom accessories for over 125 years, with an outstanding reputation for quality in both design and manufacture.

Modern Art

Combining modern character with minimalist design elements.

Nemox

Perfect round shapes with stylised detailing - versatile and practical.

Tone

Alluring simplicity and smart design featuring subtle, strong and elegant curves make Tone ideal for any bathroom.

Wynk

The Wynk collection features sophisticated, yet natural and organic shapes.

Nexx

A sophisticated look based on square blocks combined with round tubes.

To view the full range of accessories, please visit www.impeyshowers.com/geesa

Specifications

Wetroom Floor Formers

Aqua-Dec Linear 2	34
Aqua-Dec Linear 3	34
Aqua-Dec Linear 4	34
Aqua-Dec Linear Tiled Insert	39
Aqua-Dec EasyFit®	35
Aqua-Grade	36
Aqua-Grade Linear	37

Waterproofing

WaterGuard® Tanking Kits 4

Underfloor Heating

Aqua-Mat 41 Thermostats 41

Drainage & Grates


Grates	3
Tiled Slimline Waste	3
Tiled Floor Gully	3
Pumped Drainage	3
Vinyl Drainage	3
Dry Deck 20	3
Linear Drainage	3

Glass Panels

Soho 42
Aqua-Screen X 43
Aqua-Screen Clear 43
Aqua-Screen Pure 44

Accessories

45



 $\overline{3}$ 2

All Aqua-Dec linear floor formers are supplied with linear drain as shown, horizontal outlet and brushed stainless steel top as standard.

All Aqua-Dec linear floor formers are 22mm thick at the outer rim to be the same depth as most commonly used flooring materials.

NB: Trimming the edges of the Aqua-Dec Linear is only possible on the Aqua-Dec Linear 3 and the Aqua-Dec LinearFlo drain requires a minimum 95mm clearance below the Aqua-Dec.

Vertical waste available upon request. Brushed stainless steel top can be replaced for Tiled, Metallic Black Glass or Polished Stainless Steel at purchase for an additional cost - see page 39.

Aqua-Dec Linear

Code:

Price:

Max Shower Area:

AD3L1290

1800mm x 800mm

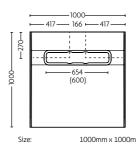
£848.42 Fxc. VAT

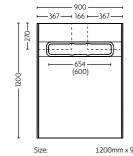
£1018.11 Inc. VAT*

34



—367 — 166 —367 —





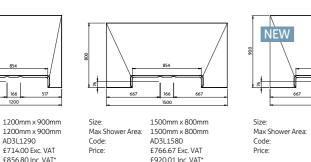
High flow rates of up to 42 litres per minute depending on the room layout and the size of Aqua-Dec. Under

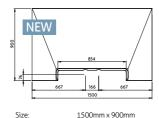
boarding required.

900mm x 900mm AD2L9090 £648.62 Exc. VAT Code: Price:



Code: AD2L1290 £683.06 Exc. VAT Price: £819.67 Inc. VAT*



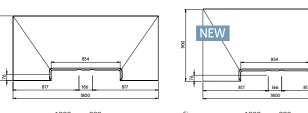


1500mm x 900mm

£775.20 Exc. VAT

£930.24 Inc. VAT

AD3L1590



£868.02 Exc. VAT

£1041.62 Inc. VAT*

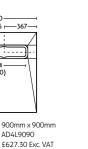
High flow rates of up to 42 litres per minute depending on the room layout and the size of Agua-1800mm x 900mm Dec. Under boarding required. AD3L1890

The sides may be trimmed up to 75mm from the central waste

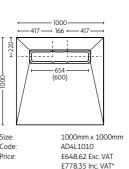
Size: Code:

Max Shower Area:

Price:

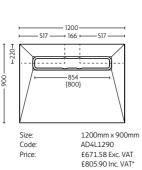


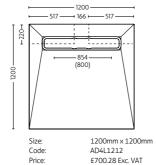
£752.76 Inc. VAT*



Max Shower Area:

Code:





£840.33 Inc. VAT*

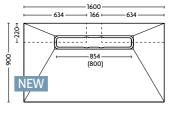
*VAT at 20%, correct at time of going to print.

Can be installed directly onto floor joists at 415mm centres with no additional support or bedded into screeded floors.

cont.

Aqua-Dec Linear 4





Size: 1600mm x 900mm Price: £703.80 Exc. VAT £844.56 Inc. VAT*



size of Aqua-Dec. Under boarding required.

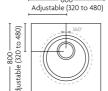
Aqua-Dec EasyFit®

All Aqua-Dec EasyFit® floor formers are supplied with brushed stainless steel grate as shown and a UTT01/H Tiled Floor Gully horizontal outlet as standard. No under boarding required.†



For alternative drainage and grate options for tiled and vinyl floors see pages 38 & 39

All Aqua-Dec EasyFit® floor formers are 22mm thick at the outer rim to be the same depth as most commonly used flooring materials.





£484 77 Inc VAT*

Adjustable (520 to 680)

1200mm x 900mm

ADE1290GRY £488.34 Exc. VAT

£586.00 Inc. VAT*

1500mmm x 800mm


ADE1580GRY

£504.68 Exc. VAT

Code:

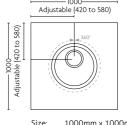
Price:

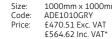
Adjustable (670 to 830)

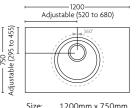




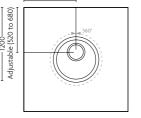
Adjustable (520 to 680)







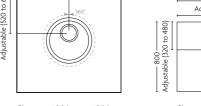


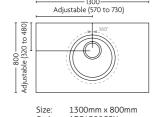


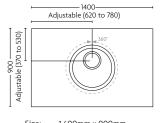
ADE1212GRY

£549.57 Exc. VAT

£659.48 Inc. VAT



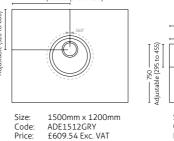


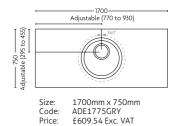


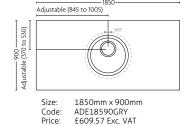
ADE1380GRY £488.34 Exc. VAT £586.00 Inc. VAT

ADF1490GRY £504.68 Exc. VAT £605.61 Inc. VAT*









Aqua-Grade System

Aqua-Grade provides a quick and easy alternative way of creating the perfect gradient for new pour solid floors. Colour coded modular sections click together to form any size of matrix - which you then simply fill with screed, reducing installation time by up to 50%. Available in centre drain and linear versions.

Aqua-Grade




All Aqua-Grades are supplied with brushed stainless steel grate as shown and a UTT01/H Tiled Floor Gully horizontal outlet as standard.

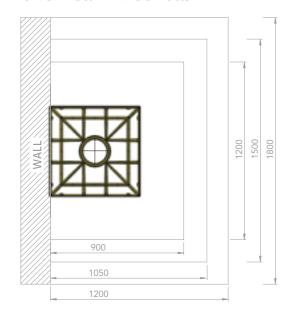
For alternative drainage and grate options for tiled and vinyl floors see pages 38 $\ensuremath{\varpi}$ 39.

Foot mounting plates for mounting on insulation are available (if required). Pack of $25\,$

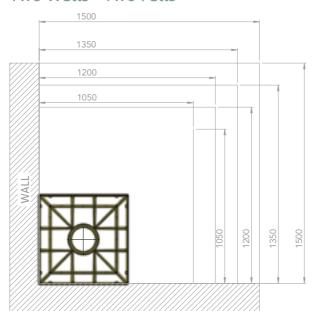
Code: SCR/IMP/25 Price: £13.37 Exc. VAT £16.04



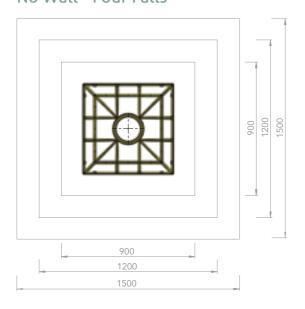
One Wall - Three Falls



Two Walls - Two Falls



No Wall - Four Falls



*VAT at 20%, correct at time of going to print.

Aqua-Grade Square - One Wall - Three Falls

Omm :	x 1050mm	Code: AG150105/3F	Price: £341.83 Exc. VAT	£410.19 Inc. VAT*
0mm	x 900mm	Code: AG12090/3F	Price: £263.14 Exc. VAT	£315.77 Inc. VAT*
0mm	x 1200mm	Code: AG180120/3F	Price: £441.88 Exc. VAT	£530.26 Inc. VAT*
)	00mm	00mm x 900mm	00mm x 900mm Code: AG12090/3F	00mm x 900mm Code: AG12090/3F Price: £263.14 Exc. VAT

Aqua-Grade Square - Two Walls - Two Falls

Aqua-Grade Square - No Wall - Four Falls

Size: 900mm 1200mm	x 900mm x 1200mm	Code: AG9090/4F Code: AG120120/4F	Price: £217.88 Exc. VAT Price: £318.68 Exc. VAT	£261.45 Inc. VAT* £382.42 Inc. VAT*
1500mm	x 1500mm	Code: AG150150/4F	Price: £448.01 Exc. VAT	£537.61 Inc. VAT*

Special Aqua-Grade Kits

Aqua-Grade can be made up in a range of bespoke sizes - call our technical team to discuss your requirements

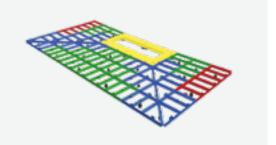
Looking for installation advice? Call the technical team direct on: 01460 258682

Aqua-Grade Linear



All Aqua-Grade Linear floor formers are supplied with linear drain, horizontal outlet and brushed stainless steel top as standard. Standard grate top can be upgraded to the tiled insert - see page 39.

Foot mounting plate is available (if required). Pack of 25 Code: SCR/IMP/25 Price: £14.11 Exc. VAT £16.94



400mm Linear

Aqua-Grade 400mm Linear - 7 Size: 1200mm x 900mm 1350mm x 1050mm 1500mm x 1200mm	Fwo Falls Code: AG40L12090/2F Code: AG40L135105/2F Code: AG40L150120/2F	Price: £445.98 Exc. VAT Price: £375.08 Exc. VAT Price: £440.92 Exc. VAT	£535.18 Inc. VAT* £450.10 Inc. VAT* £529.11 Inc. VAT*
Aqua-Grade 400mm Linear - 1	Three Falls		
Size: 1500mm x 750mm 1800mm x 900mm	Code: AG40L15075/3F Code: AG40L18090/3F	Price: £504.16 Exc. VAT Price: £517.49 Exc. VAT	£604.99 Inc. VAT* £620.99 Inc. VAT*
Aqua-Grade 400mm Linear - F	our Falls		
Size: 1200mm x 900mm 1500mm x 1200mm	Code: AG40L12090/4F Code: AG40L150120/4F	Price: £436.88 Exc. VAT Price: £548.82 Exc. VAT	£524.26 Inc. VAT* £658.58 Inc. VAT*

600mm Linear

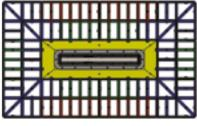
600mm Linear			
Aqua-Grade 600mm Linear -	One Fall		
Size: 900mm x 900mm 1200mm x 900mm 1350mm x 900mm 1500mm x 900mm	Code: AG60L9090/1F Code: AG60L12090/1F Code: AG60L13590/1F Code: AG60L15090/1F	Price: £418.27 Exc. VAT Price: £464.68 Exc. VAT Price: £490.30 Exc. VAT Price: £435.00 Exc. VAT	£501.92 Inc. VAT* £557.61 Inc. VAT* £588.36 Inc. VAT* £522.00 Inc. VAT*
Aqua-Grade 600mm Linear -	Two Falls		
Size: 1350mm x 750mm 1500mm x 900mm 1650mm x 1050mm	Code: AG60L13575/2F Code: AG60L15090/2F Code: AG60L165105/2F	Price: £446.09 Exc. VAT Price: £449.04 Exc. VAT Price: £563.29 Exc. VAT	£557.61 Inc. VAT* £538.85 Inc. VAT* £675.95 Inc. VAT*
Agua-Grade 600mm Linear -	Three Falls		
Size: 1800mm x 750mm	Code: AG60L18075/3F	Price: £508.52 Exc. VAT	£610.22 Inc. VAT*
Aqua-Grade 600mm Linear -	Four Falls		
Size: 1500mm x 900mm 1800mm x 1200mm	Code: AG60L15090/4F Code: AG60L180120/4F	Price: £495.92 Exc. VAT Price: £631.15 Exc. VAT	£595.10 Inc. VAT* £757.38 Inc. VAT*

800mm Linear			
Aqua-Grade 800mm Linear -	One Fall		
Size: 1050mm x 1050mm 1200mm x 1050mm 1350mm x 1050mm 1500mm x 1050mm	Code: AG80L105105/1F Code: AG80L120105/1F Code: AG80L135105/1F Code: AG80L135105/1F	Price: £559.95 Exc. VAT Price: £520.69 Exc. VAT Price: £529.21 Exc. VAT Price: £588.99 Exc. VAT	£671.94 Inc. VAT* £624.83 Inc. VAT* £635.05 Inc. VAT* £706.78 Inc. VAT*
Aqua-Grade 800mm Linear -	Two Falls	Price: £572.64 Fxc. VAT	
Aqua-Grade 800mm Linear -		FIICE. E37 2.04 EAC. VAI	1007.17 IIIC. VAI
Size: 1950mm x 750mm	Code: AG80L19575/3F	Price: £581.19 Exc. VAT	£697.43 Inc. VAT*
Aqua-Grade 800mm Linear -	Four Falls		
Size: 1650mm x 900mm	Code: AG80L16590/4F	Price: £524.97 Exc. VAT	£629.96 Inc. VAT*

Special Aqua Grade Linear Kits

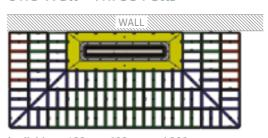
 $\label{prop:continuous} \mbox{Aqua-Grade can be made up in a range of bespoke sizes - call our technical team to discuss your requirements}$

No Walls - Four Falls



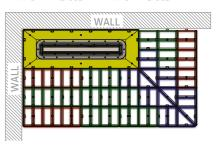
Available as 400mm, 600mm and 800mm

One Wall - Three Falls



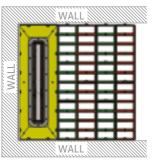
Available as 400mm, 600mm and 800mm

Two Walls - Two Falls



Available as 400mm, 600mm and 800mm

Three Walls - One Fall



Available as 600mm and 800mm

37

*VAT at 20%, correct at time of going to print.

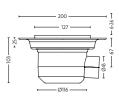
Drainage

Impey Universal system

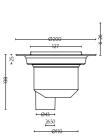
The Impey Universal Trap comprises a set of interchangeable components which are combined to make a range of drain products. The range includes both linear and wet floor drains for use in corresponding Impey floor former systems, as well as standalone linear drains for use in a concrete screeded floor.

The term 'Universal Trap' is used in reference to the trap and sump components which are shared across all drain configurations.


All EasyFit® floor formers are supplied as standard with the UTTO1/H or UTTO1/V tiled floor gully with a horizontal or vertical outlet - a high quality water trap featuring a 50mm water seal and fixed 43mm outlet.* They also come complete with the 'Slot' standard stainless steel grate. *As a 1:40 fall



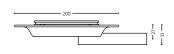
Tiled Floor Gully
- Horizontal Outlet
Code: UTT01/H
Price: £154.19 Exc. VAT £185.03 Inc. VAT*



Tiled Floor Gully
- Vertical Outlet
Code: UTT01/V
Price: £154.19 Exc. VAT £185.03 Inc. VAT*



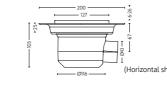
Alternative drainage options for tiled or vinyl floors



Tiled Floor Gully - For Pumped Waste Code: DSS2 Price: £134.86 Exc. VAT £161.84 Inc. VAT*

300

Tiled Floor Gully - Slimline Waste Code: DSS7/H Price: £155.95 Exc. VAT £187.14 Inc. VAT*



Vinyl Floor Gully - Horizontal Outlet Code: UTVC01/H/R(CHROME) Price: £112.88 Exc. VAT £135.46 Inc. VAT*

Vinyl Floor Gully - Vertical Outlet Code: UTVC01/V/R(CHROME) Price: £112.88 Exc. VAT £135.46 Inc. VAT*

Shower Waste Pump

Dry Deck 20 Pumped Drain

Code: DDW/20 Price: £899.27 Exc. VAT £1079.12 Inc. VAT*

Grates

The standard grate comes with all EasyFit® and Aqua-Grade floor formers. To upgrade to other designs shown, please add the alternative grate to your order.



Product: Slot (supplied as standard)
Code: QUAD/WJ
Price £67.52 Exc. VAT £81.03 Inc. VAT

Upgrade (at point of purchase)

'STAMP'

Code: UTT05/H or UTT05/V (point of purchase) Price: £19.48 Exc. VAT £23.38 Inc. VAT*



'GRID'

Code: UTT03/H or UTT03/V (point of purchase) Price: £19.48 Exc. VAT £23.38 Inc. VAT*



'IDENTITY'

Code: UTT04/H or UTT04/V (point of purchase)
Price: £19.48 Exc. VAT £23.38 Inc. VAT*



'FIBRE'



Upgrade (after sale)

'STAMP'

Code: QUAD/WJ/05/SS Price: £128.34 Exc. VAT £154.01 Inc. VAT*

'GRID'

Code: QUAD/WJ/03/SS Price: £128.34 Exc. VAT £154.01 Inc. VAT*

'IDFNTITY'

Code: QUAD/WJ/04/SS Price: £128.34 Exc. VAT £154.01 Inc. VAT

'FIBRE'

Code: QUAD/WJ/02/SS Price: £128.34 Exc. VAT £154.01 Inc. VAT*

Linear Drainage

The Aqua-Dec Linear and Aqua-Grade Linear come with a brushed stainless steel top as standard; this is height adjustable to suit tile depths of between 6-26mm. Additionally at point of purchase you may upgrade to the tiled insert, glass and stainless steel versions at an additional cost; please contact the sales department on 01460 256080.

Linear Tiled Insert Top

Linear Decs compatible with a Tiled Linear 400 Drain*
Size: 400mm Code: LNR40T8/H or V £19.48 exc. VAT. £23.38 inc VAT

Linear Decs compatible with a Tiled Linear 600 Drain*
Size: 600mm Code: I NR60T8/H or V £19.48 er; VAT £23.38 in: VAT

Linear Decs compatible with a Tiled Linear 800 Drain*
Size: 800mm Code: LNR80T8/H or V £19.48 exc VAT, £23.38 inc VAT

Linear Glass & Stainless Steel Inserts

Black Sparkle Linear Top

Metallic black glass linear drain horizontal outlet 600mm LNR60GMB/H Price: £63.34 exc. VAT, £76.00 inc. VAT

Metallic black glass linear drain vertical outlet 600mm LNR60GMB/V Price: £63.34 exc. VAT, £76.00 inc. VAT

Metallic black glass linear drain horizontal outlet 800mm LNR80GMB/H Price: £63.34 exc. VAT, £76.00 inc. VAT

Metallic black glass linear drain vertical outlet 800mm LNR80GMB/V Price: £63.34 exc. VAT, £76.00 inc. VAT

Stand alone metallic black glass linear drain horizontal outlet 600mm SA/LNR60GMB/H Price: £337.99 exc. vat, £405.59 inc. VA

Stand alone metallic black glass linear drain vertical outlet 600mm SA/LNR60GMB/V Price: £337.99 exc. vat, £405.99 inc. VAT

Stand alone metallic black glass linear drain horizontal outlet 800mm SA/LNR80GMB/H Price: £435.24 exc VAT, £522.29 inc. VAT

Stand alone metallic black glass linear drain vertical outlet 800mm SA/LNR80GMB/V Price: £435.24 exc. VAT, £522.29 inc. VAT

Highly Polished Stainless Steel Linear Top

Polished Stainless Steel linear drain horizontal outlet 600mm LNR60PSS/H Price: £76.60 exc. VAT, £91.92 inc. VAT

Polished Stainless Steel linear drain vertical outlet 600mm LNR60PSS/V Price: £76.60 exc. VAT, £91.92 inc. VAT

Polished Stainless Steel linear drain horizontal outlet 800mm LNR80PSS/H Price: £76.60 exc. VAT, £91.92 inc. VAT

Polished Stainless Steel linear drain vertical outlet 800mm LNR80PSS/V Price: £76.60 exc. VAT, £91.92 inc. VAT

Stand alone Polished Stainless Steel linear drain horizontal outlet 600mm SA/LNR60PSS/H £337.99 exc. VAT, £405.59 inc. VAT

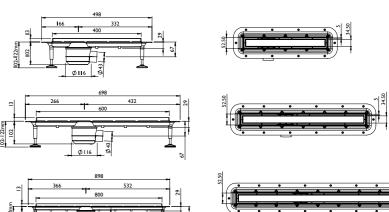
Stand alone Polished Stainless Steel linear drain vertical outlet 600mm SA/LNR60PSS/V £337.99 exc. VAT, £405.59 inc. VAT

Stand alone Polished Stainless Steel linear drain horizontal outlet 800mm SA/LNR80PSS/H £465.84 exc. VAT, £559.01 inc. VAT Stand alone Polished Stainless Steel linear drain vertical outlet

800mm SA/LNR80PSS/V £465.84 exc. VAT, £559.01 inc. VAT

Standalone Linear Drains with Tiled Insert

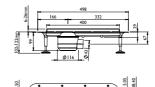
The Tiled Insert Linear drain system is available as a standalone product with a fixed height adjustment for tiles between 8-10mm in depth. Available in horizontal and vertical outlets with rotating 360° sump for flexible waste alignment.



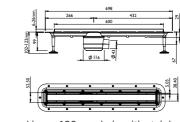
	Linear 400 - Hor 400mm	rizontal Outlet Code: SA/LNR40T8/H	Price: £295.64 Exc. VAT	£354.77 Inc. VAT*		
Tiled	Linear 400 - Ver	tical Outlet				
Size:	400mm	Code: SA/LNR40T8/V	Price: £295.64 Exc. VAT	£295.64 Inc. VAT*		
Tiled	Linear 600 - Hor	rizontal Outlet				
	600mm	Code: SA/LNR60T8/H	Price: £319.82 Exc. VAT	£383.79 Inc. VAT*		
Tiled	Linear 600 - Ver	tical Outlet				
Size:	600mm	Code: SA/LNR60T8/V	Price: £319.82 Exc. VAT	£383.79 Inc. VAT*		
Tiled	Linear 800 - Hor	rizontal Outlet				
	800mm	Code: SA/LNR80T8/H	Price: £341.34 Exc. VAT	£409.61 Inc. VAT*		
Tiled	Tiled Linear 800 - Vertical Outlet					
Size:	800mm	Code: SA/LNR80T8/V	Price: £341.34 Exc. VAT	£409.61 Inc. VAT*		

Standalone Linear Drains

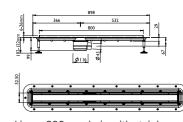
The Linear drain system is available as a standalone product with variable height adjustment for tiles between 6-26mm in depth. Available in horizontal and vertical outlets with rotating 360° sump for flexible waste alignment.



Linear 400mm drain with stainless steel top Code: SA/LNR40S/H or V Price: £243.95 Exc. VAT £292.74 Inc. VAT*



Linear 600mm drain with stainless steel top Code: SA/LNR60S/H or V Price: £265.48 Exc. VAT £318.57 Inc. VAT*



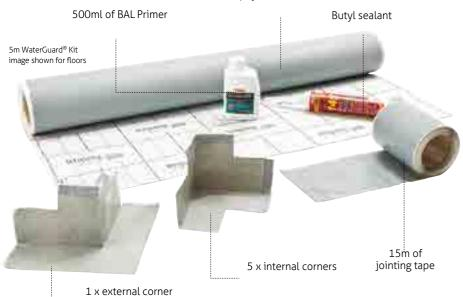
Linear 800mm drain with stainless steel top Code: SA/LNR80S/H or V Price: £287.00 Exc. VAT £344.40 Inc. VAT*

*VAT at 20%, correct at time of going to print.

WaterGuard® Tanking Kit

WaterGuard® provides the complete leak-proof sealing solution - not just for floors but also to walls thanks to Impey's unique and market leading design.

5m² of Impey WaterGuard® membrane



Wall kits also available

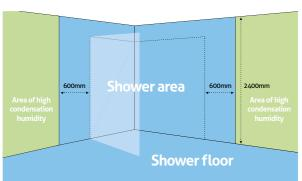
WaterGuard® is the perfect application for waterproofing walls, tested for use on Plasterboard, Cementboard and Plyboard. WaterGuard® can safely support vertical loads of 30Kg/m².

Code: WG10W £346.09 Exc. VAT £415.31 Inc. VAT*

We advise that waterproofing membrane is applied to the entire floor area to guarantee a completely watertight finish. Unlike many other systems, WaterGuard® can be tiled as soon as it has been fitted, saving both installation time and cost.

Zoning headline

100% lifetime Watertight Guarantee



600mm ←·····	Show	er area	600mm	2400mm Area of high condensation humidity	
		Shower	floor		

The Wet Zone is the minimum recommended application for WaterGuard® on walls to safeguard the wall substrate against water migration. This should always be applied 600mm beyond the showering area.

Optional depending on wall substrate and room.

Note: The whole floor is a Wet Zone area and we recommend WaterGuard® should be applied before using WaterGuard®

For further information and advice, watch the video at impeyshowers.com

*VAT at 20%, corre	ct at time o	of going to	print.
--------------------	--------------	-------------	--------

Floor Kit Contents	Product Code	Retail Price Exc. VAT	Retail Price Inc. VAT*
5m² of Impey WaterGuard® membrane 500ml BAL primer, 15m jointing tape 5 x internal corners, 1 x external corner Butyl sealant	WG5	£275.99	£331.19
10m² of Impey WaterGuard® membrane 500ml BAL primer, 20m jointing tape 5 x internal corners, 1 x external corner Butyl sealant	WG10	£372.77	£447.32
Wall Kit Contents			
10m² of Impey WaterGuard®			

Watt Kit Contents			
10m² of Impey WaterGuard®			
wall membrane	WG10W	£346.09	£415.31
500ml BAL primer, 10m jointing tape			
Butyl sealant			

Wall & Floor Kit Contents

5m² of Impey WaterGuard®		
floor membrane	WG15WF £551.44	£661.73
10m2 Impey WaterGuard® wall membrane		
15m jointing floor tape, 10m jointing wall ta	ipe	
5 x internal corners, 1 x external corner		
2 x Butyl sealant, 2 x 500ml BAL primer		

10m2 of Impey WaterGuard®		
floor membrane	WG20WF £633.72	£760.46
10m2 Impey WaterGuard® wall membrane		
20m jointing floor tape, 10m jointing wall tap	oe .	
5 x internal corners, 1 x external corner		
2 x Butyl sealant, 2 x 500ml BAL primer		

Additional components if required

.0m jointing tape	WGJT10	£57.04	£68.45
nternal corner	WGIPC	£10.50	£12.61
xternal corner	WGEPC	£10.50	£12.61

| Aqua-Mat



Aqua-Mat 100W Size Options - suitable for wooden and concrete floors

Area to be Warmed m2	Heating Load Watts	Product Code	Retail Price Exc. VAT	Retail Price Inc. VAT*
1.0	100	AM1.0/V2	£74.07	£88.89
1.5	150	AM1.5/V2	£84.70	£101.64
2.0	200	AM2.0/V2	£98.54	£118.25
2.5	250	AM2.5/V2	£116.06	£139.27
3.0	300	AM3.0/V2	£129.89	£155.86
3.5	350	AM3.5/V2	£145.24	£174.29
4.0	400	AM4.0/V2	£159.87	£191.85
5.0	500	AM5.0/V2	£180.97	£217.16
6.0	600	AM6.0/V2	£206.82	£248.18
7.0	700	AM7.0/V2	£231.27	£277.53
8.0	800	AM8.0/V2	£253.00	£303.60
9.0	900	AM9.0/V2	£266.07	£319.28
10.0	1000	AM10.0/V2	£274.95	£329.94
12.0	1200	AM12.0/V2	£341.60	£409.92

Aqua-Mat 150W Size Options - suitable for concrete floors**

Area to be Warmed m2	Heating Load Watts	Product Code	Retail Price Exc. VAT	Retail Price Inc. VAT*
1.0	150	AM1.0/150V2	£82.49	£98.98
1.5	225	AM1.5/150V2	£95.82	£114.98
2.0	300	AM2.0/150V2	£116.66	£139.99
2.5	375	AM2.5/150V2	£149.90	£179.88
3.0	450	AM3.0/150V2	£166.65	£199.98
3.5	525	AM3.5/150V2	£175.81	£210.97
4.0	600	AM4.0/150V2	£183.31	£219.98
5.0	750	AM5.0/150V2	£224.97	£269.97
6.0	900	AM6.0/150V2	£258.30	£309.97
7.0	1050	AM7.0/150V2	£291.62	£349.94
8.0	1200	AM8.0/150V2	£324.96	£389.95
9.0	1350	AM9.0/150V2	£358.30	£429.95
10.0	1500	AM10.0/150V2	£391.62	£469.94
12.0	1800	AM12.0/150V2	£429.11	£514.94







DEVIreg Touch Thermostat / Timer

Product Code	Retail Price Exc. VAT	Retail Price Inc. VAT*
DMTBLACK	£139.74	£167.69
DMTWHITE	£139.74	£167.69





AMSTAT Thermostat / Timer

	Retail Price Inc. VAT*
88.74	£106.49
89.76	£107.71
>	cc. VAT 88.74

^{*}VAT at 20%, correct at time of going to print.

^{**}The 150W Aqua-Mat is not recommended for use on timber floors unless used with insulation or cement board at a minimum of 6mm on top of the timber.

PANEL COMBINATIONS

Height: 2100mm to top of glass.

- 8mm toughened safety glass tested to EN12150 and EN 12600 standards
- Aluminium powder coated matte black finish
- · Hidden hinges
- Hidden seals
- Lifetime guarantee

Soho by Impey is a specialist wetroom product especially designed to be installed on our market leading wetroom floor formers. The Soho screen comes in numerous configurations to complement any style wetroom. Please contact our Technical team (01460 258682) if you are considering installation on a shower tray.



Hinged door alcove 800, 900

Hinged Door

Size / type	Code	Retail Price Exc. VAT	Retail Price Inc. VAT*
Left 800mm	AH24SC01-80 LEFT	£730.07	£876.08
Right 800mm	AH24SC01-80 RIGHT	£730.07	£876.08
Left 900mm	AH24SC01-90 LEFT	£761.92	£914.31
Right 900mm	AH24SC01-90 RIGHT	£761.92	£914.31





Hinged Door with Inline Panel

Adjustment 15mm each side (30mm in total)

Lef	t 1200mm	AH24SC01-120 LEFT	£902.34	£1,082.80
Rig	ht 1200mm	AH24SC01-120 RIGHT	£902.34	£1,082.80
Lef	t 1400mm	AH24SC01-140 LEFT	£948.47	£1,138.17
Rig	ht 1400mm	AH24SC01-140 RIGHT	£948.47	£1,138.17
Adiu	stment 15mm each side	(30mm in total)		

AH24SP01-80

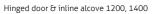
AH24SP01-90

£496.62

£519.65

£595.95

£623.58

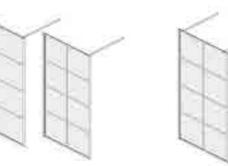




Hinged door + inline & side panel 1200, 1400 (Door + Inline) 800, 900 (Panel)



Hinged door & side panel



(additional bracing bar required)

900, 1000, 1200, 1400

Walk-in/Walk-through Panel

Adjustment = +/- 7.5mm (15mm in total)

900mm	AW24SC01-N1-90	£591.66	£709.99
1000mm	AW24SC01-N1-100	£609.65	£731.58
1200mm	AW24SC01-N1-120	£686.20	£823.44
1400mm	AW24SC01-N1-140	£740.79	£888.94
Adjustment = 1 / 7 Emm /	15mm in total)		

Additional bracing bar required for all walkthrough configurations

Accessories

Side Panel

900mm

Additional Bracing Bar	AH24-BAR100	£67.19	£80.63
Angled Tie Bar Kit	AH24-BA01-KIT	£38.20	£45.84

Contact our dedicated technical team for further advice.

Aqua-Screen X - 10mm glass

PANEL COMBINATIONS

Height: 2000mm to top of glass. Can be left or right hand.

Two panels Single panels option A Depth: 1200 max.

- Panel size options: 500, 600, 700,
- 800, 900, 1000, 1200

Single panels option B

- Panel size options 500, 600, 700, 800, 900
- D Entrance 500mm min



Panel size options:

Walk through

Panel size options:

A Depth: 1200 max 750 min B Panel size options: 1000, 1200

Plain glass

Size / type	Code	Retail Price Exc. VAT	Retail Price Inc. VAT*
500mm	AX50CUC	£482.90	£579.48
600mm	AX60CUC	£495.70	£594.83
700mm	AX70CUC	£511.68	£614.02
800mm	AX80CUC	£527.68	£633.21
900mm	AX90CUC	£538.34	£646.00
1000mm	AX10CUC	£706.76	£848.12
1200mm	AX12CUC	£731.28	£877.53

Walk Through 1000mm AXW10CUC 1200mm AXW12CUC

1200mm	AXW12CUC	£736.61	£883.93
Additional Aqua Screen X Bracing Bar	AXBAR	£115.00	£138.00

£854.51

Retail Price Retail Price

£712.09

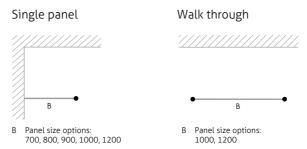
No bracing bar provided with all Impey screens from 500-900mm wide

Modesty and satin glass options available. Prices on application. 3-5 days standard delivery on plain glass / 1-2 day delivery available – POA.

Aqua-Screen Clear - 8mm glass

PANEL COMBINATIONS

Height: 2000mm to top of glass. Can be left or right hand. The Floor to Ceiling Pole protrudes 62mm further than the glass length; i.e. 700mm screen = 762mm including the pole



Walk through options require an additional pole, Code: IASCT2000 Price: £135.20 Exc. VAT £162.24 Inc. VAT*

Polished Chrome Trim

Code: ISPTM12C Price: £35.80 Exc. VAT £42.96 Inc. VAT*

Size / type	Code	Exc. VAT	Inc. VAT*
700mm / Plain glass	IASC70CUC	£478.40	£574.08
700mm / Satin glass	IASC70SUC	£488.80	£586.56
700mm / Modesty 1	IASC70SM1C	£488.80	£586.56
800mm / Plain glass	IASC80CUC	£478.40	£574.08
800mm / Satin glass	IASC80SUC	£488.80	£586.56
800mm / Modesty 1	IASC80SM1C	£488.80	£586.56
900mm / Plain glass	IASC90CUC	£478.40	£574.08
900mm / Satin glass	IASC90SUC	£488.80	£586.56
900mm / Modesty 1	IASC90SM1C	£488.80	£586.56
1000mm / Plain glass	IASC10CUC	£478.40	£574.08
1000mm / Satin glass	IASC10SUC	£509.60	£611.52
1000mm / Modesty 1	IASC10SM1C	£509.60	£611.52
1200mm / Plain glass	IASC12CUC	£478.40	£574.08
1200mm / Satin glass	IASC12SUC	£509.60	£611.52
1200mm / Modesty 1	IASC12SM1C	£509.60	£611.52

Code: ISPSL12 Price: £14.32 Exc. VAT £17.18 Inc. VAT*

Features	Aqua-Screen X	Aqua-Screen Pure	Aqua-Screen Clear	Soho
Toughened straight safety glass	10mm	8mm	8mm	8mm
Aqua Shield coating for easy clean finish	Yes	Yes	Yes	Yes
Acrylic floor seal	No	Yes	Yes	No
Height adjustable floor to ceiling column	No	No	Yes	No
Concealed fixings	Yes	Yes	Yes	No
Adjustable bracing bar	Yes	Yes	Yes	Yes
Non handed	Yes	Yes	Yes	Yes except doo
Includes fixtures and fittings	Yes	Yes	Yes	Yes
Lifetime guarantee	Yes	Yes	Yes	Yes

1200/1400

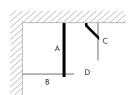
Single panel / Walk-in

Aqua-Screen Pure - 8mm glass

PANEL COMBINATIONS

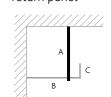
Height: 2063mm (2000mm to top of glass). Can be left or right hand.

Two panels



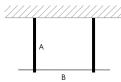
- Depth: 1200 max. B,C Panel size options: 700, 800, 900, 1000, 1200
- D Entrance: 500 min.

Single panel with return panel



- A Depth: 1200 max, 750 min
- Panel size options: 700, 800, 900, 1000, 1200
- C Panel size: 200

Walk through



- Depth: 1200 max. 750 min
- Panel size options: 1000, 1200

Single panel



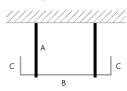
- Depth: 1200 max. 750 min.
- Panel size options: 700, 800, 900, 1000, 1200

Single panel with angled tie bar



Single panels can also be held in place by shortening the support tube and fixing the bracket at

Walk through with return panels



- A Depth 1200 max, 750 min B Panel size options: 1000, 1200
- C Panel size: 200

Walk through options require an additional bracing bar Code: ISPST Price: £83.52 Exc. VAT £100.23 Inc. VAT*

Plain glass

Size Panel Pack [†]	Plain Glass Code	Retail Price Exc. VAT	Retail Price Inc. VAT*
500mm	ISPS 50 CUC	£281.22	£337.46
600mm	ISPS 60 CUC	£302.84	£363.41
700mm	ISPS 70 CUC	£338.52	£406.22
800mm	ISPS 80 CUC	£338.52	£406.22
900mm	ISPS 90 CUC	£359.32	£431.18
1000mm	ISPS 10 CUC	£370.59	£444.71
1100mm	ISPS 11 CUC	£433.94	£520.76
1200mm	ISPS 12 CUC	£417.28	£500.74
Fixed Return Panel†			

200mm	ISPS 02 CUC	£113.76	£136.51
300mm	ISPS 03 CUC	£162.24	£194.68

Satin glass or modesty panel glass

Size Panel Pack†	Satin Glass Code	Modesty Code	Retail Price Exc. VAT	Retail Price Inc. VAT*
Fixed Return	n Panel†			
200mm	ISPS 02 SUC	ISPS 02 SM1C	£134.86	£161.83
300mm	ISPS 03 SUC	ISPS 03 SM1C	£173.06	£207.67
700mm	ISPS 70 SUC	ISPS 70 SM1C	£367.30	£440.76
800mm	ISPS 80 SUC	ISPS 80 SM1C	£367.30	£440.76
900mm	ISPS 90 SUC	ISPS 90 SM1C	£389.81	£476.78
1000mm	ISPS 10 SUC	ISPS 10 SM1C	£402.10	£482.51
1200mm	ISPS 12 SUC	ISPS 12 SM1C	£452.74	£543.29

3-5 days standard delivery on plain glass / 1-2 day delivery available – POA.

Bespoke plain glass cut to size available to order

Size Panel Pack [†]	Plain Glass Code	Retail Price Exc. VAT	Retail Price Inc. VAT*
250 - 900mm	PURE/SP1	£523.71	£628.46
901 - 1200mm	PURE/SP2	£590.65	£708.78

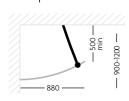
Maximum glass height 2000mm. Allow 4-5 weeks for delivery. Bespoke glass cannot be returned.

Aqua-Screen Pure Curved - 5mm glass

PANEL COMBINATIONS

Height: 2063mm (2000mm to top of glass). Can be left or right hand.

Front panel in an alcove



Size	Retail Price	Retail Price	Retail Price
Panel Pack [†]	Code	Exc. VAT	Inc. VAT*
Front panel	ISPS WA CUC	£472.51	£567.02

Square Chrome Foot for Return and Curved Panels

You will require a floor foot to support the end of a return or a curved panel. Floor feet are supplied with return panel packs. When used with a curved panel, it will be slightly raised off the floor due to the gradient of the Aqua-Dec. Chrome feet are only available to purchase with a wetroom glass panel. Code: ISPFQC Price: £53.70 Exc. VAT £64.43 Inc. VAT*

Includes all fixtures and fittings. All tie bars are supplied in a 1200mm length and can be easily cut to size during installation. Dimensions shown in millimetres.

Aqua-Screen Pure - Pivot Panel

PANEL COMBINATIONS



Plain glass			
Plain Glass Code	Product Description	Retail Price Exc. VAT	Retail Price Inc. VAT*
ISPS50CUCH2	Plain Pure Flipper Shower Panel 500mm / 200mm Hinged Return/Chrome	£409.61	£491.53
ISPS60CUCH2	Plain Pure Flipper Shower Panel 600mm / 200mm Hinged Return/Chrome	£433.22	£519.86
ISPS70CUCH2	Plain Pure Flipper Shower Panel 700mm / 200mm Hinged Return/Chrome	£454.85	£545.83
ISPS80CUCH2	Plain Pure Flipper Shower Panel 800mm / 200mm Hinged Return/Chrome	£482.43	£578.92
ISPS90CUCH2	Plain Pure Flipper Shower Panel 900mm / 200mm Hinged Return/Chrome	£504.01	£604.81
ISPS10CUCH2	Plain Pure Flipper Shower Panel 1000mm / 200mm Hinged Return/Chrome	£515.78	£618.94
ISPS11CUCH2	Plain Pure Flipper Shower Panel 1100mm / 200mm Hinged Return/Chrome	£539.02	£646.83
ISPS12CUCH2	Plain Pure Flipper Shower Panel 1200mm / 200mm Hinged Return/Chrome	£564.34	£677.21
ISPS50CUCH3	Plain Pure Flipper Shower Panel 500mm / 300mm Hinged Return/Chrome	£423.41	£508.09
ISPS60CUCH3	Plain Pure Flipper Shower Panel 600mm / 300mm Hinged Return/Chrome	£447.09	£536.50
ISPS70CUCH3	Plain Pure Flipper Shower Panel 700mm / 300mm Hinged Return/Chrome	£471.69	£566.03
ISPS80CUCH3	Plain Pure Flipper Shower Panel 800mm / 300mm Hinged Return/Chrome	£496.30	£595.56
ISPS90CUCH3	Plain Pure Flipper Shower Panel 9000mm / 300mm Hinged Return/Chrome	£517.88	£621.45
ISPS10CUCH3	Plain Pure Flipper Shower Panel 1000mm / 300mm Hinged Return/Chrome	£529.65	£635.58
ISPS11CUCH3	Plain Pure Flipper Shower Panel 1100mm / 300mm Hinged Return/Chrome	£553.92	£664.71
ISPS12CUCH3	Plain Pure Flipper Shower Panel 1200mm / 300mm Hinged Return/Chrome	£578.21	£693.85

Acrylic Floor Seal or Polished Chrome Trim

Wetroom panels can be simply silicone sealed direct to the tiled floor, but for the neatest possible finish we also offer two alternative options – a discrete acrylic floor seal, or a stylish polished chrome trim.



Acrylic ISPSL12 £14.32 £17.18



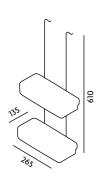
Polished Chrome ISPTM12C £35.80 £42.96

Accessories



Hanging Double Basket

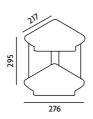
Size: 265 x 135 x 610mm Code: IG253-000 Price: £144.64 Exc. VAT £173.57 Inc. VAT*





Double Corner Basket

Size: 276 x 217 x 295mm Code: IG183-697 Price: £122.47 Exc. VAT £146.96 Inc. VAT*



Bottle and Sponge Holder

Size: 265 x 125 x 85mm Code: IG140-697 Price: £54.90 Exc. VAT £65.88 Inc. VAT*



Corner Basket

Size: 275 x 215 x 75mm Code: IG182-697 Price: £60.18 Exc. VAT £72.21 Inc. VAT*











Curved Hand Rail



Dimensions shown in millimetres. *VAT at 20%, correct at time of going to print.

Shower Squeegee

Width: 270mm Code: ASA101 Price: £32.19 Exc. VAT £38.63 Inc. VAT*

Shower Gel/Robe Hook

Size: 35 x 28mm Code: ASA105 Price: £25.46 Exc. VAT £30.56 Inc. VAT*

Foot Rest

Width: 335mm Code: ASA103 Price: £60.30 Exc. VAT £72.36 Inc. VAT*

Curved Hand Rail

Length: 355mm Code: CSGR355 Price: £56.26 Exc. VAT £67.52 Inc. VAT Length: 480mm Code: CSGR480 Price: £67.74 Exc. VAT £51.29 Inc. VAT Length: 620mm Code: CSGR620 Price: £74.62 Exc. VAT £89.55 Inc. VAT

Straight Hand Rail

Length: 355mm Code: SSGR355 Price: £50.52 Exc. VAT £60.62 Inc. VAT Length: 480mm Code: SSGR480 Price: £62.00 Exc. VAT £74.93 Inc. VAT Length: 620mm Code: SSGR620 Price: £67.74 Exc. VAT £81.29 Inc. VAT

As wetroom specialists, our focus at Impey is on technical excellence combined with aesthetic appeal creating practical solutions for every sort of location and installation.

Innovation and investment

Impey have created and introduced a series of market leading innovations, from the first wetroom floor with inbuilt gradient to guaranteed leak-free membrane systems. We invest extensively in research and development and advanced technology, designing all our products in house and evaluating all aspects of their performance to deliver outstanding wetroom solutions for every situation.

Heritage and knowledge

Our status as market leaders is a reflection of the experience and expertise of our team. We are genuine specialists, with our focus solely on wetroom and associated products. Our knowledge and understanding of the sector is comprehensive, and is embedded throughout the company - from sales and customer service to technical support.

Installer thinking

Many of our technical team come from specialist design and engineering backgrounds, giving them in-depth insight into the challenges faced by specifiers, interior designers and installers. This has enabled us to develop products which deliver both easy, efficient installation and outstanding results in every location.

Designed and built in the UK

All our products are designed and built by Impey. UK based technical support and spare parts are readily available, and our products are created with national home conditions and regulations in mind. Over 300,000 of our wetrooms have been successfully installed throughout the country.

Impey guarantees

All Impey wetroom products come with excellent guarantees covering manufacturing and materials, to ensure complete peace of mind for specifiers, installers and end users. For more information on Impey guarantees please visit www.impeyshowers.com

Training Opportunities

Get in touch with the Impey technical team who will discuss any training opportunities, including product insight and installation guidance.

Call the helpline on **01460 258 682** or register online at www.impeyshowers.com/training



The UK **Coram Group**

Coram International, established in 1983, is the parent company of a large number of operating companies and the owner of leading bathroom brands, Coram Showers, Showerpods, Impey Wetrooms and Geesa.

Our co-ordinated product development and production is focussed on the specific market requirements of each country and our main emphasis is always on innovation.

impey









THE WETROOM SPECIALIST



THE WETROOM SPECIALIST

www.impeyshowers.com









For help, advice and inspiration, search for 'Impey Showers'

Impey Showers Ltd. Conquest Business Park, Ilton, Somerset TA19 9EA.

Telephone: +44(0)1460 256 080

Fax: +44(0)1460 259 800

Technical Helpline: +44(0)1460 258 682

Email: info@impeyshowers.com









