# A legacy in the art of know-how





## the products



Designed for the UK, many low pressure options. Products are clearly marked HP, MP, or LP depending on recommended operating water pressure



A 10 year guarantee is extended on our tap ranges when installed in a residential application. \* does not cover wear and tear parts



Products manufactured at our own factories in Portugal using solid lead free brass to ensure the highest quality.



Rub clean aerators are used in many of our basin taps. These have many advantages which include:

- \* maximum lime resistance
- $^{st}$  no need to disassemble the aerator for cleaning
- \* low noise level
- \* damage proof

#### terms

All goods are sold through displaying stockists. For full terms and conditions contact our sales office. With continuing product development and design we reserve the right to change specification without prior notice

## Prices are suggested retail Including VAT @ 20%

#### All rights reserved.

No images contained in this catalogue may be reproduced or copied in any form without consent from Cifial UK Ltd

Prices are correct at the time of going to print



# index

### glossary



(HP) High Pressure - minimum 1.5 bar



MP) Medium Pressure - minimum 0.5 bar



(LP) Low Pressure - minimum 0.2 bar

NOTE: all  $\stackrel{\text{LP}}{\text{LP}}$  and  $\stackrel{\text{MP}}{\text{MP}}$  products can be used in  $\stackrel{\text{HP}}{\text{HP}}$  installations.



Thermostatically contolled safety valve



Limited to optional maximum of litres per minute

#### taps

Cloakroor
Adele

8

10 Asbury Black 16

32 Brookhaven

38 Coule

46 Cudo

52 Edwardian 60 **Emmie** 

66 Hexa

72 Mini Round

76 Quadrado 80

Technovation 35 88 Technovation 465

98 Technovation M3

104 Texa

110 TH251

TH400 116

122 Viva

#### showers

N E W Slim showers valves 128

130 Flexi Shower Packs

140 Slider Bars

142 Flexi Handsets

146 Outlets, Brackets & Hoses

150 Shower Arms

152 Shower Heads

156 Drench Head & Arms

158 Multi Function Heads & Arms

160 Chromotherapy Heads

166 Concealed Shower Heads 172 Fixed Wall Shower Heads

**Exposed Thermostatic Valve Kits** 174

176 Thermostatic Shower Columns

180 **Body Jets** 

182 **Deck Shower Sets** 

184 Douche Sets

#### wastes

186 Aqua Fillers

188 **Bath Wastes** 

192 Basin Wastes

#### ceramics

196 Α1

198 Block

Optima 200

202 **Basins** 208

Marble Basins 212 Slate Basins

#### kitchen taps

214 Kitchen taps

#### accessories

TH400 218

220 Straight

222 AR110

224 AS160

Неха 226

228 Edwardian

230 Brookhaven


Technical Info 232

238 Certifications

238 Guarantee

239 Technological finishes 240 Finishes

**115** 1904 - 2019





'past & present' the endeavour for quality to stay the same







Cifial have embraced new technology during our 114 years of existance and have invested in research and development which has enabled us to evolve from being a local producer to a global supplier As a manufacturer Cifial have learnt to adapt to the fast and deep changes in the market which require constant remodeling of strategies to enable the company to stay ahead. By taking on challenges and incorporating the latest technology within the production methods to produce quality pieces at competitive prices.

## water saving technology

'Our products are fitted with flow regulators as standard to ensure the optimisation of water '

Cifial have used their expertise in product development and have focused on the environment. Our shower heads have been designed to deliver maximum performance with the least water usage, in fact most of our showers only use 9 litres a minute.

## water efficiency



#### Basin taps:

Where marked will be limited to 5 litres per minute on a high pressure system. This works out as an average daily usage of 9.48 litres a day. For all other basin mixers please consult with the sales office where we can offer other solutions on flow restriction.



#### Shower heads:

Where marked our showers will be limited to a maximum of 9 litres per minute, therefore having a 4 minute shower you would use 36 litres a day. Please note that some large shower heads require a high flow rate.



## **Awards**



GOOD DESIGN AWARD -



GOOD DESIGN G MARK FINALIST JAPAN 2009



REDDOT AWARD -ESSEN/GERMANY 2002



PRODUCT OF THE YEAR AWARD, .AZIENKA MAGAZINE - POLAND 2003



CTT STAMP PANDA TAP



AWARD FOR DESIGN EXCELLENCE DESIGN JOURNAL - USA 2007/2008





FINALIST GOOD DESIGN AWARD -POLAND 2004





DESIGN PRIZE FINALIST GERMANY 2004



DESIGN PLUS AWARD -FRANKFURT/GERMANY 200



GERMANY 200









## Technology

Cifial develop products in house. We have our own design team who ensure that all processes throughout the factory are vigorously tested and perform to their maximum efficiency. Our laboratories test the raw materials to the finest detail and all subsequent processes to ensure that the end product gives you years of trouble free use.

## our organization



## **Projects**



Vidago Palace Hotel

Our production capabilities and innovation have secured us many projects worldwide ranging from copper taps in a boutique hotel to 1500 pieces of ceramics in an apartment development. From luxury spa retreats to highly successful hotels such as the Pestana Hotel in London.







## Cloakroom



#### 32400SF.U







#### 32400MI.U

Mini Round Waste not included Height 139mm Projection 101mm Base 46mm

Chrome	£145
Special Finishes	£340



#### 32400QD.U

**Mini Square** Waste not included Height 154mm Projection 101mm Base 45mm

Chrome	£219
Special Finishes	£410



#### 32400VV

Viva Waste not included Height 130mm Projection 105mm Base 50mm

Chrome	£139
Special Finishes	£320



#### 32400SMK

Mono basin mixer Waste not included "smoked" spout Height 137mm Projection 130mm Base 45mm











right hand bowl



left hand bowl

#### F5 Cloakroom Basin

**1738600040D** right hand bowl 1 tap hole **1738600040E** left hand bowl 1 tap hole Size 400x250x100mm

£160



#### F7 Cloakroom Basin

**1738700040** 1 tap hole Size 360x360x100mm



## Adele



#### 32400SF.U



#### Mono basin mixer Waste not included Height 105mm Projection 103mm Base 49mm

Chrome	£155
Special Finishes	£365



#### 32410SF.U

Mono bidet mixer

Waste not included Height 105mm Projection 86mm Base 49mm





Chrome	£179
Special Finishes	£390





MP

#### 34840SF

Hole size 30mm

Deck diverter
2 x 3/4" inlets
1 x 3/4" outlet, 1 x 1/2" outlet
Diverter body requires footprint of 110mm
Height 52mm Rase 60mm

Chrome	£240
Special Finishes	£345



#### 34890SF



Pair deck b	oath valve	•
1/4 turn valve	S	
Height 52mm	Base 60mm	
Hale size 38mi	m	

Chrome	£230
Special Finishes	£365



#### 600033SF

**Deck valves & aqua filler** Consists of: 033 aqua filler and deck valves (require hole size 38mm)

£445

(LP)

#### 600T33SF



Thermostatic deck valves & aqua filler includes concealed thermostatic blending valve



## Asbury









Mono basin mixer			
Includes pop-	up waste		
Height 76mm	Projection 100mm	Base 60mm	

Chrome	£442
Special Finishes	£669









**3 hole wall basin mixer** Waste not included.

Adjustable length spout With installation manifold (80mm x 245mm) Projection: min 124mm, max 240mm

Chrome	£638
Special	£870







3 hole deck basin mixer

Includes pop-up waste Height 78mm Projection 113mm Base 71mm







	£588
Chrome	2300
Special Finishes	£885











Mono bidet mixer Includes pop-up waste Height 75mm Projection 120mm Base 60mm

Chrome	£478
Special Finishes	£685





32217A1.R (right hand) 32217A1.L (left hand)



32217AB.R (right hand) 32217AB.L (left hand)		
LP	Chrome	£245
	Special Finishes	£320





Wall bath spout Projection 146mm Base 71mm

Chrome	£121

(IP)

Special Finishes £185

**3/4" wall stop valve** Projection 85mm Base 71mm



## Asbury



















2 hole deck bath filler

Can be either wall or deck mounted Height 140mm Projection 187mm Base 60mm 180mm hole centres

Chrome	£738
Special Finishes	£1048

2 hole deck bath/shower mixer

Can be either wall or deck mounted Height 270mm Projection 187mm Base 60mm 180mm hole centres

Chrome	£1078
Special Finishes	£1660













Chrome	£1098
Special Finishes	£1571







2 hole floor standing bath/shower mixer

Comes with 3/4" flexi connectors Height to spout 675mm Projection 187mm Base 60mm

Chrome	£1438
Special Finishes	£2183

2 hole floor standing bath filler Comes with 3/4" flexi connectors Height to spout 675mm Projection 187mm Base 80mm











Pair deck bath valves Hole size 38mm Height 75mm Base 71mm

Chrome	£547
Special	£710









**Deck valves & aqua filler** Consists of: 033 aqua filler and deck valves (require hole size 38mm)

Chrome **£762** 







Thermostatic deck valves & aqua filler includes concealed thermostatic blending valve

Chrome **£907** 

## Asbury







#### Thermostatic valve

- 1 outlet

With temperature override Plate diameter 185mm 3/4" inlets

1 outlet (LP)

Chrome	£718
Special Finishes	£1003







Thermostatic valve - 2 outlets

With temperature override Plate diameter 185mm

2 outlets

	HP
ne	£780

Chror £1065



3 control thermostatic valve - 2 outlets

With temperature override Plate size 300mm x 140mm 3/4" inlets



Chrome	£1083
Special Finishes	£1486

Finishes







3 control landscape thermostatic valve - 2 outlets
With temperature override

Plate size 300mm x 140mm 3/4" inlets

outlets



£1083 Chrome Special £1486



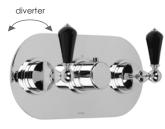
3 control thermostatic valve - 3 outlets

With temperature override Plate size 300mm x 140mm 3/4" Inlets

3 outlets (HP)

£1138 Chrome £1541

Finishes



600L33A1



3 control landscape thermostatic valve - 3 outlets

With temperature override Plate size 300mm x 140mm 3/4" Inlets

3 outlets (HP)

£1138 Chrome



See pages 232-235 for technical details



#### 32400MI-614.U

Mono basin mixer Waste not included Height 139mm Projection 101mm Base 46mm

Matt Black £199



Waste not included Height 289mm Projection 132mm Base 46mm Height to spout 204mm

Matt £279 Black



#### 32400EM-614 Mono basin mixer

Waste not included Height 156mm Projection 120mm Base 46mm

Matt Black £299

(MP)



#### 32401EM-614 Tall Mono Basin

Waste not included Height 271mm Projection 170mm Base 46mm

Matt Black £385

(MP)



#### 32404TH-614.U

Straight mono basin mixer Waste not included Height 168mm Projection 115mm Base 46mm

Matt Black £339



#### 32411TH-614.U

**Straight mono bidet mixer** Waste not included Height 147mm Projection 106mm Base 46mm



Matt Black £455





#### 32405MI-614.U

#### 2 hole wall basin mixer left side valve without plate

Comes with 195mm spout and 150mm spout Includes manifold for easy installation Base size 52mm Hole centres 75mm Waste not included



Matt £309



#### 32406MI-614.U

#### 2 hole wall basin mixer right side valve without plate

Comes with 195mm spout and 150mm spout Includes manifold for easy installation Base size 52mm Hole centres 75mm Waste not included



Matt Black

£309



#### 32402EM-614

#### 2h wall basin mixer

Waste not included Plate size 208mm x 100mm Projection 212mm

(MP)

Matt Black £609



#### 018C-614

#### Telescopic bottle trap

Matt £193



#### 020-614

#### Universal basin waste

Fits both brass and plastic bottle traps
Fits both slotted and unslotted basins Comes with fixed spacer for free flow waste

Matt £93



#### 32456TH-614

KT05 Kitchen Tap Single lever with swivel spout Height 329mm Projection 220mm Base 55mm

(MP)

Matt £370





#### 32431EM-614

Concealed manual mixer Blending valve with  $2 \times 1/2$ " inlets,  $1 \times 1/2$ " outlet Requires minimum 3 bar pressure, 18 l/m @ 3 bar Plate 163mm x 100mm



(HP)

Matt Black £255



1 outlet (HP)

#### 32431MI-614

Concealed manual mixer Blending valve with  $2 \times 1/2$ " inlets,  $1 \times 1/2$ " outlet Requires minimum 3 bar pressure, 18 l/m @ 3 bar Plate 80mm x 80mm

Matt Black

£205



32470EM-614

Concealed manual bath/shower mixer Blending valve with diverter  $2 \times ^1/_2$ " inlets,  $1 \times ^1/_2$ " outlet,  $1 \times ^3/_4$ " outlet Requires minimum 3 bar pressure,  $18 \text{ l/m} \ @ \ 3$  bar Plate 163mm x 100mm



(HP)

Matt Black £440



2 outlet

(HP)

#### Concealed manual bath/shower mixer

Blending valve with diverter  $2 \times ^1 /_2$ " inlets,  $1 \times ^1 /_2$ " outlet,  $1 \times ^3 /_4$ " outlet Requires minimum 3 bar pressure,  $18 \text{ l/m} \otimes 3$  bar Plate  $120 \text{mm} \times 80 \text{mm}$ 

32470MI-614

Matt £299



#### 33302TB-614

3/4" wall spout min 150mm max 250mm

Matt Black £250



32217TH-614.R (right hand) 32217TH-614.L (left hand)

3/4" wall stop valve Projection 65mm Base 60mm







32422TH-614

Single leg floor bath/shower mixer Requires minimum 3 bar pressure Height to spout 966mm Projection 250mm

HP



#### Low Pressure aqua filler with clic-clac waste

033-614

Low pressure - flow rate 15 I/m @ 0.2 bar Depth 1000mm centre to centre Fits bath up to a max of 20mm thickness

Matt £360



#### Extended bath clic-clac waste Depth 1000mm centre to centre

Matt Black £150



#### 34890VV-614

Pair deck bath valves

1/4 turn valves Height 52mm Base 60mm Hole size 34mm

Matt Black £340



#### 34891TH-614

Pair deck bath valves

Hole size 38mm Height 66mm Base 46mm

(LP)





#### 101THM-614

#### **Deck Shower Set**

Consists of 2m hose, escutcheon and metal handset. Hole size 35mm



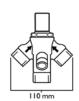
Matt Black £220



#### 34840TH

Deck diverter


2 x 3/4" inlets
1 x 3/4" outlet, 1 x 1/2" outlet
Diverter body requires footprint of 110mm
Height 66mm Base 46mm
Hole size 30mm







Matt Black £315













3450220-614
Technovation wall outlet

Matt Black £84



1966047-614		
Round combined wall outlet & park bracket		
	Matt Black	£89





#### 34501TH-614

640055D-614 Techno deluxe

Consists of: Techno Handset ABS Round Combined Wall Outlet & Park Bracket Deluxe Hose

Technovation 600mm slider bar

Matt Black £299





#### 34582TH-614

**Techno Progressive Douche Set**Consists of 1.2m hose, combined wall outlet & park bracket with stop valve and trigger spray

Matt Black £599

#### 60T582TH-614



**Thermostatic Techno douche set** includes 1/2" concealed thermostatic blending valve

Matt Black £709



#### 047Z-614

200mm ceiling arm includes escutcheon

> Matt Black £95



£895 Black

(HP)

#### 780THQF-614

**Techno Thermostatic Shower Column** 

Matt Black £923



192Z-614

(HP

Round 200mm head Brass head. Rub clean nozzles Matt £190

191Z-614

Round 300mm head Brass head. Rub clean nozzles Matt £257



#### 046Z-614

300mm fixed wall arm Includes wall escutcheon





600021VV-614



600021TH-614



600060VV-614



600060TH-614



outlets (HP)

#### Thermostatic valve - 1 outlet

With temperature override. 3/4" inlets Oval Plate size 230mm x 160mm Rectangular Plate size 185mm x 140mm

1

outlet

(LP)

£525

Thermostatic valve - 2 outlets

With temperature override. 3/4" inlets Oval Plate size 230mm x 160mm Rectangular Plate size 185mm x 140mm

Matt Black

£590



600V32VV-614



600V32TH-614







600L32TH-614



#### 3 control thermostatic valve - vertical - 2 outlets

With temperature override Plate Size 300mm x 140mm 3/4" inlets Matt Black £670

(LP

3 control thermostatic valve

- landscape - 2 outlets With temperature override Plate size 300mm x 140mm 3/4" inlets

Matt £670





600V33TH-614



600L33VV-614



600L33TH-614



3 control thermostatic valve

- vertical - 3 outlets

With temperature override Plate Size 300mm x 140mm 3/4" inlets

Matt £799

3

outlets

(HP)

3 control thermostatic valve - landscape - 3 outlets With temperature override Plate size 300mm x 140mm 3/4" inlets

Matt £799





#### 12201TH-614

Robe hook		
	Matt Black	£52



#### 12931TH-614

Soap holder		
	Matt Black	£123



12920TH-614

Tumbler & holder		
	Matt Black	£128



#### 12911TH-614

2 post toilet roll holder		
	Matt Black	£99



#### 12910TH-614

Toilet roll holder		
	Matt Black	£71



12490TH-614

Towel arm		
	Matt Black	£67



#### 12600TH-614

Bathroom shelf (600mm)		
	Matt Black	£352



#### 12411TH-614

Towel bar (450mm)	Matt Black	£123
12412TH-614		
Towel bar (600mm)	Matt Black	£128



12962TH-614

Wall mounted toilet brush set	Matt	£208
	Black	£208



## Brookhaven



#### 31130BS

(MP)

#### 3 hole deck basin mixer 'L' spout

Includes pop-up waste Height 198mm Projection 130mm Base 60mm

Chrome	£437
Special Finishes	£650



#### 31140BS

(MP)

## 3 hole deck vessel basin mixer 'L'

**spout**Waste not included
Height 280mm Projection 180mm Base 60mm

Chrome	£437
Special	£650







#### 3 hole deck basin mixer

Includes pop-up waste Height 180mm Projection 125mm Base 60mm

Chrome	£429
Special Finishes	£650



#### 31111BS.U ี่31110BS.U



#### 3 hole wall basin mixer

Waste not included With installation manifold (92mm x 245mm) Projection 180mm Base 50mm

Chrome	£385
Special Finishes	£555



#### 31003MW.U



Mono basin mixer			
Includes pop-up waste			
Height 109mm	Projection 125mm	Base 55mm	

Chrome	£389
Special Finishes	£595

32



## Brookhaven



#### 31010MW.U

(LP)

Mono bidet mixer Includes pop-up waste Height 109mm Projection 132mm Base 55mm

Chrome	£405
Special Finishes	£599





#### 33301TL



Wall bath spout Projection 147mm Base 70mm

Chrome	£105
Special	£177



32217BS.L (left hand) 32217BS.R (right hand)

3/4" wall stop	valve
Projection 80mm	Base 50mm



£108 Chrome £177











34840MW.X 34840MW.L

Deck diverter 2 x 3/4" inlets 1 x 3/4" outlet, 1 x 1/2" outlet Diverter body requires footprint of 110mm Height 85mm Base 50mm Hole size 30mm

Chrome	£231
Special Finishes	£305

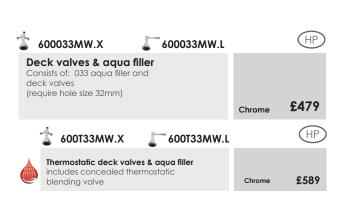
34890MW.L

Pair 1/2" deck bath valves 1/4 turn valves Height 85mm Base 50mm Hole size 32mm

Chrome	£264
Special Finishes	£405

HP







## Brookhaven





3/4" inlets

Thermostatic valve - 1 outlet With temperature override Plate diameter 185mm

£616 Chrome Special £896



600060BHX 600060BHL

1

outlet

(LP)

Thermostatic valve - 2 outlets With temperature override Plate diameter 185mm 3/4" Inlets

(HP) £669 Chrome

**Finishes** 

2

outlets

£950





600V32BHX (vertical) 600L32BHX (landscape)


600V32BHL (vertical) 600L32BHL (landscape)

(LP) 3 control thermostatic valve

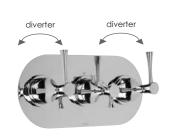
- 2 outlets With temperature override Plate size 300mm x 140mm 3/4" inlets

Chrome	£803
Special	£1199

outlets







Finishes

600V34BHX (vertical) 600L34BHX (landscape)

600L34BHL (landscape)

600V34BHL (vertical) 3 control thermostatic valve Chrome - 4 outlets With temperature override Plate size 300mm x 140mm £1319 3/4" Inlets



£923



diverter



600V35BHX (vertical) 600L35BHX (landscape)

- 5 outlets Available in Cross handle only With temperature override Plate size 300mm x 140mm 3/4" Inlets

£962 Chrome Special Finishes £1359

(HP)





### 32400CL



Waste not included Height 153mm Projection 108mm Base 54mm

Chrome	£165
Special	£339



### 32401CL

**Tall mono basin mixer** Waste not included Height 312mm Projection 170mm Base 54mm Height to spout 250mm

Chrome	£320
Special Finishes	£540



### 32400PCL

Mono basin mixer with pop-up waste

Includes pop-up waste Height 153mm Projection 108mm Base 54mm

Chrome	£210
Special Finishes	£405



### 32402CL

2h wall basin mixer

Waste not included Plate size 220mm x 150mm Projection 200mm

Chrome	£445
Special Finishes	£655



### 32410CL

38

Mono bidet mixer

Waste not included Height 134mm Projection 100mm Base 54mm

£185
£357

(LP)







### 32217CL.R (right hand) 32217CL.L (left hand)

(LP

3/4" wall stop valve
Plate size
98mm x 98mm

/4" wall stop valve	Chrome	£195
mm x 98mm		
	Special Finishes	£279

### 34842CL

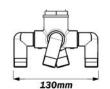


Wall diverter

2 x 1/2" inlets, 2 x 1/2" outlets Includes blanking plug for when one inlet only is required.
Plate size 98mm x 98mm

Chrome	£260
Special Finishes	£325





Chrome

Special





### 34840CL



£230

£279

Deck diverter

2 x 1/2" inlets, 2 x 1/2" outlets
Diverter body requires footprint of 130mm
Height 52mm Base 57mm Hole size 25mm

Pair deck bath va	ılves
1/4 turn valves	
Height 52mm Base 57r	mm
Hole size 34mm	

34890CL

(LP)

£265 Chrome £420 Finishes





600033CL

Deck valves & aqua filler Consists of: 033 aqua filler and deck valves (require hole size 34mm)

Chrome	£489



### 31700CL



Thermostatic Bath/Shower mixer

With temperature override Projection 183mm 150mm hole centres +/- 5

Chrome	£339
Special Finishes	£575

## 600T33CL



Thermostatic deck valves & aqua filler includes concealed thermostatic blending valve

£625 Chrome





### 600100CL

Thermostatic fixed shower kit Consists of: Thermostatic shower valve, Vastus fixed head & arm.

£584 Chrome

£868

Chrome





£583 Chrome





Thermostatic flexi/bath filler kit Consists of: 3 control shower valve, Tensor 95 handset with non-tangle hose, Slim slider bar, 033 aqua filler with clic-clac waste

£898 Chrome

Vastus fixed head & arm



arm

600501CLQF

**Thermostatic bath/shower flexi kit** including quick fit brackets



£800

£497

£525

Chrome

Chrome

Chrome





## 1

### outlet (LP)

### 600021CL

### Thermostatic valve - 1 outlet

With temperature override Plate size 220mm x 150mm 3/4" inlets

Chrome	£399
Special	£715



### 2 outlets

## (HP)

## 600060CL

T	he	ermostatic	valve
-	2	outlets	

With temperature override Plate size 220mm x 150mm 3/4" Inlets

diverter

Chrome	£499
Special Finishes	£814





### 600V32CL (vertical) 600L32CL (landscape)

### 3 control thermostatic valve - 2 outlets

With temperature override Plate size 298mm x 150mm 3/4" inlets

Hills Sign	alla			
THE RESERVE THE RESERVE TO THE RESERVE THE	ATTE	1	1	100

## outlets



Chrome	£499
Special Finishes	£940





diverter

### 600V33CL (vertical) 600L33CL (landscape)

3 control thermostatic valve - 3 outlets

diverter

With temperature override Plate size 298mm x 150mm 3/4" Inlets

3	
outlet	S
HP	)

£599 Chrome

Special £999





600V34CL (vertical) 600L34CL (landscape)

3 control thermostatic valve - 4 outlets


£699 Chrome With temperature override Plate size 298mm x 150mm £1095 3/4" Inlets Finishes



600V35CL (vertical) 600L35CL (landscape)

> 3 control thermostatic valve - 5 outlets With temperature override Plate size 298mm x 150mm

diverter



5 outlets

(HP)

£725 Chrome Special Finishes £1120





# 1 outlet

### 32431CL

### Concealed manual mixer

Requires minimum 3 bar pressure, 18 I/m @ 3 bar Plate 220mm x 150mm

Chrome	£184
Special Finishes	£360





HP

### 32470CL

Concealed manual bath/shower mixer

Blending valve with diverter  $2 \times ^1/_2$ " inlets,  $1 \times ^1/_2$ " outlet,  $1 \times ^3/_4$ " outlet Requires minimum 3 bar pressure,  $18 \text{ l/m} \ @ \ 3$  bar Plate  $220 \text{mm} \times 150 \text{mm}$ 

Chrome	£335
Special Finishes	£505

## Cudo



### 32400CU

## Mono basin mixer

Waste not included Height 137mm Projection 115mm Base 45mm

Chrome	£225
Special Finishes	£415



### 32401CU

Tall mono basin mixer Waste not included Height 317mm Projection 170mm Base 45mm Height to spout 260mm

Chrome	£370
Special	£595



Mono basin mixer with pop-up waste Height 137mm Projection 115mm Base 45mm

Chrome	£260
Special Finishes	£455



### 32402CU

2 hole wall basin mixer

Waste not included Projection 210mm Plate 200mm x 110mm Comes with installation manifold

Chrome	£405
Special Finishes	£620



### 32410CU

Mono bidet mixer Waste not included Height 137mm Projection 105mm Base 45mm

Chrome	£260
Special Finishes	£435



## Cudo



### 33301CU

Wall spout Projection 200mm Plate 70mm x 60mm

Chrome	£245
Special Finishes	£319

(HP)

### 33302CU

Waterfall wall bath spout

Projection 138mm Plate 175mm x 70mm

Chrome	£720

(HP)

£935





Wall diverter

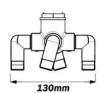
2 x 1/2" inlets, 2 x 1/2" outlets Includes blanking plug for when one inlet only is required. Plate size 98mm x 98mm

(	Н	P	)

£339

£255 Chrome Special Finishes





### 34840CU

Deck diverter

2 x 1/2" inlets, 2 x 1/2" outlets Diverter body requires footprint of 130mm Height 52mm Base 57mm Hole size 25mm

(HP)

Special £305



### 32217CU.R (right hand) 32217CU.L (left hand)

3/4" Wall stop valve Plate size 98mm x 98mm



(LP)



### 34891CU

Pair 3/4" deck bath valves

Height 58mm Base 57mm Hole size 34mm

Chrome	£270
Special Finishes	£425

(LP



## outlet

### 32431CU

Concealed manual mixer Blending valve, two 1/2" inlets Requires minimum 3 bar pressure 18 l/m @ 3 bar Plate size 155mm x 110mm

	HP
Chrome	£219

Special Finishes £396



### 2 outlets

(HP)

### 32470CU

### Concealed manual bath/shower

mixer Blending valve, two 1/2" inlets Requires minimum 3 bar pressure 18 l/m @ 3 bar Plate size 155mm x 110mm

Chrome	£299

Special Finishes £515



### 600033CU

Deck valves & aqua filler Consists of: 033 aqua filler and deck valves (require hole size 34mm)

(LP) £485

### 600T33CU



**Thermostatic deck valves & aqua filler** includes concealed thermostatic blending valve

£630 Chrome

Chrome



## Cudo



## 1

## outlet (LP)

### 600021CU

Thermostatic valve - 1 outlet

With temperature override Plate size 220mm x 150mm 3/4" inlets

Chrome	£433
Special Finishes	£715



2 outlets (HP)

### Thermostatic valve - 2 outlets

600060CU

With temperature override Plate size 220mm x 150mm 3/4" Inlets

diverter







### 600V32CU (vertical) 600L32CU (landscape)

3 control thermostatic valve

- 2 outlets With temperature override Plate size 300mm x 150mm 3/4" inlets

	LP
Chrome	£545

outlets







3 control thermostatic valve - 3 outlets

With temperature override Plate size 300mm x 150mm 3/4" Inlets

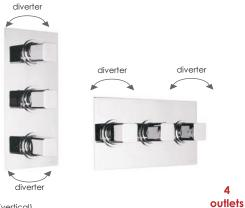


(HP) £605 Chrome

3

outlets

Special £999

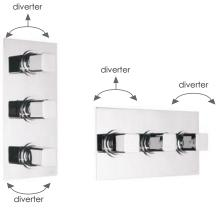


600V34CU (vertical) 600L34CU (landscape)

3 control thermostatic valve - 4 outlets With temperature override

Plate size 300mm x 140mm 3/4" Inlets

	HP
Chrome	£699
Special Finishes	£1095



600V35CU (vertical) 600L35CU (landscape)

3 control thermostatic valve - 5 outlets With temperature override Plate size 300mm x 140mm 3/4" Inlets

5 outlets (HP)

£725 Chrome Special Finishes £1120



# Edwardian



### 31051ED





Mono basin mixer			
Includes pop-	up waste		
Height 76mm	Projection	100mm	Base 60mm

Chrome	£299
Special Finishes	£519



### 31131ED





Includes pop-up waste Height 76mm Projection 112mm Base 71mm

Chrome	£445
Special Finishes	£735



### 32995ED



Pair basin pillar taps Height 112mm Projection 88mm Base 46mm

Chrome	£255
Special Finishes	£445



### 31110ED.U



### 3 hole wall basin mixer

Waste not included Adjustable length spout With installation manifold (80mm x 245mm) Projection min 124mm max 240mm

Chrome	£495
Special	£.720



### 31011ED



Mono bidet mixer	
Includes pop-up waste	
II ' I I 75 D ' I' 100	

MOIIO DIGE	IIIIIVEI			
Includes pop-	up waste			
Height 75mm	Projection	120mm	Base 60mm	

Chrome	£335
Special Finishes	£535



### 31407ED



### 4 hole deck bath/shower mixer

Pull up shower for bath rinsing and hair washing Height 190mm Projection 199mm Base 89mm Manual diverter on spout

Chrome	£795
Special Finishes	£1220





# Edwardian





### 34840ED

MP

# Deck diverter $2 \times 3/4$ " inlets $1 \times 3/4$ " outlet, $1 \times 1/2$ " outlet Diverter body requires footprint of 110mm Height 72mm Base 71mm Hole size 30mm

Chrome	£265
Special Finishes	£355





### 32217ED.R (right hand) 32217ED.L (left hand)



**3/4" wall stop valve** Projection 75mm Base 71mm

Chrome	£184
Special Finishes	£245





Wall bath spout Projection 146mm Base 71mm

Chrome	£121
Special Finishes	£185



### 34890ED



Pair deck b	oath valves
Hole size 38mr	n
Height 75mm	Base 71mm

Chrome	£404
Special Finishes	£560

### 600033ED



**Deck valves & aqua filler** Consists of: 033 aqua filler and deck valves (require hole size 38mm)

Chrome £619

### 600T33ED



**Thermostatic deck valves & aqua filler** includes concealed thermostatic blending valve

Chrome **£764** 



### 31700ED

2 hole deck bath filler Can be wall or deck mounted Height 140mm Projection 187mm Base 60mm 180mm hole centres



(LP)



31719ED

2 hole deck bath/shower mixer

Can be wall or deck mounted Height 270mm Projection 187mm Base 60mm 180mm hole centres

Chrome	£835
Special Finishes	£1360



### 31700EDF

### 2 hole floor standing bath filler

Comes with 3/4" flexi connectors Height to spout 675mm Projection 187mm Base 80mm

Chrome	£995
Special Finishes	£1421



### 31719EDF

2 hole floor standing

bath/shower mixer Comes with 3/4" flexi connectors Height to spout 675mm Projection 187mm Base 80mm

Chrome	£1195
Special Finishes	£1883



# Edwardian





### 700800TD

### TRADITIONAL thermostatic shower column

With 8" fixed head and Traditional flexi kit with standard hose Hole centres 150mm Height 1095mm Projection 370mm

Chrome	£1299
Special	£1975

### 700900TD

## TRADITIONAL thermostatic

bath/shower column
With 8" fixed head, Traditional flexi kit with
standard hose. Hole centres: 150mm
Total Height 1590mm
Spout Projection 162mm

HP
----



£1650



## Edwardian



### 1 outlet (LP)

### 600021ED

### Thermostatic valve - 1 outlet

With temperature override Plate diameter 185mm 3/4" inlets

Chrome	£647
Special	£928



### 2 outlets (HP)

### 600060ED

### Thermostatic valve - 2 outlets

With temperature override Plate diameter 185mm 3/4" Inlets

diverter

Chrome	£709
Special	£990





### 600V32ED (vertical) 600L32ED (landscape)

### 3 control thermostatic valve - 2 outlets

With temperature override Plate size 300mm x 140mm 3/4" inlets

	LP
Chrome	£940
Special Finishes	£1336

Finishes

outlets





### 600V33ED (vertical) 600L33ED (landscape)

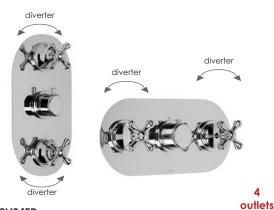
### 3 control thermostatic valve - 3 outlets

With temperature override Plate size 300mm x 140mm

9	
outlet	ŝ
HP	)

£995 Chrome

£1391



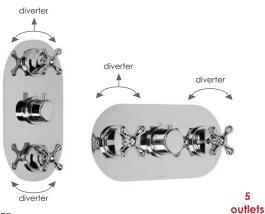
600V34ED (vertical) 600L34ED (landscape)

3 control thermostatic valve - 4 outlets

With temperature override Plate size 300mm x 140mm 3/4" Inlets

Chrome	£1044
Special Finishes	£1440

(HP)



600V35ED (vertical) 600L35ED (landscape)

3 control thermostatic valve - 5 outlets With temperature override Plate size 300mm x 140mm 3/4" Inlets

£1085 Chrome £1479

5

(HP)



## **Emmie**



### 32400EM

Mono basin mixer

Waste not included Height 156mm Projection 120mm Base 46mm

£215 Chrome Special Finishes £399

(MP)



Tall mono basin Waste not included Height 271mm Projection 170mm Base 46mm

£335 Chrome £590

(MP)



### 32400PEM

Mono basin mixer with pop-up waste Height 156mm Projection 120mm Base 46mm

£245 Chrome Special Finishes £455

(MP)



### 32402EM

32401EM

2h wall basin mixer Waste not included Plate size 208mm x 100mm Projection 212mm

Chrome	£495
Special Finishes	£750

(MP)



### 32410EM

Mono bidet mixer Waste not included Height 141mm Projection 107mm Base 46mm

Chrome	£225
Special Finishes	£410

(MP)



### 32217EM.R (right hand) 32217EM.L (left hand)

3/4" wall stop valve Plate diameter 100mm

£210
£315

(LP)



## **Emmie**







### 34842EM

Wall diverter  $2 \times 1/2$ " inlets,  $2 \times 1/2$ " outlets Includes blanking plug for when one inlet only is required. Plate diameter 100mm

Chrome	£250
Special Finishes	£355

(HP)

### 34840EM

**Deck diverter**2 x 1/2" inlets, 2 x 1/2" outlets
Diverter body requires footprint of 130mm
Height 51mm Base 60mm
Hole size 25mm

Chrome	£235
Special Finishes	£303

(HP





### 34890EM

Pair deck bath valves 1/4 turn valves Height 52mm Base 60mm Hole size 34mm





### 600033EM

**Deck valves & aqua filler** Consists of: 033 aqua filler and deck valves (require hole size 34mm)

Chrome	£495

(LP)

### 600T33EM

**Thermostatic deck valves & aqua filler** includes concealed thermostatic blending valve





(HP)

### 32431EM

Concealed manual mixer Blending valve with  $2 \times \frac{1}{2}$ " inlets,  $1 \times \frac{1}{2}$ " outlet Requires minimum 3 bar pressure,  $18 \text{ J/m} \otimes 3$  bar Plate  $163 \text{mm} \times 100 \text{mm}$ 

Chrome	£185
Special Finishes	£455



2 outlets

(HP

### 32470EM

Concealed manual bath/shower mixer Blending valve with diverter  $2 \times 1/2$  "inlets,  $1 \times 1/2$ " outlet,  $1 \times 3/4$ " outlet Requires minimum 3 bar pressure,  $18 \ | 1/m @ 3 \ bar$  Plate  $163 \ mm \times 100 \ mm$ 

Chrome	£330
Special Finishes	£605



## **Emmie**



## 1

## outlet (LP)

### 600021EM

Thermostatic valve - 1 outlet With temperature override Plate size 230mm x 160mm 3/4" inlets

Chrome	£433
Special Finishes	£715





### 600V32EM (vertical) 600L32EM (landscape)

3 control thermostatic valve - 2 outlets

With temperature override Plate size 300mm x 140mm 3/4" inlets

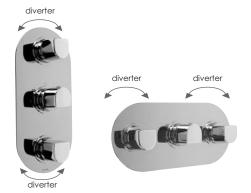
Chrome	£545
Special Finishes	£940

outlets

(LP)

outlets

(HP)



600V34EM (vertical) 600L34EM (landscape)

3 control thermostatic valve
- 4 outlets
With temperature override
Plate size 300mm x 140mm
3/4" Inlets

control thermostatic valve outlets	Chrome	£699
n temperature override		
te size 300mm x 140mm "Inlets	Special Finishes	£1095



### 600060EM

Thermostatic valve - 2 outlets

With temperature override Plate size 230mm x 160mm 3/4" Inlets



2

outlets (HP)

£814





600V33EM (vertical) 600L33EM (landscape)

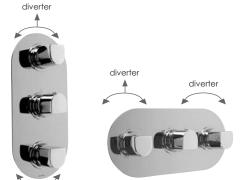
3 control thermostatic valve - 3 outlets

With temperature override Plate size 300mm x 140mm 3/4" Inlets



£999

£605 Chrome



600V35EM (vertical) 600L35EM (landscape)

3 control thermostatic valve - 5 outlets With temperature override Plate size 300mm x 140mm 3/4" Inlets

diverter

5 outlets

(HP)

£725 Chrome £1120



# Hexa



### 31003HC.U



Mono basin mixer		
Includes pop-up waste		
Height 116mm Projection 123mm Base 67mm	n	

Chrome	£335
Special Finishes	£525



▲ 31140HC.U





3 hole deck basin mixer

Waste not included Height 238mm Projection 150mm Base 50mm

Chrome	£510
Special	£725















**3 hole basin mixer low spout** Waste not included Height 85mm Projection 134mm Base 50mm

Chrome	£465
Special Finishes	£685



3 hole wall basin mixer Waste not included With installation manifold (80mm x 245mm) Projection 180mm Base 50mm

Chrome	£499
Special Finishes	£695



Mono basin mixer			
Waste not inclu	uded		
Height 160mm	Projection	121mm	Rase 16mm

Chrome	£445
Special Finishes	£630



Tall Mono basin mixer

Waste not included Height 305mm Projection 161mm Base 46mm

Chrome	£630
Special Finishes	£850

(MP)

32400HM

32401HM



# Hexa



### 31010HC.U

LP

Mono bidet mixer
Includes pop-up waste
Height 90mm Projection 118mm Base 67mm

Chrome	£389
Special Finishes	£580



### 32410HM

(MP

Mono bidet mixer Waste not included Height 160mm Projection 109mm Base 46mm

Chrome	£457
Special Finishes	£650



## 33305HX



**Wall bath spout** Projection 180mm Base 77mm

Chrome	£140
Special Finishes	£225



32217HC.R (right hand) 32217HC.L (left hand) 32217HM.R (right hand)
32217HM.L (left hand)

**3/4" wall stop valve** Projection 72mm Base 55mm

Chrome	£150
Special Finishes	£215





▲ 34890HM



Pair 1/2" deck bath valves Hole size 32mm Height 75mm Base 50mm

Chrome	£289
Special Finishes	£425





600033HM



**Deck valves & aqua filler** Consists of: 033 aqua filler and deck valves (require hole size 32mm)

Chrome £504





**Thermostatic deck valves & aqua filler** includes concealed thermostatic blending valve

Chrome £614





31430HM

(HP)

3 hole deck bath mixer Height 301mm Projection 189mm Base 80mm

Chrome	£580
Special	£825



### 34840HC

MP

Deck diverter
2 x 3/4" inlets
1 x 3/4" outlet, 1 x 1/2" outlet
Diverter body requires footprint of 110mm
Height 72mm Base 55mm
Hole size 30mm

Chrome	£235
Special Finishes	£315



### 1 outlet (LP)

### 600021HX

### Thermostatic valve - 1 outlet

With temperature override Plate diameter 185mm 3/4" inlets

Chrome	£562
Special	£840





### 600060HX

### Thermostatic valve - 2 outlets

With temperature override Plate diameter 185mm 3/4" Inlets

Chrome	£621
Special	£902





### 600V32HX (vertical) 600L32HX (landscape)

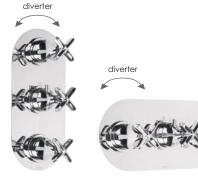
### 3 control thermostatic valve - 2 outlets

With temperature override Plate size 300mm x 140mm 3/4" inlets

Chrome	£803
Special	£1100



Chrome	£803
Special	01100



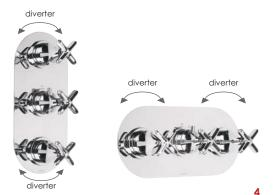
600V33HX (vertical) 600L33HX (landscape)

### 3 control thermostatic valve - 3 outlets

With temperature override Plate size 300mm x 140mm 3/4" Inlets

3		
outlets		
(HP)		

£869 Chrome £1265

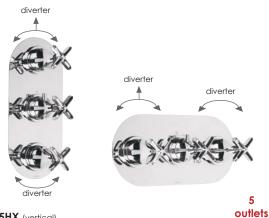


600V34HX (vertical) 600L34HX (landscape)

3 control thermostatic valve - 4 outlets With temperature override Plate size 300mm x 140mm

	HP
Chrome	£923
Special Finishes	£1319

outlets



600V35HX (vertical) 600L35HX (landscape)

3 control thermostatic valve - 5 outlets With temperature override Plate size 300mm x 140mm 3/4" Inlets

Chrome	£930
Special Finishes	£1325

(HP)

3/4" Inlets



### Mini Round







Chrome	£350
Special Finishes	£515



#### Tall mono basin mixer

Waste not included Height 289mm Projection 132mm Base 46mm Height to spout 204mm

Chrome	£235
Special Finishes	£498



2 hole wall basin mixer right side valve without plate

Includes manifold for easy installation Base size 52mm Hole centres 75mm Waste not included

Chrome	£270
Special Finishes	£445



#### 32405MI.U

2 hole wall basin mixer left side valve without plate

Includes manifold for easy installation Base size 52mm Hole centres 75mm Waste not included

Chrome	£270
Special Finishes	£445



### Mini Round



#### 32410MI.U

Mono bidet mixer Waste not included Height 140mm Projection 104mm Base 46mm

Chrome	£175
Special Finishes	£365

(MP)



### 32431MI

#### Concealed manual mixer

Blending valve with 2 x  $^{1}/_{2}$ " inlets, 1 x  $^{1}/_{2}$ " outlet Requires minimum 3 bar pressure, 18 l/m @ 3 bar Plate 80mm x 80mm



outlet

(HP)



#### 2 outlets

(HP)

#### 32470MI

#### Concealed manual bath/shower mixer

Blending valve with diverter  $2 \times 1/2$ " inlets,  $1 \times 1/2$ " outlet,  $1 \times 3/4$ " outlet Requires minimum 3 bar pressure, 18 l/m @ 3 bar Plate  $120 \text{mm} \times 80 \text{mm}$ 

Chrome	£245
Special Finishes	£430



### 34891TH

Pair deck bath valves Hole size 38mm Height 66mm Base 46mm

Chrome	£295
Special Finishes	£479

(LP)



### 600033TH

**Deck valves & aqua filler** Consists of: 033 aqua filler and deck valves (require hole size 38mm)

Chrome £510

#### 600T33TH

**Thermostatic deck valves & aqua filler** includes concealed thermostatic blending valve

Chrome **£655** 



## Quadrado



#### 32400SQ

Mono basin mixer Waste not included Height 172mm Projection 141mm Base 50mm

£375 Chrome Special Finishes £595





Chrome

#### 34840SQ

Deck diverter

2 x 1/2" inlets, 2 x 1/2" outlets
Diverter body requires footprint of 130mm Height 59mm Base 57mm Hole size 25mm

HF	F
----	---

£251

£375



### 101SQ

Deck shower set

Consists of: 2m hose, escutcheon & square handset. Suitable for bath rinsing & hair washing Base 50mm Hole size 28mm

(MP)

£190 Chrome



#### 1966058

Waterfall deck bath spout Height 65mm Projection 178mm Base 50mm x 235mm

(HP)

£699



#### 34891SQ

Pair 3/4" deck bath valves Height 59mm, Base 57mm Hole size 34mm

£290 Chrome £445

(LP)



#### 600033SQ

Deck valves & aqua filler Consists of: 033 aqua filler and deck valves (require hole size 34mm)

£505 Chrome

(LP)

Thermostatic deck valves & aqua filler includes concealed thermostatic blending valve

£650



### Quadrado



### outlet (LP)

#### 600021SQ

#### Thermostatic valve - 1 outlet

With temperature override Plate size 200mm x 150mm 3/4" inlets

Chrome	£529
Special Finishes	£808



diverter

2 outlets (HP

#### 600060SQ

#### Thermostatic valve - 2 outlets

With temperature override Plate size 200mm x 150mm 3/4" Inlets

Chrome	£655
Special Finishes	£935

Finishes





600V32SQ (vertical) 600L32SQ (landscape)

3 control thermostatic valve - 2 outlets

With temperature override Plate size 298mm x 150mm 3/4" inlets

Chrome	£687
Special Finishes	£1084

Finishes



rome	£687	3 contro
		With tem
1 1		Plate size



600V33SQ (vertical) 600L33SQ (landscape)

ol thermostatic valve lets nperature override 298mm x 150mm 3/4" Inlets

£720 Chrome £1116

3

outlets

(HP)



600V34SQ (vertical) 600L34SQ (landscape)

3 control thermostatic valve - 4 outlets With temperature override Plate size 298mm x 150mm 3/4" Inlets





600V35SQ (vertical) 600L35SQ (landscape)

	ermostatic valve	٩
<ul> <li>5 outlets</li> </ul>		
With temperate	ure override	
Plate size 298m	m x 150mm	
3/4" Inlets		

£863 Chrome £1259

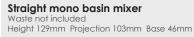
(HP)





#### 32403SE.U





Chrome	£169
Special Finishes	£375



#### 32411SE





Straight extended	mono
basin mixer	
Attacks in a first star of a set	

Waste not included Height 324mm Projection 103mm Base 46mm

Chrome	£266
Special Finishes	£485



#### 31110SE.U



£499

£740

Chrome

3 hole wall basin mixer Waste not included

With installation manifold (80mm x 245mm)
Projection min 100mm max 200mm

Chrome	£299
Special Finishes	£519



#### 32413SE.U





**Straight mono bidet mixer** Waste not included Height 129mm Projection 91mm Base 46mm

Chrome	£225
Special Finishes	£410



STOCK FINISH SPECIAL FINISHES

Base 60mm

3 hole wall bath mixer

Adjustable spout length With installation manifold (115mm x 260mm) Projection min 150mm Max 250mm

625 Chrome





#### 31730SE

2 hole deck bath filler Double lever 1/4 turn valves Height 131mm Projection 142mm Base 46mm 180mm tap hole centres

Chrome	£289
Special Finishes	£520

(LP)



#### 31719SE

2 hole deck bath/shower mixer Double lever 1/4 turn valves

Height 131mm Projection 142mm Base 46mm Includes flexi shower kit

Chrome	£355
Special Finishes	£820



#### 32217SE.R (right hand) 32217SE.L (left hand)

**3/4" wall stop valve** Projection 70mm Base 60mm

Chrome	£155
Special Finishes	£219

(LP)



### 33301TB

33302TB

min 100mm max 225mm

Chrome	£215

£279

1/2" wall spout

Chrome	£168
Special	£225





(HP)

#### 32470SE.U

Concealed manual bath/shower mixer Blending valve with diverter  $2 \times ^1/_2$ " inlets,  $1 \times ^1/_2$ " outlet,  $1 \times ^3/_4$ " outlet Requires minimum 3 bar pressure,  $18 \text{ l/m} \ @ \ 3$  bar Plate 120mm

Chrome	£260
Special Finishes	£425



### outlet

(HP)

#### 32431SE

Concealed manual mixer Blending valve with  $2 \times 1/2$ " inlets,  $1 \times 1/2$ " outlet Requires minimum 3 bar pressure, 18 I/m @ 3 bar Plate 90mm

Chrome	£225
Special Finishes	£375



#### 600033SE

**Deck valves & aqua filler** Consists of: 033 aqua filler and deck valves (require hole size 38mm)

LP

£434 Chrome

#### 600T33SE

Thermostatic deck valves & aqua filler includes concealed thermostatic blending valve



£579 Chrome

(LP)







£345

### 34840SE

Deck diverter
2 x 3/4" inlets
1 x 3/4" outlet, 1 x 1/2" outlet
Diverter body requires footprint of 110mm
Height 66mm Base 46mm Hole size 30mm

£215 Chrome




#### 34890SE

Pair deck bath valves Hole size 38mm Height 66mm Base 46mm

	Р	

Chrome	£219
Special Finishes	£375







£625

Chrome £1004











### outlet (LP)

### 600021SE

Thermostatic valve - 1 outlet

With temperature override Plate diameter 185mm 3/4" inlets

Chrome	£399
Special	£715



#### 2 outlets (HP)

#### 600060SE

#### Thermostatic valve - 2 outlets

With temperature override Plate diameter 185mm 3/4" Inlets

Chrome	£499
Special Finishes	£814





600V32SE (vertical) 600L32SE (landscape)

3 control thermostatic valve - 2 outlets

With temperature override Plate size 300mm x 140mm 3/4" inlets

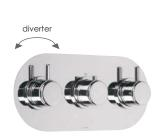
Chrome	£499
Special Finishes	£940

Finishes



Chrome	£499
Con a simil	





600V33SE (vertical) 600L33SE (landscape)

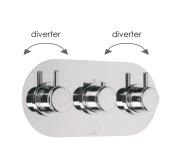
3 control thermostatic valve - 3 outlets

With temperature override Plate size 300mm x 140mm 3/4" Inlets



Chrome	£599
Special Finishes	£999





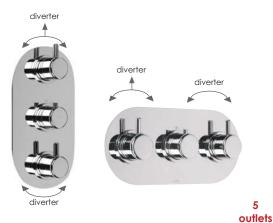
600V34SE (vertical) 600L34SE (landscape)

3 control thermostatic valve - 4 outlets

With temperature override Plate size 300mm x 140mm

	HP
Chrome	£699
Special Finishes	£1095

outlets



600V35SE (vertical) 600L35SE (landscape)

3 control thermostatic valve - 5 outlets

With temperature override Plate size 300mm x 140mm 3/4" Inlets

£725 Chrome £1120

(HP)

86





#### 32404TH.U



**Straight mono basin mixer** Waste not included Height 168mm Projection 115mm Base 46mm

(I	P 5
Chrome	£269
Special Finishes	£478



#### 32401TH.U

Tall mono basin mixer Waste not included Height 307mm Projection 115mm Base 47mm Height to spout 223mm

Chrome	£360
Special Finishes	£663



#### 32402TH.U

2 hole wall basin mixer Waste not included

Comes with installation manifold Adjustable length spout Projection min 80mm max 205mm Plate size 155mm x 90mm

Chrome	£525
Special Finishes	£799



### 3 hole wall basin mixer

Waste not included

Adjustable length spout With installation manifold (80mm x 245mm) Projection min 100mm max 200mm

Chrome	£325
Special Finishes	£525



#### 32411TH.U

88

Straight mono bidet mixer Waste not included Height 147mm Projection 106mm Base 46mm

(	PENANG
Chrome	£369
Special	£645



Technovation 465



#### 32217TH.R (right hand) 32217TH.L (left hand)

3/4" wall stop valve Projection 65mm Base 60mm





#### 33302TB

3/4" wall spou Adjustable length min 150mm max 250mm

Chrome	£215

£279

#### 33301TB

1/2"	wall spot	J
	t <mark>able lengt</mark> h 00mm	
max 2	225mm	

Chrome	£168
Special Finishes	



#### 32431MI

#### Concealed manual mixer

Blending valve with  $2 \, x^{\, 1}/_2$ " inlets,  $1 \, x^{\, 1}/_2$ " outlet Requires minimum 3 bar pressure, 18 I/m @ 3 bar Plate 80mm x 80mm

Chrome	£170
Special Finishes	£290

outlet (HP)



#### 31202TH

#### 3 hole wall bath mixer

Adjustable length spout With installation manifold (115mm x 260mm) Projection min 150mm Max 250mm Base 60mm

Chrome	£520
Special Finishes	£756



#### 2 outlets

(HP)

#### 32470MI

Concealed manual bath/shower mixer

Blending valve with diverter  $2 \times \frac{1}{2}$ " inlets,  $1 \times \frac{1}{2}$ " outlet,  $1 \times \frac{3}{4}$ " outlet Requires minimum 3 bar pressure,  $18 \text{ l/m} \ @ 3 \text{ bar}$  Plate  $120 \text{mm} \times 80 \text{mm}$ 

Chrome	£245
Special Finishes	£430





MP

#### 34840TH

Deck diverter 2 x 3/4" inlets 1 x 3/4" outlet, 1 x 1/2" outlet Diverter body requires footprint of 110mm Height 66mm Base 46mm Hole size 30mm

Chrome	£238
Special Finishes	£340





#### 34891TH

Pair deck bath valves Hole size 38mm Height 66mm Base 46mm

£295 Chrome £479

(IP)



#### 600033TH

**Deck valves & aqua filler** Consists of: 033 aqua filler and deck valves (require hole size 38mm)

£510 Chrome

(LP)

#### 600T33TH



**Thermostatic deck valves & aqua filler** includes concealed thermostatic blending valve

£655 Chrome





#### 32421TH

Single leg floor bath filler Requires minimum 3 bar pressure Height to spout 967mm Projection 250mm £1135

Chrome £1135

Special £1590

#### 32422TH

Single leg floor bath/shower mixer

Requires minimum 3 bar pressure Height to spout 966mm Projection 250mm HP

Chrome £1230

Special £1965



#### 31730STH

Straight 2 hole deck bath filler

Double lever 1/4 turn valves Height 156mm Projection 116mm Base 46mm 180mm tap hole centres

Chrome	£490
Special Finishes	£790

(LP)



#### 004STH

Straight 2 hole deck bath/shower mixer

Double lever 1/4 turn valves Height 156mm Projection 116mm Base 46mm 180mm tap hole centres. Includes flexi kit

Chrome	£565
Special Finishes	£1155



















# 2 control landscape thermostatic shower system With temperature override Plate Size 300mm x 140mm 3/4" inlets

600S38TH

£635 Chrome £1222

2 outlets

(HP)





### outlet (LP)

#### 600021TH

3/4" inlets

Thermostatic valve - 1 outlet With temperature override Plate size 185mm x 140mm

Chrome	£399
Special	£715



2

#### outlets (HP)

### 400060TH

Thermostatic valve - 2 outlets

With temperature override Plate size 185mm x 140mm 3/4" Inlets

Chrome	£499

£814



600V32TH (vertical)

- 2 outlets

600L32TH (landscape)

With temperature override Plate Size 300mm x 140mm 3/4" inlets

3 control thermostatic valve





outlets

(LP

Chrome	£499
Special Finishes	£940

outlets

(HP)

£699

£1095

Finishes





600V33TH (vertical) 600L33TH (landscape)

Plate size 300mm x 140mm 3/4" Inlets

3 control thermostatic valve - 3 outlets With temperature override

diverter

Chrome	£599

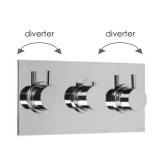
3

outlets

(HP)

Special £999

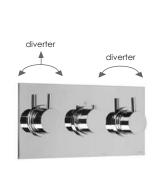




600V34TH(vertical) 600L34TH (landscape)

3 control thermostatic valve Chrome - 4 outlets With temperature override Plate size 300mm x 140mm





600V35TH(vertical) 600L35TH (landscape)

3 control thermostatic valve - 5 outlets With temperature override Plate size 300mm x 140mm

outlets (HP)

£725 Chrome £1120



See pages 232-235 for technical details



#### 31110M3.U



3 hole wall basin mixer Waste not included With installation manifold (100mm x 245mm) Projection 205mm

Chrome	£470
Special Finishes	£675



#### 31140M3.U



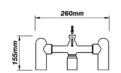


3 hole deck	c basin mixer		
Waste not inclu	uded		
Fixed spout			
Height 224mm	Projection 141mm	Race	50m

£445 Chrome Special Finishes £680







21	202	AA2
ΟI	ZUZ	พเจ



3 hole wall bat	h mixer
With installation ma	inifold (155mm x 260mm)
Projection 165mm	

Chrome	£590
Special Finishes	£805



#### 31430M3.U



3 hole deck bath mixer Fixed spout Height 255mm Projection 188mm Base 60mm

Chrome	£515
Special Finishes	£745

98





#### 32217M3.R (right hand) 32217M3.L (left hand)

**3/4" wall stop valve** Projection 38mm Base 60mm

Chrome	£220
Special Finishes	£339

(LP)



#### 33301M3

**3/4" wall spout** Projection 165mm

(LP)







#### 34840M3

Deck diverter 2 x 3/4" inlets 1 x 3/4" outlet, 1 x 1/2" outlet Diverter body requires footprint of 110mm Height 40mm Base 60mm Hole size 30mm

Chrome	£288
Special Finishes	£395





Pair deck bath valves Hole size 38mm Height 40mm Base 60mm

Chrome	£300
Special Finishes	£525

(LP)

£660

Chrome



### (LP 600033M3 Deck valves & aqua filler Consists of: 033 aqua filler and deck valves (require hole size 38mm) £515 Chrome 600T33M3 Thermostatic deck valves & aqua filler includes concealed thermostatic blending valve

100





Single leg floor standing bath/shower mixer Height to spout 1046mm Projection 188mm Requires minimum 3 bar pressure

HP

£1600 Chrome

£2285





### 1

### outlet (LP)

#### 600021M3

Thermostatic valve - 1 outlet

With temperature override Plate size 185mm x 140mm 3/4" inlets

Chrome	£529
Special	£808



2 outlets (HP)

#### 600060M3

Thermostatic valve - 2 outlets

With temperature override Plate size 185mm x 140mm

Chrome	£643
Special Finishes	£924





600V32M3 (vertical) 600L32M3 (landscape)

3 control thermostatic valve -2 outlets

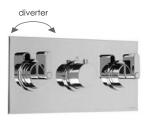
With temperature override Plate size 300mm x 140mm 3/4" inlets

	į
2	
outlets	
LP	

Chrome	£645
Special	21040



diverter



600V33M3 (vertical) 600L33M3 (landscape)

3 control thermostatic valve - 3 outlets

With temperature override Plate size 300mm x 140mm 3/4" Inlets



£714 Chrome £1111





600V34M3 (vertical) 600L34M3 (landscape)

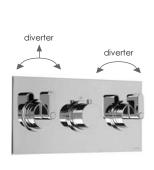
3 control thermostatic valve - 4 outlets With temperature override Plate size 300mm x 140mm

Chrome	£770
Special	£1166

outlets

(HP)





600V35M3 (vertical) 600L35M3 (landscape)

3/4" Inlets

3 control thermostatic valve - 5 outlets With temperature override Plate size 300mm x 140mm

£809 Chrome £1205

outlets

(HP)

3/4" Inlets



See pages 232-235 for technical details

### Texa



Mono basin mixer

31003TX.U

Waste not included Swivel Spout Height 294mm Projection 155mm Base 57mm

Chrome	£395
Special Finishes	£635



#### 31130TX.U

3 hole deck basin mixer Waste not included Height 271mm Projection 144mm Base 57mm

Chrome	£599
Special Finishes	£955

(MP





#### 31111TX

3 hole wall basin mixer (short spout) Waste not included With installation manifold (245mm x 80mm) Projection 150mm Base 57mm

Chrome	£583
Special Finishes	£905





#### 31010TX.U

Mono bidet mixer Waste not included Height 120mm Projection 106mm Base 57mm

Chrome	£425
Special Finishes	£685

(MP)



#### 31430TX

**3 hole deck bath mixer** Spout Height 314mm Projection 198mm Base 57mm

Chrome	£605
Special Finishes	£995

MP



### Texa



#### 31202TX

3 hole wall bath mixer With installation manifold (80mm x 245mm) Projection 175mm Base 57mm

Chrome	£594
Special Finishes	£920



#### 33301TX

1/2" wall spout Projection 175mm Base 57mm

Chrome	£167
Special Finishes	£229

Finishes

(MP)





**3/4" wall stop valve**Base 57mm
Projection 56mm



Chrome	£207
--------	------

Special Finishes £280



#### 34840TX

Deck diverter

2 x 3/4" inlets 1 x 3/4" outlet, 1 x 1/2" outlet Diverter body requires footprint of 110mm Height 56mm Base 57mm Hole size 35mm





£223 Chrome

Special £320



#### 34890TX

Pair deck bath valves 1/4 turn valves Height 56mm Base 57mm Hole size 35mm

Chrome	£303
Special Finishes	£499

(LP)



#### 600033TX

Deck valves & aqua filler Consists of: 033 aqua filler and deck valves (require hole size 35mm)

£518 Chrome

(LP)

#### 600T33TX



Thermostatic deck valves & aqua filler includes concealed thermostatic blending valve

£663 Chrome



## Texa



#### 1 outlet (LP)

diverter

diverter

#### 2 outlets (HP)

£924

#### 600021TX

#### Thermostatic valve - 1 outlet

With temperature override Plate size 210mm x 140mm 3/4" inlets

Chrome	£529
Special Finishes	£808

#### **400060TX**

Thermostatic valve - 2 outlets

With temperature override Plate size 210mm x 140mm 3/4" Inlets

diverter

Chrome	£643
Special	0004









## outlets

## 3 control thermostatic valve

- 2 outlets With temperature override Plate size 300mm x 140mm 3/4" inlets

600V32TX (vertical)

600L32TX (landscape)

Chrome	£645
Special	

Finishes



£645	3 control thermostat - 3 outlets
£1040	With temperature override Plate size 300mm x 140mm 3/4" Inlets





£1111

## tic valve

diverter

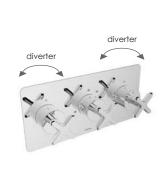
600V33TX (vertical)

600L33TX (landscape)

Chrome	£715



3 control thermostatic valve



600V34TX (vertical) 600L34TX (landscape)

- 4 outlets

3/4" Inlets

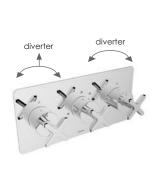
	HP
Chrome	£770
Special Finishes	£1166

outlets

diverter 600V35TX (vertical) 600L35TX (landscape)

## 3 control thermostatic valve - 5 outlets

With temperature override Plate size 300mm x 140mm









With temperature override Plate size 300mm x 140mm





#### 32403T2.U

Mono basin mixer Waste not included Height 122mm Projection 106mm Base 46mm



£395

# Chrome

Special Finishes



#### 32401T2.U

Tall mono basin mixer Waste not included Height 277mm Projection 156mm Base 46mm

Chrome	£305
Special Finishes	£570



#### 32402T2.U

2 hole wall basin mixer Waste not included Plate size 150mm x 75mm Projection 165mm

Chrome	£245
Special Finishes	£570



#### 32410T2.U

Mono bidet mixer Waste not included Height 94mm Projection 116mm Base 46mm

Chrome	£191
Special Finishes	£405

(MP)

2

outlets (HP)





(HP)

#### 32431T2

Concealed manual mixer Blending valve with  $2 \times \frac{1}{2}$ " inlets,  $1 \times \frac{1}{2}$ " outlet Requires minimum 3 bar pressure, 18 l/m @ 3 bar Plate size 120mm x 80mm

Chrome	£135
Special Finishes	£425



Concealed manual bath/shower mixer Blending valve with diverter  $2 \times ^1/_2$ " inlets,  $1 \times ^1/_2$ " outlet,  $1 \times ^3/_4$ " outlet Requires minimum 3 bar pressure,  $18 \text{ l/m} \ @ 3$  bar Plate size  $132\text{mm} \times 80\text{mm}$ 

£199 Chrome £545

32470T2





#### 32217T2.R (right hand) 32217T2.L (left hand)

**3/4" wall stop valve** Plate diameter 52mm



(LP)



#### 32480T2.U

Base 52mm

4 hole deck bath mixer Requires minimum 3 bar pressure Spout Height 135mm Projection 242mm Shower handset height 248mm

Chrome	£840
Special Finishes	£1400





#### 34840T2

Deck diverter 2 x 3/4" inlets 1 x 3/4" outlet, 1 x 1/2" outlet Diverter body requires footprint of 110mm Height 62mm Base 52mm Hole size 35mm



(MP)

Chrome	£199
Special Finishes	£275





#### 34891T2

Pair deck bath valves 1/4 turn valves Height 62mm Base 52mm Hole size 35mm

Chrome	£249
Special Finishes	£435

(LP)



2 control landscape thermostatic shower system

With temperature override Plate Size 340mm x 140mm 3/4" inlets

Chrome	£632
Special Finishes	£1222



#### 600033T2

Deck valves & aqua filler Consists of: 033 aqua filler and deck valves (require hole size 35mm)

£464 Chrome

(LP)

#### 600T33T2



Thermostatic deck valves & aqua filler includes concealed thermostatic blending valve

£609 Chrome

600S38T2





#### 1 outlet

# (LP)

#### 600021T2

Thermostatic valve - 1 outlet

£399 Chrome With temperature override Plate size 240mm x 140mm 3/4" inlets Special Finishes £715



#### 2 outlets

## (HP)

#### Thermostatic valve - 2 outlets

600060T2

With temperature override Plate size 240mm x 140mm 3/4" Inlets

Chrome	£499
Special Finishes	£814





600V32T2 (vertical) 600L32T2 (landscape)

3 control thermostatic valve - 2 outlets

With temperature override Plate size 340mm x 140mm 3/4" inlets



Chrome <b>£499</b>
--------------------

Special Finishes £940





600V33T2 (vertical) 600L33T2 (landscape)

3 control thermostatic valve - 3 outlets

With temperature override Plate size 340mm x 140mm 3/4" Inlets

outlets



Chrome	£599
Special Finishes	£999

Finishes





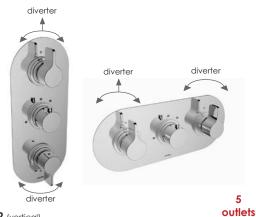
600V34T2 (vertical) 600L34T2 (landscape)

3 control thermostatic valve - 4 outlets

With temperature override Plate size 340mm x 140mm

	HP
Chrome	£770
Special	£1166

outlets



600V35T2 (vertical) 600L35T2 (landscape)

3 control thermostatic valve - 5 outlets With temperature override Plate size 340mm x 140mm 3/4" Inlets

(HP) £809

£1205

Chrome



# TH400









# TH400









3 hole deck bath mixer

Height 159mm Projection 205mm Base 60mm

Chrome	£659
Special Finishes	£950









Deck diverter

Hole size 35mm





Chrome	£233
Special Finishes	£340







Pair deck bath valves 1/4 turn valves Height 43mm Base 50mm Hole size 35mm

Chrome	£318
Special	£525



600033T4K

(LP)

**Deck valves & aqua filler (cross)** Consists of: 033 aqua filler and deck valves (require hole size 35mm)

 $2 \times 3/4$ " inlets,  $1 \times 3/4$ " outlet,  $1 \times 1/2$ " outlet Diverter body requires footprint of 110mm Height 43mm Base 50mm

£533 Chrome



Deck valves & aqua filler (lever) Consists of: 033 aqua filler and deck valves (require hole size 35mm)

£533 Chrome

(LP)

600T33T4K



118

Thermostatic deck valves & aqua filler includes concealed thermostatic blending valve

£678 Chrome

#### 600T33T4



600033T4

Thermostatic deck valves & aqua filler includes concealed thermostatic blending valve

£678 Chrome



## TH400




















1/2" bath wall spout Projection 184mm Base 60mm

Chrome	£190
Special Finishes	£315











outlets (HP)

Concealed thermo	static mixe
No stop valve	
Plate diameter 165mm	Projection 84m

(LP)


outlets

£193 Chrome Comes with blanking plug 3/4" inlet £309

Wall diverter with stop

1 x 1/2" inlet, 2 x 1/2" outlets Base 50mm Projection 43mm

600020T4





#### 32400VV

Mono basin mixer Waste not included Height 130mm Projection 105mm Base 50mm





#### 32401VV

**Tall mono basin mixer** Waste not included Height 255mm Projection 170mm Base 50mm

Chrome	£235
Special Finishes	£460



#### 32410VV

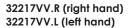
Mono bidet mixer

Waste not included Height 130mm Projection 100mm Base 50mm

Chrome	£149
Special Finishes	£335

(MP





**3/4" wall stop valve** Plate diameter 100mm

Chrome	£192
Special Finishes	£295



#### 34842VV

Wall Diverter 2 x 1/2" inlets, 2 x 1/2" outlets Includes blanking plug for when one inlet only is required. Plate diameter 100mm

Chrome	£240
Special Finishes	£340

(HP)







#### 34840VV

#### Deck diverter

2 x 1/2" inlets, 2 x 1/2" outlets Diverter body requires footprint of 130mm Height 52mm Base 60mm Hole size 25mm

(	HP.	)

Chrome	£219
Special Finishes	£260

#### 31700VV

Thermostatic bath/shower mixer

With temperature override Projection 183mm 150mm hole centres +/- 5

Chrome	£310
Special Finishes	£560

(HP)





## 32431VV

#### Concealed manual mixer

Blending valve with 2 x 1/2" inlets, 1 Requires minimum 3 bar pressure, 18 l/m @ 3 bar inlets, 1 x 1/2" outlet Plate diameter 117mm



Chrome	£127
Special Finishes	£335



#### 2 outlets

(HP)

#### 32470VV

#### Concealed manual bath/shower mixer

Blending valve with diverter  $2 \times ^1/_2$ " inlets,  $1 \times ^1/_2$ " outlet,  $1 \times ^3/_4$ " outlet Requires minimum 3 bar pressure, 18 I/m @ 3 bar Plate diameter 170mm

	$\overline{}$
Chrome	£236
Special Finishes	£470





#### 34890VV

Hole size 34mm

Pair deck bath valves 1/4 turn valves Height 52mm Base 60mm

£263 Chrome £435

(LP)



#### 600033VV

Deck valves & aqua filler Consists of: 033 aqua filler and deck valves (require hole size 34mm)

£478 Chrome

(IP)

#### 600T33VV



Thermostatic deck valves & aqua filler includes concealed thermostatic blending valve

£623 Chrome





## 1 (LP)

#### outlet

#### 600021VV

#### Thermostatic valve - 1 outlet

With temperature override Plate size 230mm x 160mm 3/4" inlets

Chrome	£399
Special Finishes	£715



#### 2 outlets (HP)

#### Thermostatic valve - 2 outlets

600060VV

With temperature override Plate size 230mm x 160mm 3/4" Inlets

Chrome	£499
Special Finishes	£814





#### 600V32VV (vertical) 600L32VV (landscape)

## 3 control thermostatic valve

- 2 outlets

With temperature override Plate size 300mm x 140mm 3/4" inlets



Chrome	£499
Special	£940

Finishes



diverter



#### 600V33VV (vertical) 600L33VV (landscape)

3 control thermostatic valve - 3 outlets

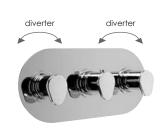
With temperature override Plate size 300mm x 140mm 3/4" Inlets

3	
outlet	S
(HP	)

£599 Chrome

Special £999





600V34VV (vertical) 600L34VV (landscape)

3 control thermostatic valve - 4 outlets

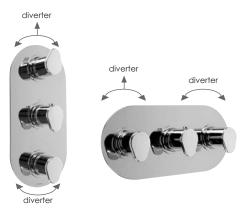
With temperature override Plate size 300mm x 140mm 3/4" Inlets

	(HP)	
Chrome	£699	
Special Finishes	£1095	

Finishes

4

outlets



600V35VV (vertical) 600L35VV (landscape)

3 control thermostatic valve - 5 outlets

With temperature override Plate size 300mm x 140mm 3/4" Inlets



5

£725 Chrome £1120



## Slim showers





60NV21TH (vertical) 60NL21TH (landscape)

outlet (MP)

Thermostatic valve	
- 1 outlet	
With temperature overrice	4

Plate size 270mm x 70mm 2 x1/2" inlets, 1x1/2" outlet

Chrome	£479
Special Finishes	£760





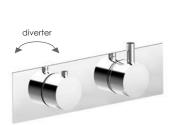
60NV21CL (vertical) 60NL21CL (landscape) outlet (MP)

Th	ı	ermostatic	valve
- 1	1	outlet	

With temperature override Plate size 270mm x 70mm 1x1/2" Inlet, 1x1/2" outlet

Chrome	£479
Special Finishes	£760





60NV60TH (vertical) 60NL60TH (landscape) (HP)

outlets

£999

Finishes

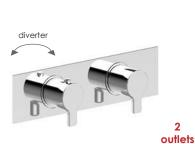
_		
outlets		
(110)		

#### Thermostatic valve - 2 outlets

With temperature override Plate size 270mm x 70mm 2x1/2" inlets, 2x1/2" outlets

Chrome	£517
Special Finishes	£799





60NV60CL (vertical) 60NL60CL (landscape)

(HP

#### Thermostatic valve - 2 outlets

With temperature override Plate size 270mm x 70mm 2x1/2" Inlets, 2x1/2" outlets

Chrome	£517
Special Finishes	£799

Finishes





60NV32TH (vertical) 60NL32TH (landscape)

(MP) 3 control thermostatic valve £635 Chrome - 2 outlets With temperature override Plate size 370mm x 70mm 2x1/2" inlets, 2x1/2" outlets





60NV32CL (vertical) 60NL32CL (landscape)

3 control thermostatic valve - 2 outlets With temperature override Plate size 370mm x 70mm 2x1/2" inlets, 2x1/2" outlets

£635 Chrome £999

(MP)















Flexi slider bar kits








Flexi slider bar kits







Flexi slider bar kits







Flexi slider bar kits 137

# Flexi wall outlet kits





Flexi wall outlet kits

# Slider bars



#### 34501TH

<b>Technovation 600mm</b> solid brass	Chrome £155	
	Special Finishes	£359

#### 34500TH

Technovation 900mm	
solid brass	





#### 3450184.A

Slim 820mm	Chrome	£80
	Special Finishes	£306



3450170

Edwardian 600mm solid brass	Chrome
	Special Finishes

1	Chrome	£198
	Special Finishes	£377



34501SM

Smooth 675mm	Chrome	£80
	Special Finishes	£306



Slim Flat 900mm

Chrome **£207** 



#### 34501ADJ

Adjustable 800mm with adjustable brackets (min 480mm to max 720mm centre to centre)

Chrome £185






## Flexi shower handsets






Flexi shower handsets

## Flexi shower handsets





Flexi shower handsets

## Outlet & bracket combined



### 32221TB

**Douche** combined wall outlet, park bracket & stop valve - enforced shut-off for handset

ı	Chrome	£123
ı	Special Finishes	£177



### 1966047

Round	combined	wall	outlet
& park br	acket		

Chrome	£50
Special Finishes	£113



### 1966046

Quadra	combined wall outlet
& park bra	cket

Chrome	£72
Special Finishes	£132



### 1966059

Soft square	combined wa
outlet & park b	racket

Chrome	£77
Special Finishes	£135



### 34523M3

M3 combined wall outlet & park bracket

Chrome	£88
Special Finishes	£153



### 096

Standard 2m hose 2m double interlocking hose	Chrome	£24
ZIII GOODIE II II EIIOCKII IG 1103E	Special Finishes	£142

### 095

Standard 1.5m hose 1.5m double interlocking hose	Chrome	£36
1.311 double illellocking hose	Special Finishes	£203



### 048\$

<b>Deluxe non-tangle</b> 1.5m non-tangle			
	Chrome	£3	31



### 048-BLK

O-TO DEIX		
<b>Deluxe non-tangle</b> 1.5m non-tangle		
	Matt Black	£31



## Park brackets



### 093TH

<b>Technovation</b> Park bracket	Chrome	£40
	Special Finishes	£99



### 3450622

Quadra Park bracket Plated ABS	Chrome	£11
Tidlod Abs	Special Finishes	£62



073		
<b>Style adjustable</b> Park bracket	Chrome	£27
	Special Finishes	£82



3430021		
<b>Quadra adjustable</b> Park bracket Plated ABS	Chrome £36	
	Special Finishes	£99



### 3450220

<b>Technovation</b> wall outlet	Chrome	£43
	Special Finishes	£97



### 088SSQ

<b>Square</b> wall outlet	Chrom	e £56
	Specio Finishe	



Style wall outlet	Chrome	£26
	Special Finishes	£67




# Shower arms



### 046E

450mm fixed wall arr	1
Includes wall escutcheon	
& optional male/female	
wall fitting	

Chrome	£125
Special Finishes	£194



### 046RE

450mm	reinforced	fixed	wall	arm
Includes v	vall escutcheo	n		

Chrome	£145
Special Finishes	£205



### 046

300mm fixed wall arr
Includes wall escutcheon
& optional male/female
wall fitting

Chrome	£86
Special Finishes	£152



### 0013

340mm curved fixed wall arm	
Includes wall escutcheon	

Chrome	£155
Special Finishes	£213



### 0011

300mm square fixed wall arm
Includes wall escutcheon
23mm drop


Chrome	£105
Special Finishes	£156



### 0012

450mm square fixed wall arm
Includes wall escutcheon
23mm drop

Chrome	£115
Special Finishes	£188



### 184

350mm square fixed wall arm Includes wall escutcheon	Chrome	£109
	Special Finishes	£189



118mm compact wall arm Includes wall escutcheon

Chrome	£44
Special Finishes	£80



200mm Square ceiling arm Includes escutcheon

£109
£189



### 0478

100mm ceiling arm
Includes escutcheon
& optional male/female
ceiling fitting

Chrome	£47
Special Finishes	£80

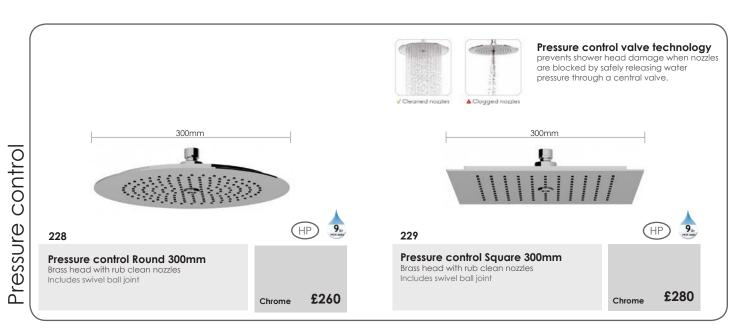


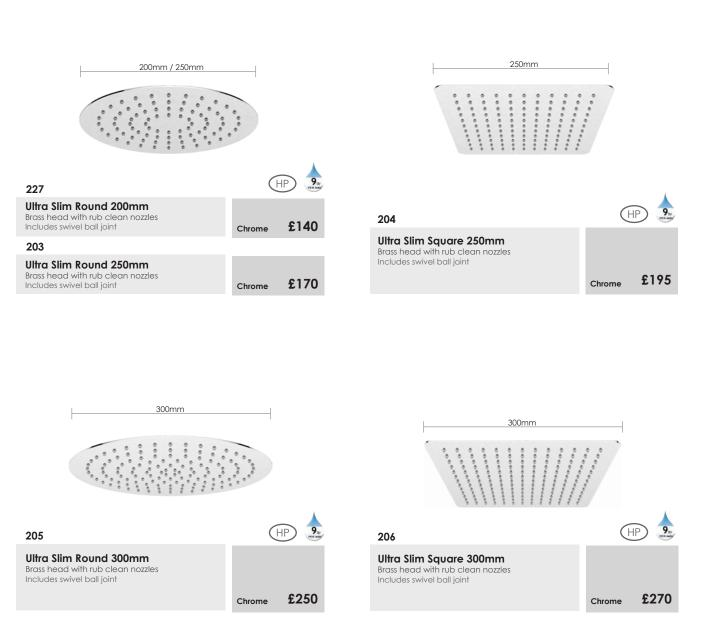
300mm ceiling	arn
Includes escutcheor	1
& optional male/fem	nale
ceiling fitting	

Chrome	£97
Special Finishes	£152

## Fixed shower heads

\*\* for wall & ceiling arms see page 150/151



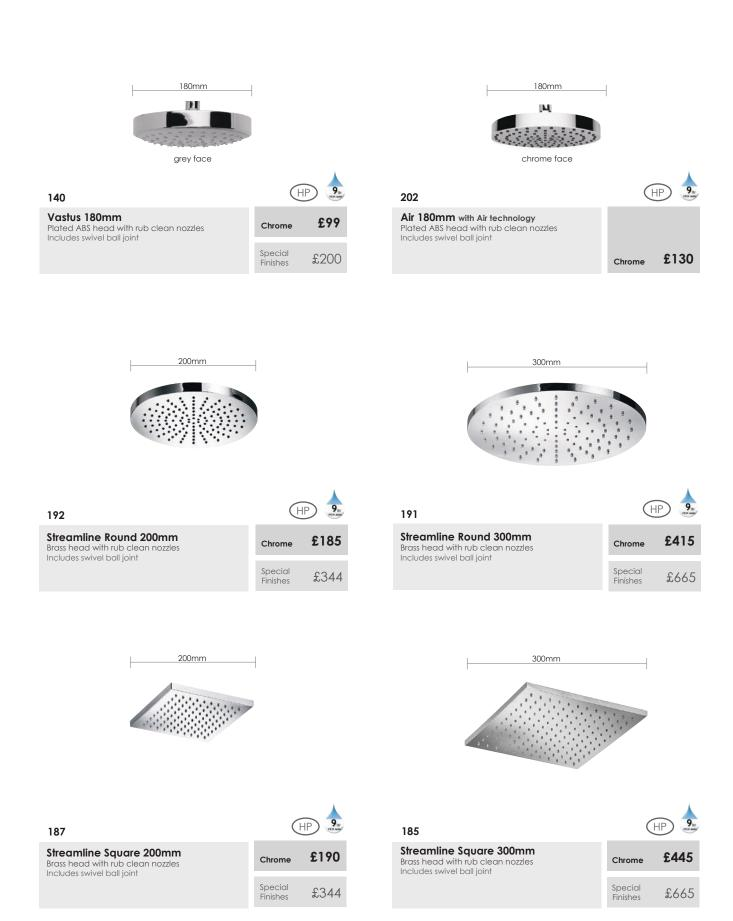


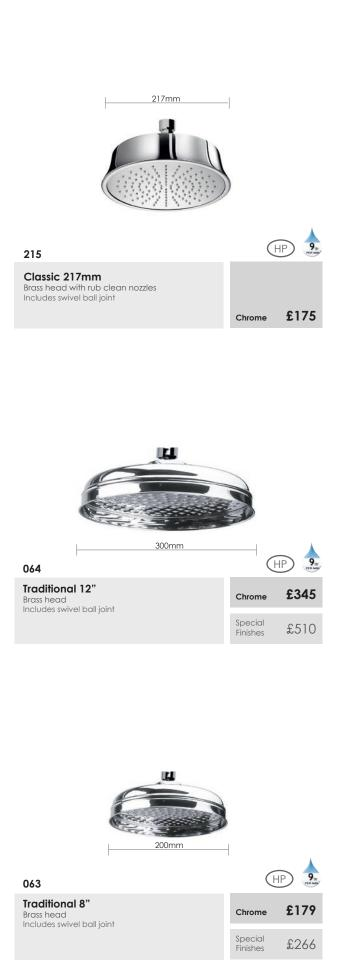


Fixed shower heads

## Fixed shower heads

\*\* for wall & ceiling arms see page xxx/xxx

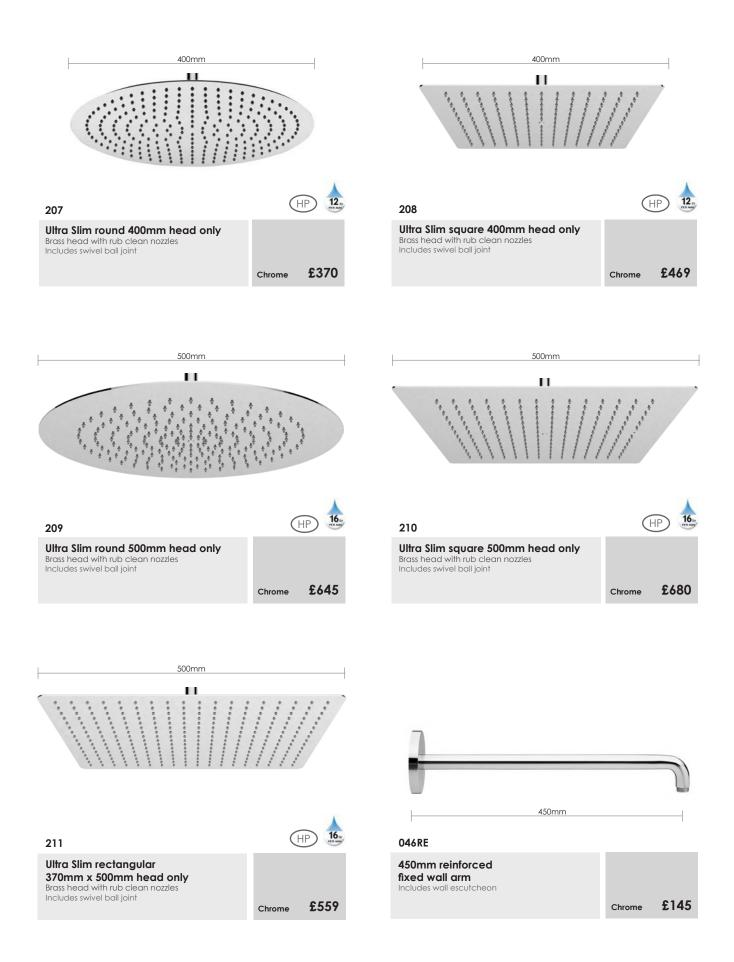




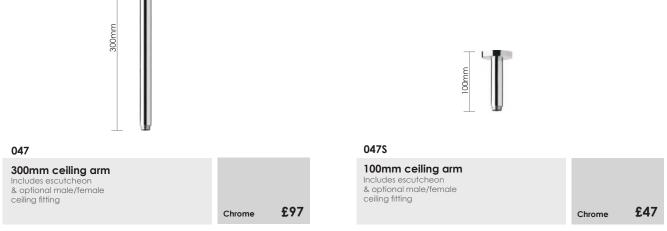


Fixed shower heads


# Specialist drench head & arms







## Multi-function head & arms









Multi-function head & arms

## Chromotherapy heads











Chromotherapy heads





(4-6 week delivery)

### 1966064

### Chromotherapy square 500mm triple flow head

Comes with mounting frame Requires minimum 3 bar pressure Rain @ 12.9 l/m, Waterfall @ 17.1 l/m Spray mist @ 8.2 l/m Requires shower valve with 3 outlets Polished £3955



### 1966065

## Chromotherapy rectangular 380mmx700mm dual flow head

Requires minimum 3 bar pressure Comes with mounting frame Rain @ 13.7 l/m Waterfall @ 27.5 l/m Requires shower valve with 2 outlets





### 1966074

## Chromotherapy Side lit 500mm triple flow head

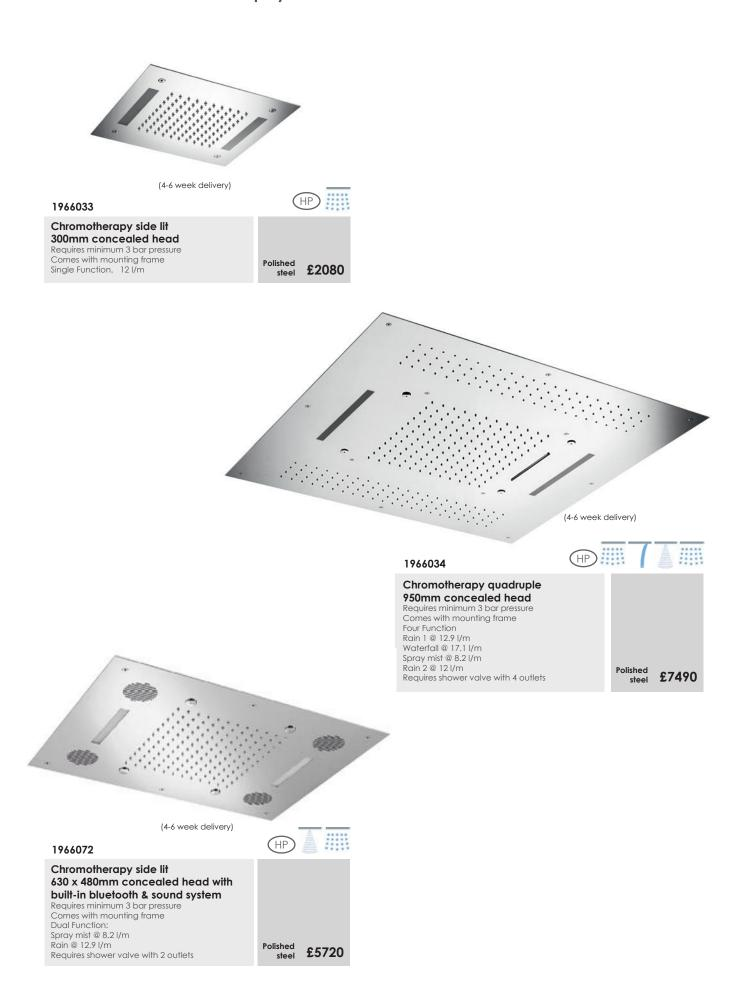
Requires minimum 3 bar pressure Comes with mounting frame Rain @ 12.5 l/m Spiral @ 7 l/m Cascading Rainfall (3 positions) @ 16.9 l/m Requires shower valve with 3 outlets






Chromotherapy heads

# Chromotherapy heads





## Concealed shower heads



### 1966037



#### Square 300mm x 300mm Requires minimum 3 bar pressure

Comes with mounting frame Single function

Polished steel	£759	
Special Finishes	£880	




### 1966038

Round 280mm



Requires minimum 3 bar pressure Comes with mounting frame Single function

Special	COFO
Finishes	まとろろ



### 1966036



Square 500mm x 500mm Requires minimum 3 bar pressure Comes with mounting frame Single function

Polished steel	£1270	
Special Finishes	£1475	

### 1966044

### Square 380mm x 380mm

Requires minimum 3 bar pressure Comes with mounting frame Single function

Polished steel	£988	
Special Finishes	£1146	



### 1966050





£1270

### Round 500mm

Requires minimum 3 bar pressure Comes with mounting frame Single function

Special	£1475

### 1966051

### Round 380mm

Requires minimum 3 bar pressure Comes with mounting frame Single function

Polished steel	£988	
Special Finishes	£1146	



### 1966053



### Rectangular 500mm x 900mm Requires minimum 3 bar pressure Comes with mounting frame

Single function 15 l/m each side

Polished steel	£3215
Special Finishes	£3729

### 1966052

### Rectangular 380mm x 700mm


Requires minimum 3 bar pressure Comes with mounting frame Single function 15 l/m each side

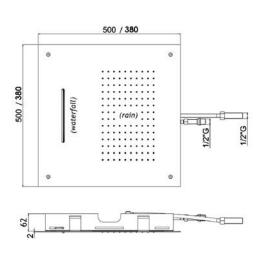
Polished steel	£2985
Special Finishes	£3463



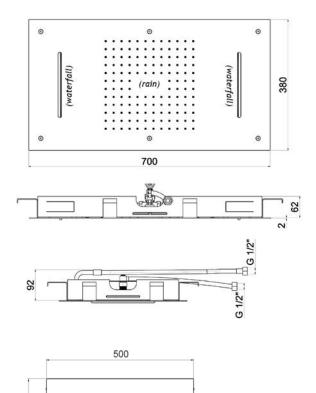
Concealed shower heads


## Concealed shower heads

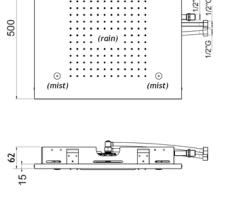












(waterfall)

0

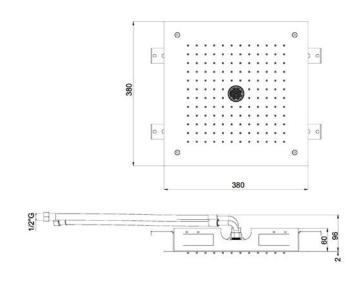
(mist)



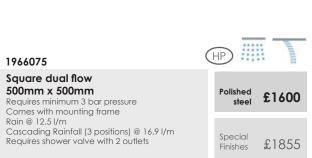
Concealed shower heads

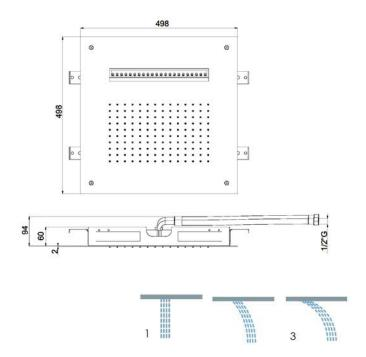
## Concealed shower heads














Concealed shower heads

## Fixed wall shower heads













Fixed wall shower heads

# Exposed thermostatic valves



### 31600THL

(LP)

Exposed thermostatic shower valve	Chrome	£289
With temperature override Projection 105mm 150mm hole centres +/- 5	Special Finishes	£548

### 31600THLQF

Exposed thermostatic valve including quick fit brackets	Chrome	£317
	Special Finishes	£576



### 1961009.U

(HP)

£169

**Exposed thermostatic bar** shower valve Flexi shower kit not included 150mm hole centres +/-5

Special Finishes £488

Chrome



Consists of: Low Pressure Exposed Shower Valve Fresco ABS Handset Slim ABS Slider Bar Standard Hose

£443 Chrome

### 650080EQF

Fresco exposed kit including quick fit brackets £471 Chrome



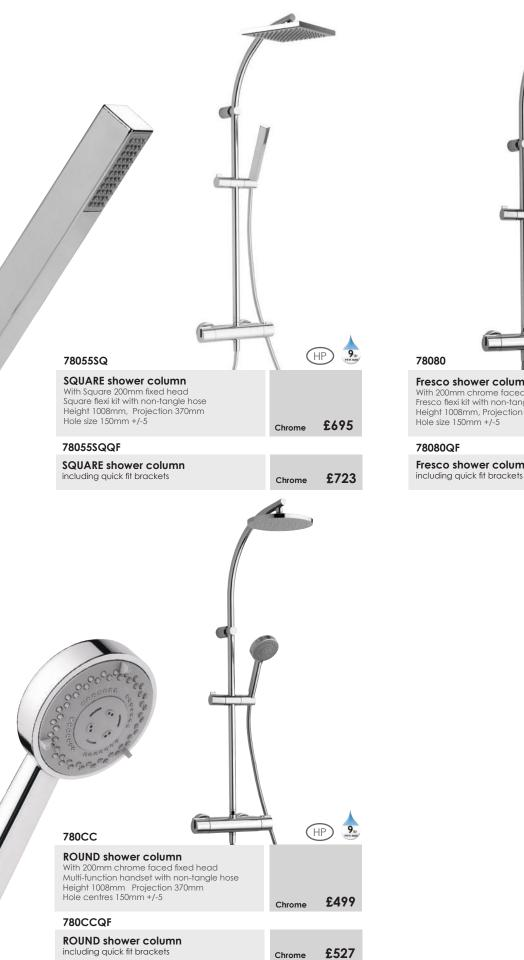
### **Exposed thermostatic flexi** shower kit

Consists of: Exposed thermostatic shower valve, Tensor 95 handset with non-tangle hose and Slim Slider Bar.

£327 Chrome



## Thermostatic shower columns







Thermostatic shower columns

## Thermostatic shower columns





### 700800TD

## TRADITIONAL thermostatic shower column

With 8" fixed head and Traditional flexi kit with standard hose Hole centres 150mm Height 1095mm Projection 370mm HP 2

Chrome	£1299
Special Finishes	£1975

### 700900TD

## TRADITIONAL thermostatic bath/shower column

With 8" fixed head, Traditional flexi kit with standard hose. Hole centres: 150mm Total Height 1590mm Spout Projection 162mm





£1650

Special £2285

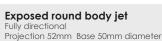


Thermostatic shower columns 179

# Body jets



### 1966035



Chrome	£49
Special Finishes	£115

(HP)



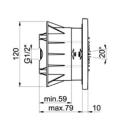
#### 1966049

**Exposed square body jet**Fully directional
Projection 52mm Base 42mm

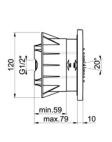
Chrome	£49
Special Finishes	£115

(HP)









#### 1966040

Concealed round body jet Fully directional Needs 79mm depth in wall Face plate diameter 130mm

£109

(HP)

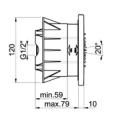


Concealed square body jet Fully directional Needs 79mm depth in wall Face plate 124mm x 124mm









#### 1966043

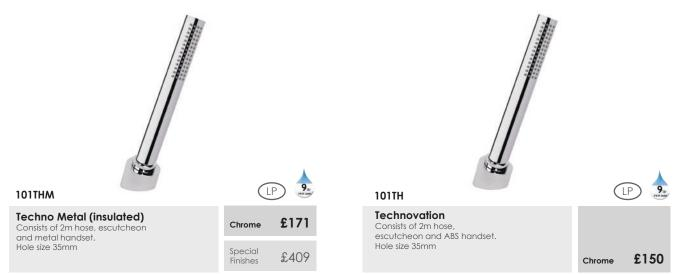
180

Concealed squoval body jet Fully directional Needs 79mm depth in wall Face plate 124mm x 124mm





## Deck shower sets





\*\* Please note deck shower sets are designed for bath rinsing & hair washing only



Deck shower sets

\*\* Important - always ensure water is shut off at control valve and not by the trigger spray



#### 34582MI

(MP)

Mini Round douche set Consists of 1.2m hose, concealed mixer valve with park bracket and ABS trigger spray. Plate size: 150mm x 75mm

Chrome	£259
Special Finishes	£615



#### 078

Optional metal trigger spray

£83 Chrome



#### 34582QD

Mini Square douche set Consists of 1.2m hose, concealed mixer valve with park bracket and ABS trigger spray. Plate size: 150mm x 75mm

Chrome	£275
Special Finishes	£625



#### 078

Optional metal trigger spray

£83 Chrome



#### 600223TH





Techno douche set Consists of 1.2m hose, combined wall outlet, park bracket & stop valve with metal

£206

#### 60T223TH



Thermostatic Techno douche set ncludes 1/2" concealed thermostatic blending valve

£319 Chrome



#### 34582TH





Techno progressive douche set Consists of 1.2m hose, combined wall outlet, park bracket & stop valve with ABS trigger spray

£499

#### 60T582TH



Thermostatic Techno douche set includes 1/2" concealed thermostatic blending valve

£612 Chrome





Low Pressure Aqua Filler

Depth 1000mm centre to centre Fits bath up to a max of 20mm thickness

with clic-clac waste

£215

£369

£369

Chrome



FLOW RATES:					
BAR	0.2	0.5	1	1.5	2
FLOW RATE I/m	15	32	45	50	57



## Bath wastes



001

800

**Bath pop-up waste** Depth 580mm centre to centre £52 Chrome Special Finishes



Domed bath pop-up waste Depth 580mm centre to centre

£65 Chrome Special Finishes £151



**Extended bath pop-up waste** Depth 1200mm centre to centre

Chrome	£70
Special Finishes	£157

£141



008D

Extended domed bath pop-up waste
Depth 1200mm centre to centre

£83 Chrome Special Finishes £167



009

007		
<b>Bath waste plug &amp; chain</b> Solid metal plug Plug stows away in overflow	Chrome	£33
Depth 580mm centre to centre	Special Finishes	£126



035

Extended bath clic-clac waste Depth 1000mm centre to centre Optional waste ferrule 55mm for extra thick baths is available on request	Chrome	£52
	Special Finishes	£149



# Bath wastes



n	E2	
u	32	

Slotted spin flow bath waste Overflow not included		
	Chrome	£55
053		
Unslotted spin flow bath waste		CEE







050
Slott
Overl
70mn

lotted clic-clac bath waste verflow not included	Chrome	£39
Omm tail with 'cut-off' line @ 50mm	Special Finishes	£105

#### 051

Unslotted clic-clac bath waste 70mm tail with 'cut-off' line @ 50mm	Chrome	£39
	Special Finishes	£105



EX03	5
------	---

Exposed bath clic-clac waste	Chrome	£255
Depth 580mm - 1000mm centre to centre	Special Finishes	£389



Exposed bath spin-flow waste
Depth 580mm - 1000mm centre to centre

Chrome	£255



#### EX035CH

EXCOSCII			
Exposed bath waste plug 8	chain	Chrome	£162
Depth 580mm - 1000mm centre to	centre	Special Finishes	£325



054		
<b>Exposed bath trap</b> Shallow bath waste	Chrome	£60
	Special Finishes	£89



#### 058

Exposed b	ath waste pipe
700mm long	250mm drop

Chrome	£79
Special	£192



059

Pair of bath pipe covers (under rim) Height max 660mm Fixing screws supplied by others Flexi connectors supplied by others

£284 Chrome Special Finishes £484



## Basin wastes

## Slotted basin wastes (for basins with overflow)



\*\* Includes a choice of two plugs, 1 standard and 1 domed. Also includes decorative chrome collar.



#### 024

Deluxe slotted clic-clac	
basin waste 80mm tail	
OOTHITI ICII	

Chrome	£49
Special Finishes	£95



#### 027

Standard slotted clic-clo basin waste 88mm tail	ac
---	----

Chrome	£29
Special Finishes	£78



019

Captive Swivel slotted
1 1/4" basin waste
88mm tail





#### 060

Slotted basin waste with removeable
<b>hair trap</b> 80mm tail

Chrome	£38
Special Finishes	£89



012

Slotted basin pop-up waste

Chrome	£63
Special Finishes	£158



011
Brass tap hole stoppe
for basin waste

Chrome	£29
Special Finishes	£50





## Basin wastes

## Unslotted basin wastes (for basins without overflow)



\*\* Includes a choice of two plugs, 1 standard and 1 domed. Also includes decorative chrome collar.



#### 025

Deluxe unslotted clic-clac
basin waste
80mm tail

Chrome	£49
Special Finishes	£95



#### 028

Standard unslotted clic-clac
basin waste
88mm tail

Chrome	£29
Special Finishes	£78



061

Unslotted basin waste
with removeable
hair trap
80mm tail

Chrome	£38
Special Finishes	£89



015

Captive Swivel unslotted
1 1/4" basin waste
88mm tail

£46 Chrome



016

194

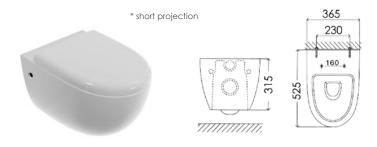
Unslotted 'tree flow'
1 1/4" basin waste
75mm tail
Includes decorative chrome colle

Chrome	£46
Special Finishes	£99

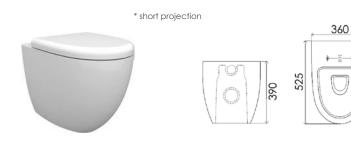
## Universal



## A 1



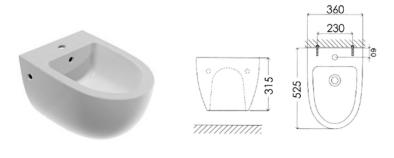
# Suspended WC pan Support frame supplied by others 4180410010 Soft close WC seat Price £295 100200 Suspended pan & seat complete Support frame supplied by others Price £420



Price	£295
Price	£125
Price	£420
	Price

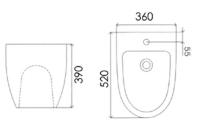


1180230040R		
Close coupled pan	Price	£385
118110040C		
Cistern c/w dual flush fittings	Price	£255
4180410010		
Soft close WC seat	Price	£125
100201		
Close coupled pan & seat complete	Price	£765



1184110040		
Suspended bidet		
1 tap hole Support frame supplied by others	Price	£309





1184100040		
Back to wall bidet 1 tap hole	Price	£309





## Block





\*\* When using Geberit frame with this pan a connection kit 152.438.46.1 is required.

# 380 230

#### 1170320040

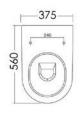
Suspended WC pan Support frame supplied by others	Price	£295
4170410010		
Soft close WC seat	Price	£125

#### 100115

Suspended pan 8	seat complete	e	0.400
Support frame supplie	d by others	Price	£420



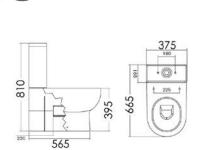




#### 1170110040R

Back to wall pan	Price	£295
4170410010		
Soft close WC seat	Price	£125
100114		
Back to wall pan & seat	Price	£420





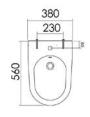
#### 1170230040R

complete

11702000 TOK		
Close coupled pan	Price	£385
1171110040VD		
Cistern c/w dual flush fittings	Price	£255
4170410010		
Soft close WC seat	Price	£125
100113		
Close coupled pan & seat complete	Price	£765





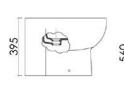




1174110040

Suspended bidet		
1 tap hole		
Support frame supplied by others	Price	£309







#### 1174100040R

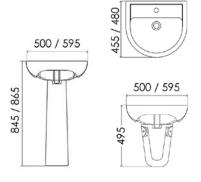
Back to wall bidet		
1 tap hole	Price	£309





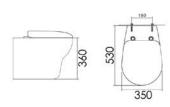
# Optima





1163500040		
Washbasin 500mm 1 tap hole	Price	£123
1163100040		
Washbasin 595mm 1 tap hole	Price	£129
1152000040		
Pedestal	Price	£64
1162100040		
Semi-Pedestal	Price	£67



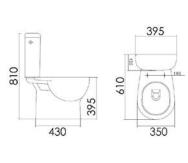


Suspended WC pan Support frame supplied by others	Price	£157
4160410010		
Soft close WC seat	Price	£112
100119		
Suspended pan & seat comp Support frame supplied by others	lete Price	£269

1160320040

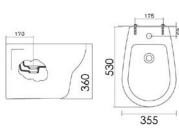
complete





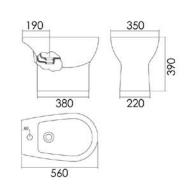
1160220040		
Close coupled pan	Price	£128
1161130040VD		
Cistern c/w dual flush fittings	Price	£165
4160410010		
Soft close WC seat	Price	£112
100118		
Close coupled pan & seat complete	Price	£405





1164110040		
Suspended bidet		
1 tap hole Support frame supplied by others	Price	£160





1164100040		
<b>Bidet</b> 1 tap hole	Price	£160





## Basins



#### A1 left hand basin 800mm

1753990040 (no tap hole) 1753900040 (1 tap hole) 1753920040 (3 tap hole) Length 800mm Projection 425mm Basin Depth 150mm. Can be wall mounted

£365



#### A1 right hand basin 800mm

1753190040 (no tap hole) 1753100040 (1 tap hole) 1753120040 (3 tap hole) Length 800mm Projection 425mm Basin Depth 150mm. Can be wall mounted

£365



#### A1 basin 600mm

1183190040 (no tap hole) 1183100040 (1 tap hole) 1183120040 (3 tap hole) Length 600mm Projection 440mm Basin Depth 150mm. Can be wall mounted

£335



#### 1182100040

A1 Semi pedestal

£112



#### F3 round 400mm

1738340040 (countertop) Height 100mm Diameter 400mm	£165
1736340040 (under counter) Height 100mm Diameter 400mm	£180
Fixing kit for under counter basin 6732700010	£33



#### F1 rectangular 520mm

<b>1738140040 (countertop)</b> Height 100mm Width 520mm Depth 380mm	£165
1736140040 (under counter) Height 100mm Width 520mm Depth 380mm	£180
Fixing kit for under counter basin 6732700010	£33





# Basins



#### Block left hand basin 610mm

172390040 (1 tap hole) 1723990040 (no tap hole) With overflow Height 150mm Width 610mm Depth 475mm	£339
Optional towel bar 1245000-625	£112



#### Block right hand basin 610mm

1723100040 (1 tap hole) 1723190040 (no tap hole) With overflow Height 150mm Width 610mm Depth 475mm	£339
Optional towel bar 1245000-625	£112



#### F2 compact 420mm

1738420040 (3 tap hole) 1738400040 (1 tap hole) 1738490040 (no tap hole)	
No overflow Height 100mm Width 420mm Depth 420mm	£216



#### F2 full size 840mm

1738220040 (3 tap hole) 1738200040 (1 tap hole) 1738290040 (no tap hole) No overflow Height 100mm Width 840mm Depth 420mm	£36





## Basins



#### F5 Basin right hand bowl

**1738600040D** right hand bowl 1 tap hole Size 400x250x100mm

£160



#### F7 Cloakroom Basin

**1738700040** 1 tap hole Size 360x360x100mm

£160



#### F5 Basin left hand bowl

**1738600040E** left hand bowl 1 tap hole Size 400x250x100mm

£160



#### 1078900040

**'Son' vessel basin 420mm** No overflow Height 160mm Width 420mm Projection 360mm

£150



## Techno S2



#### Techno \$2 full size marble basin 900mm

3700042 (3 tap hole No overflow) 3700041 (1 tap hole No overflow) 3700035 (no tap hole No overflow) Weight 65kg Height 100mm Width 900mm Depth 450mm

£4371



#### Techno \$2 compact marble basin 560mm

3700040 (3 tap hole No overflow)
3700039 (1 tap hole No overflow)
3700034 (no tap hole No overflow)
Weight 45Kg
Height 100mm Width 560mm Depth 450mm

£3785



17007S2-629 Stainless Steel Basin not included Height 885mm Width 900mm

Stainless £1149



#### Compact support

17006\$2-629 Stainless Steel Basin not included Height 805mm Width 560mm

steel £731



Carved out of a single piece of marble sourced from the Iberian Peninsula using diamond cutting tools, finished and polished by hand, a process that takes 2-3 days, resulting in great examples of true craftsmanship. Available in:

White Extremoz marble Black Marquina marble Green Viana marble



## Techno S3



#### Techno \$3 full size marble basin 800mm

Right hand 3700014 (3 tap hole) 3700010 (1 tap hole) 3700008 (no tap hole)

Left hand: 3700015 (3 tap hole) 3700011 (1 tap hole) 3700009 (no tap hole)

Height 60mm Width 800mm Depth 400mm £2447

Optional wash basin cover \$3700026 £389



#### Techno \$3 compact marble basin 575mm

Optional wash basin cover	£389
3700016 (3 tap hole) 3700013 (1 tap hole) 3700012 (no tap hole) Height 60mm Width 575mm Depth 400mm	£2228



17003\$3-629 Stainless Steel Basin not included Height 845mm Width 744mm

Stainless £1312



17002S3-629 Stainless Steel Basin not included Height 845mm Width 519mm

tainless steel £916



Carved out of a single piece of marble sourced from the Iberian Peninsula using diamond cutting tools, finished and polished by hand, a process that takes 2-3 days, resulting in great examples of true craftsmanship. Available in:

White Extremoz marble Green Viana marble





Techno \$1 full size slate basin 900mm

**3700005 (3 tap hole** No overflow) 3700004 (1 tap hole No overflow) 3700003 (no tap hole No overflow)

£2766



#### Full size wooden support

#### 17003S1-C03

Cherry wood finish Basin not included Height 780mm Width 900mm

£572



#### Osaka furniture unit (compact)

#### 17000OS-C03

Cherry/Teak wood with front towel rail Basin not included Height 780mm Width 560mm Projection 450mm

£1468



#### Techno \$1 compact slate basin 550mm

**3700002 (3 tap hole** No overflow) **3700001 (1 tap hole** No overflow) 3700000 (no tap hole No overflow)

Weight 41Kg Height 120mm Length 550mm Projection 450mm

£2005



#### Compact wooden support

#### 17002S1-C03

Cherry wood finish Basin not included Height 780mm Width 560mm

£534



#### Kobe furniture unit (compact)

#### 17000KB-C03

Cherry/Teak wood with drawer and side towel

Basin not included

Height 780mm Width 560mm Projection 450mm

£1700

212



#### Kioto furniture unit (full size)

#### 17000KT-C03

Cherry/Teak wood Basin not included Height 780mm Length 1200mm Projection 450mm

£2035



#### Kobe furniture unit (full size)

#### 17001KB-C03

Cherry/Teak wood with drawer and side towel rails

Basin not included Height 780mm Width 900mm Projection 450mm

£1849



#### Osaka furniture unit (full size)

#### 17001OS-C03

Cherry/Teak wood with front towel rail Basin not included Height 780mm Width 900mm Projection 450mm

£1620



# Kitchen taps












(MP)

Chrome







#### **Special PVD finishes:**

Cifial have used the very latest PVD technology on the finish of some of their kitchen taps. PVD is a highly resistant finish and is perfect for the harsh kitchen environment.

Some contemporary models are available in X20 PVD Brushed Nickel, whilst some traditional models are available in 721 PVD Polished Nickel.



# Kitchen taps



#### 32609ED.U

#### **KT93**

Traditional mono with swivel spout and seperate pull-up spray Height 250mm Projection 228mm Base 60mm

Chrome	£735
Special Finish	£899



#### 32600ED.U

**KT94** 

Traditional mono with swivel spout Height 250mm Projection 228mm Base 60mm

Chrome	£440
Special Finish	£525

(MP)



#### 32603EDH625

KT95 Traditional wall mounted with 203mm tap hole centres and swivel spout Projection 229mm

Chrome	£590
Special Finishes	£695

MP

#### 32604EDH625

KT96 Traditional wall mounted with 150mm tap hole centres and swivel spout Projection 154mm

Chrome	£565
Special Finish	£670



#### 32608EDH625

Traditional 2 hole deck mounted with swivel Height 200mm Projection 228mm 203mm Tap hole centres

Chrome	£565
Special Finish 721	£670

(MP



#### 32607EDH625

Traditional 2 hole deck mounted with high arch swivel spout Height 354mm Projection 202mm 203mm Tap hole centres

Chrome	£565
Special Finish 721	£670



#### 32460TD

**KT99** 

Traditional side lever side with swivel spout Height 287mm Projection 215mm



(HP

216

(MP)



# TH400 accessories







	Code	Chrome	Special Finish
1. Robe hook	12201T4	£43	£124
2. Toilet roll holder	12910T4	£64	£153
3. Spare toilet roll holder	12914T4	£69	£160
4. Soap basket	12950T4	£183	£344
5. Towel shelf (550mm)	12422T4	£798	£1229
6. Shelf (500mm)	12600T4	£527	£731
7. Bath rack	12603T4	£309	£653
8. Towel bar (600mm)	12412T4	£122	£272
9. Toilet brush & roll holder	12969T4	£332	£730
10. Free standing toilet brush set	12961T4	£138	£345

218



# Straight accessories





2. Straight double towel rail

1. Straight triple towel rail





		Code	Chrome	Special Finish
1.	Straight triple towel rail (610mm)	12423BI	£321	£627
2.	Straight double towel rail (610mm)	12422BI	£242	£547
3.	Towel bar (450mm) Towel bar (600mm)	12411BI 12412BI	£47 £52	£176 £218
4.	Robe hook	12201BI	£20	£67
5.	Towel ring	12490BI	£59	£180
6.	Toilet roll holder	12910BI	£48	£158
7.	Spare toilet roll holder	12914BI	£32	£112
8.	Toilet brush set	1296101	£183	£375



# AR110 accessories

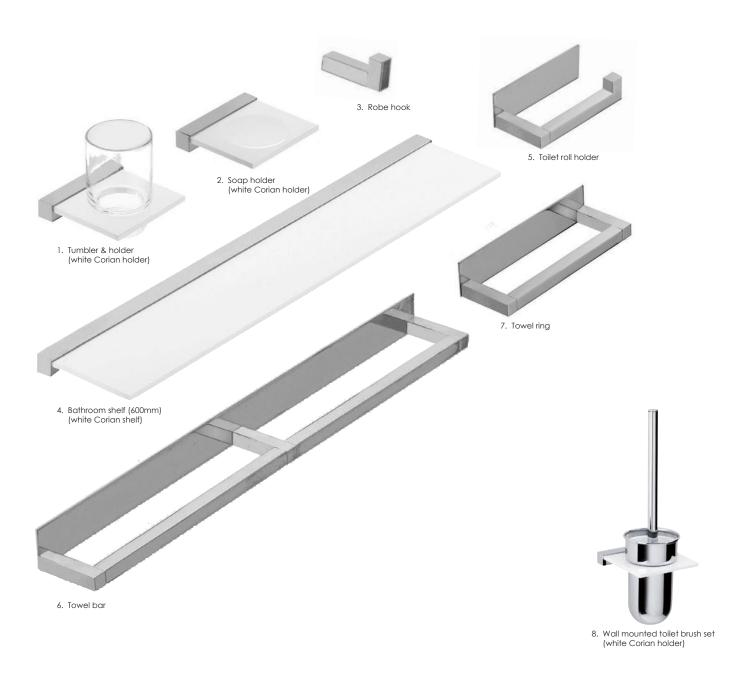




		Code	Chrome	Finish
1.	Metal tumbler & holder	12920TH	£111	£203
2.	Metal soap holder	12931TH	£104	£180
3.	Robe hook	12201TH	£39	£119
4.	2 post toilet roll holder	12911TH	£94	£199
5.	Metal shelf (600mm)	12600TH	£269	£447
6.	Toilet roll holder	12910TH	£49	£133
7.	Towel bar (450mm) Towel bar (600mm)	12411TH 12412TH	£88 £93	£223 £256
8.	Towel arm	12490TH	£47	£129
9.	Metal wall toilet brush set	12962TH	£165	£305



## AS160 accessories







AS160 accessories

# Hexa accessories





	Code	Chrome	Special Finish
1. Towel bar (450mm) Towel bar (600mm)	12411HX 12412HX	£77 £82	£209 £247
2. Toilet roll holder	12910HX	£50	£160
3. Towel ring	12490HX	£44	£170
4. Robe hook	12201HX	£33	£114
5. Soap dish	12931HX	£79	£189



# Edwardian accessories









3. Soap dish & holder









6. Towel bar

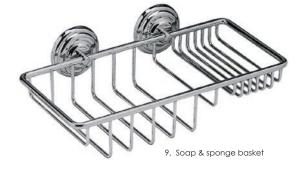
5. Glass shelf with toughened safety glass







8. Toilet roll holder & cover



10. Soap basket



		Code	Chrome	Special Finish
1.	Towel ring	12490OD	£44	£138
2.	Tumbler & holder	12920OD	£107	£186
3.	Soap dish & holder	12930OD	£169	£247
4.	Robe hook	12201OD	£31	£85
5.	Glass shelf (600mm)	12600OD	£87	£182
6.	Towel bar (450mm) Towel bar (600mm)	124110D 124120D	£79 £86	£195 £210
7.	Toilet roll holder	12910OD	£83	£219
8.	Toilet roll holder & cover	12912OD	£71	£162
9.	Soap & sponge basket	12950OD	£146	£300
10	. Soap basket	12935OD	£84	£200
11.	. Toilet brush set	1296101	£183	£375



11. Toilet brush set



Edwardian accessories

# Brookhaven accessories



	Code	Chrome	Special Finish
1. Towel bar (450mm) Towel bar (600mm)	12411MW 12412MW	£81 £86	£235 £256
2. Toilet roll holder	12910MW	£91	£275
3. Towel ring	12490MW	£46	£175
4. Robe hook	12201MW	£31	£105



Brookhaven accessories

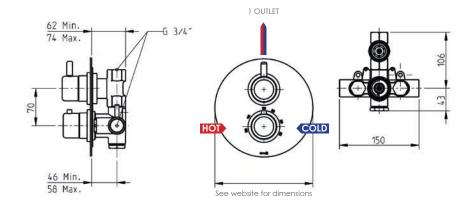
#### Thermostatic shower valve - 1 outlet

(LP

Top Control Bottom Control = on/off valve = thermostat with

temperature override

BAR	FLOW RATES	
0.2	11.3	
0.5	17.8	
1	25.5	
1.5	31.3	
2	37	
3	47	



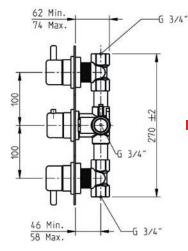
#### 3 control thermostatic shower valve - 2 outlets

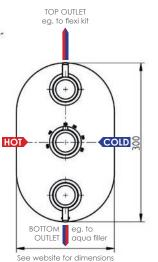
(IP)

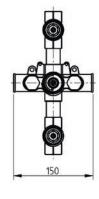
Top Control = on/off valve
Bottom Control = on/off valve
Middle Control = thermostat with

temperature override

BAR	FLOW RATES		
	top outlet	bottom outlet	
0.2	11.3	11.3	
0.5	17.8	17.8	
1	25.5	25.5	
1.5	31.3	31.3	
2	37	37	
3	47	47	







2 outlets

2 outlets

1 outlet

NB. When both top & bottom valves are operating at the same time this will affect the flow rate. Bottom outlet runs at slightly higher temperature than top valve.

#### 3 control landscape shower valve - 2 outlets

(LP)

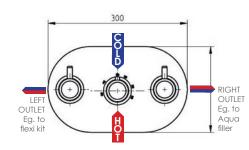
Left Control Right Control Middle Control = on/off valve = on/off valve = thermostat with

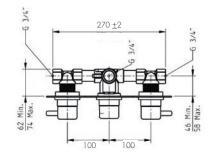
thermostat with temperature override

5		1
		F 52
	<b>6</b> 0	

See website for dimensions

BAR	FLOW RATES	
	left outlet	right outlet
0.2	11.3	11.3
0.5	17.8	17.8
1	25.5	25.5
1.5	31.3	31.3
2	37	37
3	47	47





NB. When both left & right valves are operating at the same time this will affect the flow rate. Right outlet runs at slightly higher temperature than left valve.

#### Thermostatic valve - 2 outlets

(HP)

2 outlets

= on/off and diverter combined Top Control

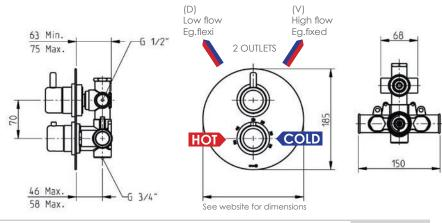
Lever upright = off

Lever anti clockwise = mixed water out of left outlet (low flow) D Lever clockwise = mixed water out of right outlet (high flow) V

NB: You cannot use both outlets at same time

Bottom Control = thermostat with temperature override

	FLOW RATES		
BAR	left outlet D	right outlet V	
1.5	10.7	18.2	
2	12.3	21	
3	15.5	25.7	



#### 3 control thermostatic valve - 3 outlets

(HP)

3 outlets

= on/off and diverter combined

Lever upright = off

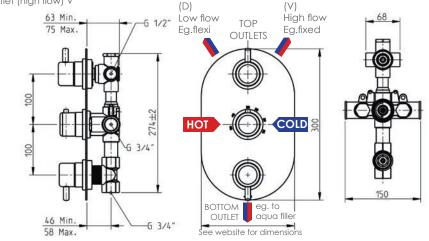
Lever anti clockwise = mixed water out of left outlet (low flow) D Lever clockwise = mixed water out of right outlet (high flow) V

NB: You cannot use both top outlets at same time

Middle Control = thermostat with temperature override

Bottom Control = on/off valve

		FLOW RATES		
BAR	Top low flow outlet D	Top high flow outlet V	Bottom outlet	
1.5	10.7	18.2	31.3	
2	12.3	21	37	
3	15.5	25.7	47	



#### 3 control landscape thermostatic valve - 3 outlets

(HP)

3 outlets

Left Control = on/off and diverter combined

Lever upright = off

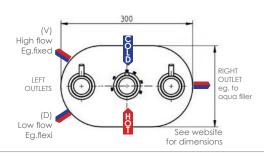
Lever anti clockwise = mixed water out of bottom outlet (low flow) D Lever clockwise = mixed water out of top outlet (high flow) V

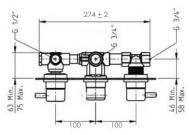
NB: You cannot use both top outlets at same time

Middle Control = thermostat with temperature override

= on/off valve Right Control

	FLOW RATES		
BAR	Left Left low flow outlet D outlet V		Right outlet
1.5	10.7	18.2	31.3
2	12.3	21	37
3	15.5	25.7	47





4 outlets

#### 3 control thermostatic valve - 4 outlets (HP)



= on/off and diverter combined

Lever upright = off

Lever anti clockwise = mixed water out of left outlet (low flow) D Lever clockwise = mixed water out of right outlet (high flow) V

NB: You cannot use both top outlets at same time

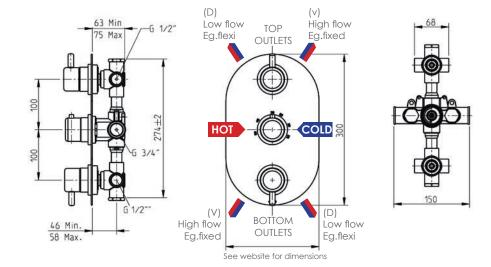
Middle Control = thermostat with temperature override

Bottom Control = on/off and diverter combined

Lever upright = off

Lever anti clockwise = mixed water out of right outlet (low flow) D Lever clockwise = mixed water out of right outlet (high flow) V

NB: You cannot use both bottom outlets at same time



	FLOW RATES		
BAR	low flow outlet D	high flow outlet V	
1.5	10.7	18.2	
2	12.3	21	
3	15.5	25.7	

4 outlets

#### 3 control landscape thermostatic valve - 4 outlets (HP)



Left Control = on/off and diverter combined

Lever upright = off

Lever anti clockwise = mixed water out of bottom outlet (low flow) D

Lever clockwise = mixed water out of top outlet (high flow) V

NB: You cannot use both left outlets at same time

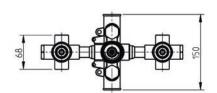
Middle Control = thermostat with temperature override

Right Control = on/off and diverter combined

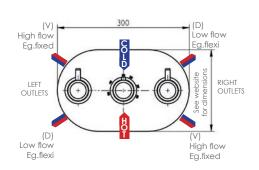
Lever upright = off

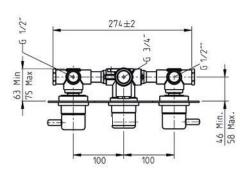
Lever anti clockwise = mixed water out of top outlet (low flow) D Lever clockwise = mixed water out of bottom outlet (high flow) V

NB: You cannot use both right outlets at same time



		FLOW RATES		
	BAR outlet D		high flow outlet V	
1.5		10.7	18.2	
2		12.3	21	
	3	15.5	25.7	





5 outlets

#### 3 control thermostatic valve - 5 outlets (HP)



= on/off and diverter combined Top Control

Lever upright = off

Lever anti clockwise = mixed water out of top outlet (medium flow) D Lever clockwise = mixed water out of right outlet (high flow) V Lever facing downwards = mixed water out of left outlet (low flow) D

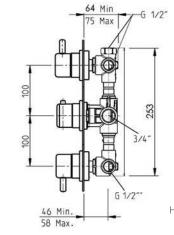
NB: You cannot use any top outlets at same time

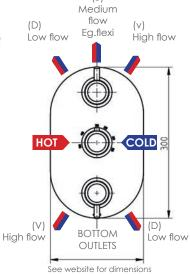
Middle Control = thermostat with temperature override

Bottom Control = on/off and diverter combined Lever facing downwards = off

Lever anti clockwise = mixed water out of right outlet (low flow) D Lever clockwise = mixed water out of right outlet (high flow) V

NB: You cannot use both bottom outlets at same time

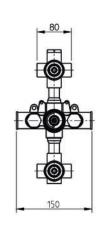




TOP

OUTLETS

(D)



		F	FLOW RATES	
BAR low flow outlet D		high flow outlet V	medium flow outlet D	
	1.5	10.7	18.2	16
	2	12.3	21	18.6
	3	15.5	25.7	22.9

5 outlets

#### 3 control landscape thermostatic valve - 5 outlets (HP)



Left Control = on/off and diverter combined

Lever upright = off

Lever anti clockwise = mixed water out of left outlet (medium flow) D Lever clockwise = mixed water out of top outlet (high flow) V Lever facing downwards = mixed water out of left outlet (low flow) D

NB: You cannot use any left outlets at same time

Middle Control = thermostat with temperature override

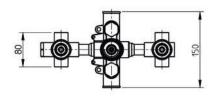
Right Control = on/off and diverter combined

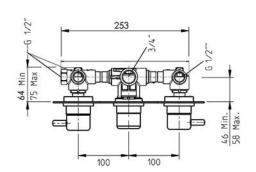
Lever upright = off

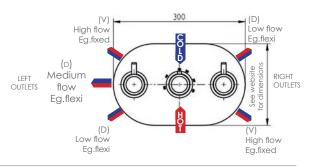
Lever anti clockwise = mixed water out of left outlet (low flow) D Lever clockwise = mixed water out of bottom outlet (high flow) V

NB: You cannot use both right outlets at same time

	FLOW RATES		
BAR	low flow outlet D	high flow outlet V	medium flow outlet D
1.5	10.7	18.2	16
2	12.3	21	18.6
3	15.5	25.7	22.9







#### Slim thermostatic shower valve - 1 outlet

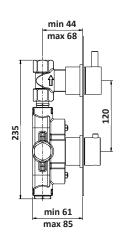
(MP)

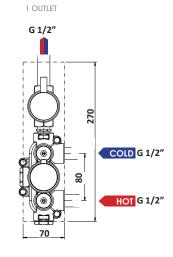
Top Control Bottom Control

= on/off valve = thermostat with

temperature override

BAR	FLOW RATES
0.5	11
1	16
1.5	19
2	23
3	28





1 outlet

2 outlets

#### Slim thermostatic shower valve - 2 outlets



Top Control = on/off and diverter combined

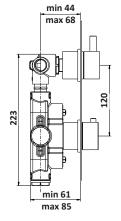
Lever upright = off

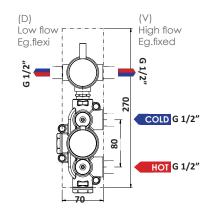
Lever anti clockwise = mixed water out of left outlet (low flow) D Lever clockwise = mixed water out of right outlet (high flow) V

NB: You cannot use both outlets at same time

Bottom Control = thermostat with temperature override

		FLOW RATES		
BAR		left outlet D	right outlet V	
1.5		14	14.8	
2		16.5	17	
	3	20	21.5	





#### 3 control Slim thermostatic shower valve - 2 outlets

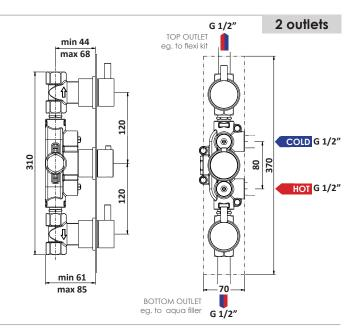


Top Control = on/off valve
Bottom Control = on/off valve
Middle Control = thermostat with
temperature override

BAR	FLOW RATES		
	top outlet	bottom outlet	
0.5	11	11	
1	16	16	
1.5	19	19	
2	23	23	
3	28	28	

NB. When both top & bottom valves are operating at the same time this will affect the flow rate.

Bottom outlet runs at slightly higher temperature than top valve.

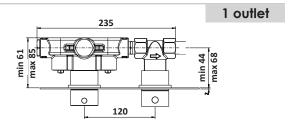


#### Slim landscape thermostatic shower valve - 1 outlet

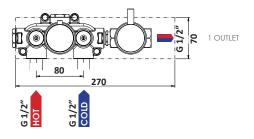
(MP

Right Control Left Control = on/off valve = thermostat with

temperature override



BAR	FLOW RATES	
0.5	11	
1	16	
1.5	19	
2	23	
3	28	



#### Slim landscape thermostatic shower valve - 2 outlets



Right Control = on/off and diverter combined

Lever upright = off

Lever anti clockwise = mixed water out of top outlet (low flow) D Lever clockwise = mixed water out of bottom outlet (high flow) V

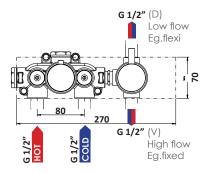
NB: You cannot use both outlets at same time

Left Control

= thermostat with temperature override

		FLOW RATES		
BAR		left outlet D	right outlet V	
	1.5	14	14.8	
	2	16.5	17	
3		20	21.5	

# 2 outlets



#### 2 outlets

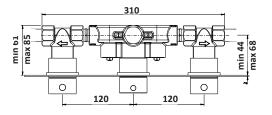
## 3 control Slim landscape thermostatic shower valve - 2 outlets (MP)

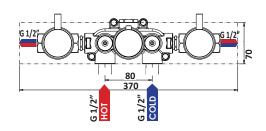
Left Control = on/off valve Right Control = on/off valve Middle Control = thermostat with temperature override

BAR	FLOW RATES		
	top outlet	bottom outlet	
0.5	11	11	
1	16	16	
1.5	19	19	
2	23	23	
3	28	28	

NB. When both left & right valves are operating at the same time this will affect the flow rate.

Right outlet runs at slightly higher temperature than left valve.





## Certifications

#### ISO 9001

Quality Management System Certification

The ISO 9001 registration assures the company's commitment to quality in its operations, customer service and product delivery

#### **Cifial Ceramics**

CIFIAL - Industria Ceramics S.A is registered under NP EN ISO 9001 standard

Cifial sanitaryware is produced according to legal specifications from the European Union directives.

#### **Cifial Taps**

CIFIAL - Torneiras S.A is registered under NP EN ISO 9001 standard

## Guarantee


Oddianicc	
Finishes:	Polished Chrome - A ten year guarantee is extended on all bathroom and kitchen products with Cifial UK's chrome plate finish when installed in a residential application  Special finishes (including Matt Black) - A one year guarantee is extended on all bathroom products with Cifial UK's special finishes when installed in a residential application. All special finishes are non returnable,  General Cleaning - We recommend that Cifial products are cleaned using a soft damp cloth, we strongly advise against using any cleaning products, either powders or liquids, as they may contain harmful chemicals which could damage the product.
Taps & Shower Fittings:	A ten year guarantee is extended on all components to be free from failure due to defects in material and workmanship when installed in a residential application (excludes wear and tear parts - see below)  The removal of flow restrictors in shower heads voids the guarantee.
Wear and tear parts:	A one year guarantee is extended on all wear and tear parts including sealants, waste clickers, membranes, all cartridges, diverters, flexible hoses and electronic components.
Shower maintenance:	The shower valve thermostatic cartridge especially in hard water areas should be removed and cleaned regularly, and the thermostatic control handle moved between maximum and minimum limits in accordance with our installation instructions to prevent the build up of limescale incrustation which could block up the thermostatic cartridge. See website for Care & Maintenance Guide: http://www.cifial.co.uk/showers/care.PDF  Shower heads nozzles need to be regularly 'rubbed' to prevent the build up of limescale.
Ceramics guarantee:	A one year guarantee is extended on all ceramic sanitaryware.
Exclusions:	The following are not covered by our warranty: - damage incurred by daily use, product misuse or inadequate installation - damage to the surface caused by improper cleaning or spills of chemical products - damaged products due to the poor quality of water (i.e. hard water, or water with impurities, or chemical substances) - damage caused by frost
Dimensions:	For all technical details please visit our website www.cifial.co.uk

## Technological Finishes



Cifial are masters in technological finishes and can produce finishes that are more resistant to scratches and keep their brightness for much longer by a process called PVD.

PVD stands for Physical Vapour Deposition - it is the highest quality in decorative coatings and is obtained by a physical vapour deposition of Zirconium, Titanium or other material. This finish increases the hardness and abrasion resistance. The hardness achieved is higher than 2500 Vickers and compared to the traditional electrolytic finishes, PVD increases to more than double the resistance time in the corrosion tests (Corrodkote, Aceptic Salt Spray and Cass Test). The excellent characteristics of this finish result in same colour and brightness for life, high resistance to oxidation by atmospheric agents, higher hardness that result on an excellent wear resistance.



We offer PVD for hotel projects and large developments. Our finishes spectrum include:

1	0
Y	EAR arantee

	Polished	Brushed	Satin
Nickel	✓	✓	✓
Rose Gold	✓	✓	✓
Anthracite	✓	✓	✓
Copper	✓	✓	✓
Gold	<b>√</b>	<b>√</b>	<b>√</b>

and many more.

The PVD finishes are not associated to any particular product line. Availability, prices and delivery must be confirmed.

### **Finishes**

Cifial offer the highest quality electrolytic plating which are hand finished. With appropriate care and maintenance, CIFIAL products keep their original appearance for many years. In order to maintain their original surface finish you just need to follow some simple recommendations:

- Always dry with soft cloth after use.
- Rinse regularly with water and dry with a soft cloth
- Never use abrasive cleaning products containing hydrochloric acid, bleach or other inappropriate chemicals, including abrasive scouring pads.
- Extra care should be taken if you live in a hard water area. Should limescale build-up appear please clean with vinegar and rinse thoroughly with water. Dry with a soft cloth.
- Extra care should also be taken when using personal toiletries such as toothpaste, shower gels, soaps, etc as these can leave residue that may cause blemishes. Always make sure surfaces are rinsed thoroughly with water and dry with a soft cloth.
- For satin metal surfaces apply a little vaseline or wax to help maintain the brightness.

#### Stock finish - chrome





Special finishes week delivery and are non returnable









S721 satin nickel








Matt Black Available from stock in the Black range only





matt black

#### Special finishes - concealed shower heads only

4-6 week delivery and are non returnable \*\* selected items only















**CIFIAL UK LTD** 

7 Faraday Court Park Farm Industrial Estate Wellingborough Northants NN8 6XY UK

Tel: +44 1 933 402 008 Fax: +44 1 933 402 063 sales@cifial.co.uk www.cifial.co.uk CIFIAL, S.A.
Apartado 413
4524-907 Riomeao
PORTUGAL
40°57' 29.20" N
8°35' 11.40" W
Tel: +351 256 780 100
Fax: +351 256 783 395
cifial@cifial.pt
www.cifial.pt